DYNAMIC-BASED SIMULATION FOR HUMANOID ROBOT WALKING USING WALKING SUPPORT SYSTEM

Aiman Musa M. Omer, Yu Ogura, Hideki Kondo

Graduate School of Science and Engineering, Waseda University, Tokyo, Japan

Hun-ok Lim

Department of Mechanical Engineering, Kanagawa University, Yokohama, Japan

Atsuo Takanishi

Department of Mechanical Engineering/ Humanoid Robotics Institute, Waseda University, Tokyo, Japan

Keywords: Dynamic Simulation, Humanoid Robot, Biped robot, Walking Assist Machine.

Abstract: A new humanoid bipedal robot WABIAN-2R was developed to simulate human motion. WABAIN-2R is able to perform similar human-like walking motion. Moreover, the robot is able to perform walking motions with a passive walk-assist machine. However, walking with an active walk-assist machine is expected to be unstable. Conducting this experiment is highly risky and costly. Therefore, we had developed a dynamic simulator in order to test walking robot with walk-assist machine before conducting it in real simulation.

1 INTRODUCTION

With the rapid aging of society in recent times, the number of people with limb disabilities is increasing. According to the research by the Health, Labour and Welfare Ministry, Japan, there are around 1,749,000 people with limb disabilities; this accounts for more than half of the total number of disabled people (3,245,000 handicapped people) (Health). The majority of these people suffer from lower-limb disabilities. Therefore, the demands for establishing a human walking model that can be adapted to clinical medical treatment are increasing. Moreover, this model is required for facilitating the development of rehabilitation and medical welfare instruments such as walking machines for assistance or training (Figure 1(a)). However, experiments that are carried out to estimate the effectiveness of such machines by the elderly or handicapped could result in serious bodily injury.

Many research groups have been studying biped humanoid robots in order to realize the robots that can coexist with humans and perform a variety of tasks. For examples, a research group of HONDA has developed the humanoid robots—P2, P3, and ASIMO (Sakagami et. al, 2002).



(a) by human (b) by robot Figure 1: Walk-assist machine.

The Japanese National Institute of Advanced Industrial Science and Technology (AIST) and Kawada Industries, Inc. have developed HRP-2P. The University of Tokyo developed H6 and H7, and the Technical University of Munich developed Johnnie. Waseda University developed the WABIAN series that realized various walking motions by using moment compensation. Korea Advanced Institute of Science and Technology (KAIST) also developed a 41-DOF humanoid robot—KHR-2 (Omer et. al, 2005).

The above mentioned human-size biped robots achieved dynamic walking. If these humanoid robots can use rehabilitation or welfare instruments as shown in Figure 1(b), they will be able to help in testing such instruments quantitatively. The main advantages of the human simulator can be considered to be as follows: (1) The measurement of the angle and the torque required at each joint can be measured easily and quantitatively as compared to the corresponding values in the case of a human measurement. (2) Experiments using such robots can help identify leg defects of a human from an engineering point of view. (3) A robot can replace humans as experimental subjects in various dangerous situations: experiments involving the possibility of falling, tests with incomplete prototype instruments, simulations of paralytic walks with temporarily locked joints.

Such experiments require a humanoid robot that enables it to closely replicate a human. However, humans have more redundant DOFs than conventional biped humanoid robots; this feature enables them to achieve various motions. Therefore, a DOF configuration that is necessary to reproduce such motions is one of the very important issues in the development of a humanoid robot (Ogura et. al, 2006).

The Waseda Bipedal Humanoid Robot WABIAN-2R has been developed to simulate human motion. WABIAN-2R performed human-like walking motions (Figure 2). Moreover, WABIAN-2R achieved to perform walking motion using walkassist machine. However, the walk-assist machine was freely rolling without activating its wheels motors. In this case, the robot faced the minimum resistance or disturbance case by the walk-assist machine. On the other hand, activating the walkassist machine may create a large disturbance for robot due to separate control for each of them. Conducting this experiment may be highly risky.

As we develop humanoid robot to coexist in the human environment, we need to conduct many experiments such as robot walking on uneven surface, climbing the stairs, and robot interact with other machine and instruments. Doing any new type of experiment using WABIAN-2 might be risky.



Figure 2: WABIAN-2R.

Therefore, we need find a safer method for initial experimental testing. Using a dynamic simulation is useful method due to some reasons such as: (1) It is safer in terms of cost and risk. (2) It is easy to monitor and view motion outputs. (3) It can show the variation cased by any external disturbances. In this paper, a dynamic simulator is described, which is able to easily simulate any new type of walking. Using the dynamic simulator, we can monitor the motion performance and output all needed data that is useful for further development. This paper is aimed to simulate the walking motions of WABIAN-2 using walk-assist machine.

2 DYNAMIC SIMULATION

Dynamic simulation could be used to simulate the dynamic motion of a mechanical structured model. It can analyze the effects of the surrounding environment on the mechanisms and objects. In robotics researches, simulation software are used for robotic simulation. There are many software used for robotics simulation in different applications. Most of those software are for industrial robot applications. However, there are some software used for mobile robot simulation. For examples, RoboWorks, SD/FAST, OpenHRP, and Yobotics are used for mobile and legged robot simulation. Webots is high and advanced simulation software used in Robotics simulation. It is use for prototyping and simulation of mobile robots. It has many advanced functions and techniques. Webots is very easy to use and implement. Therefore, we choose it as simulation software (Webots).

2.1 Modeling

In order to develop a dynamic simulation, we need to go through several steps. First is modeling where we set up the simulation environment and initial parameters. We set up a full structure of WABIAN-2, based on the specifications (size, shape, mass distribution, friction, .etc) of components of WABIAN-2 (Figure 3).




Figure 3: Modeled WABIAN-2R in the simulation world.

2.2 Controlling

Second is controlling, which identifies simulation objects and controls the simulation procedures. The controller is some how similar to the WABIAN-2R control. It gets the input data from the CSV pattern file, and sets the position angle of each joint through inverse kinematics techniques. Moreover, the controller sets the simulate time step and the measurement of data.

2.3 Running

Lastly is the running of the simulation and checking the dynamic motion. We can view the simulation from different view sides which gives us a clear idea about the simulation performance. Moreover, most of the needed data could be measured through several functions.

3 WALKING WITH WALKING ASSIST MACHINE

WABIAN-2 performed some walking experiments using walking assist machine. The performance was conducted by leaning its arms on the walking assist machine holder. The walking assist machine moves passively without generating its own motion. The robot was able to walk and push the walking assist machine forward. The experiments were conducted with different walking styles and different heights of arm rest.

The walking performance of WABIAN-2 using an active walking assist machine, expected to be unstable. The walk-assist machine has its own control system, not connected to WABIAN-2 control system. The walking assist machine moves with constant velocity in a forward direction, while the robot moves by setting its position. The robot arms may displace from its position on the arm rest of the machine which will case external forces on WABIAN-2. In order to stabilize the walking, the external force has to be minimized.



Figure 4: WABIAN-2 with Walking Assist Machine.

3.1 Force Sensor

The real walking assist machine is developed to sense the force applied by the load on the arm rest. A force sensor is attached on the top of the arm rest consisting of four displacement sensors. The displacement sensor is simply a spring mechanism. It senses forward and vertical forces and turns toque by determining relative displacements between the upper frame and the lower one (Figure 5). We can develop the system that can adjust the velocity of the walking assist machine in order to minimize the displacement.

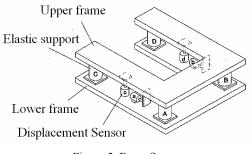


Figure 5: Force Sensor.

3.2 Velocity Control

There were some developments made on the walking assist machine control system to adjust its speed according to the force applied on the arm rest (Egawa et. al, 1999). The arm rest is designed to measure the force and torques applied by the user of the machine (Figure 6). The controller uses those measure data as an input data to set the velocity of each motor of the machine (Figure 7). The force f_y and the turning moment *m* which applied by the arm of the user is calculated in the sensor by the following equations:

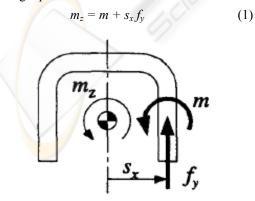


Figure 6: Force and Moment Applied to Arm rest.

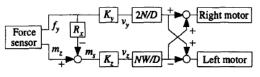


Figure 7: Block Diagram for Control System.

where m_z is the moment measured by the sensor, s_x the distance shifted from the arm position to the sensor position. The values for m_z and f_y are the input data for the controller that set the velocity of each wheel motor (Egawa et. al, 1999).

In this study, we have introduced a new control system model that controls the velocity of the walking assist machine. The system adjusts the velocity according to the force measured by the force sensor. The new adjusted velocity is based on current velocity and the displacement with WABIAN-2.

Developing the equations of the modeled system, we can have the following equation:

$$F_{y} = ma \tag{2}$$

where *m* is the total mass of the walking assist machine, *a* is the acceleration, and F_y is the force measured by the spring. The force is the result of displacement of the spring mechanism, which can be expressed as

$$F_v = C \mathbf{x} \tag{3}$$

where C is the spring constant and x is the amount of displacement. Substitute equation (3) in (2), we will have

$$a = (C/m) \mathbf{x} \tag{4}$$

the acceleration is the derivative of velocity. Approximately, it is equal to the difference in velocity over step, which could be express as

$$a(t) = (v (t + \Delta t) - v (t)) / \Delta t \qquad (5)$$

since we are dealing with discrete time, we can rearrange equation (5) to

$$a(k) = (v(k+1) - v(k)) / T$$
 (6)

where v(k) is the current velocity, v(k+1) is the next velocity, and T is the step time. Substitute equation (4) in (6), we will have

$$v(k+1) = (CT/m)x(k) + v(k)$$
 (7)

where x(k) refer to the displacement measured by the spring of the sensor. This equation represents the velocity control process in the system.

4 SIMULATION RESULT

We test several types of motions performed by WABIAN-2. The simulator simulates the walking performance of conventional walking and stretch walking (Figure 8). Moreover, it simulates some other motions as the input pattern. The dynamic simulation has given us a simulation motion just like the real simulation. We monitor the simulation from different viewpoints. Moreover, we could measure some output data.




Figure 8: Simulation of different type of walking.

We conducted some simulation experiments of walking using the walking assist machine. The robot is able to walk stably with a passive walking assist machine just like the real experiment (Figure 9). But it was not possible to achieve the same result when we conducted the experiment using an active walking assist. As expected, the robot was affected by the external force produced by its contact with the walking assist machine. The robot became unstable during its walking, and in some experiments it fell down (Figure 10).



Figure 9: Simulation of walking with walk-assist machine.




Figure 10: Simulation of walking with active walking machine.

By adding the force sensor to the simulated walking assist machine, we were able to measure the amount of external force acting on the robot. Using these measurements with the velocity control we had developed, the robot could walk with the active walking assist machine. The amount of holding torque we set to the walking assist machine wheels could increase from 0.5 N.m to 0.75 N.m by using this new velocity control in the control system of the dynamic simulator we had developed (Figure 11).

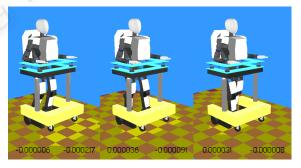


Figure 11: Simulation of walking with the walking machine using velocity control.

5 CONCLUSIONS AND FUTURE WORK

This paper describes the simulation of walking by WABIAN-2R with the walking assist machine. The dynamic simulation is very important to check the motion of any new pattern generated. Using the dynamic simulation we can see the effect of the walking assist on WABIAN-2R. As expected, the walking was unstable due to the effect of external forces created from the arm rest. By using the velocity control in the control system of the simulation, the robot is able to walk stably with the walking assist machine.

In the near future, it is important to develop WABIAN-2R system to be stabilized during walking. The stabilization control will be based on Zero Moment Point. Moreover, it is necessary to develop the robot to interact with other objects and equipments. This will make the robot can interact with its surrounding environment.

REFERENCES

- Health, Labour and Welfare Ministry of Japan. http:// www.mhlw.go.jp/english/wp/wphw/vol1/p2c4s2.h-tml. The current situation of people with disabilities.
- Y. Sakagami, R. Watanabe, C. Aoyama, S. Matsunaga, N. Higaki, and K.Fujimura, "The intelligent ASIMO: System overview and integration," Proc. IEEE/RSJ Int. Conference on Intelligent Robots and Systems, pp.2478-2483, 2002.
- Aiman Musa M. Omer, Yu Ogura, Hideki Kondo, Akitoshi Morishima, Giuseppe Carbone, Marco Ceccarelli, Hun-ok Lim, and Atsuo Takanishi. Development of a Humanoid Robot Having 2-DOF Waist and 2-DOF Trunk. Humanoid2005 Conference, Tsukuba- December 2005.
- Yu Ogura, Hiroyuki Aikawa, Kazushi Shimomura, Hideki Kondo, Akitoshi Morishima, Hun-ok Lim, and Atsuo Takanishi. *Development of a New Humanoid Robot WABIAN-2*. Proceedings of the 2006 IEEE International Conference on Robotics and Automation Orlando, Florida May 2006.
- Webots. http://www.cyberbotics.com. Commercial Mobile Robot Simulation Software.
- S. Mojon. Realization of a Physic Simulation for a Biped Robot. Semester Project at BIRG laboratory Swiss Federal Institute of Technology, Summer 2003.
- S. Egawa, Y. Nemoto, M. G. Fujie, A. Koseki, S. Hattori, T. Ishii S. Egawa, Y. Nemoto, M. G. Fujie. Power-Assisted Walking Support System with Imbalance Compensation Control for Hemiplegics. Proceedings of the Rrst Joint BMES/EMBS Conference Serving Humanity, Advancing Technology o& 1&16, 99, Athn\$, GA, USA.
- Saku Egawa, Ikuo Takeuchi, Atsushi Koseki, Takeshi ISHI. Force-sensing Device for Power-assisted Walking Support System. System Integration Conference, December 2002.
- P. E. Klopsteg and P. D. Wilson et al., *Human Limbs and Their Substitutes*, New York Hafner, 1963.
- F. Kanehiro, K. Fujiwara, S. Kajita, K. Yokoi, K. Kaneko, H. Hirukawa, Y. Nakamura, K. Yamane. Open Architecture Humanoid Robotics Platform. ICRA '02.

IEEE International Conference on, Volume: 1, 11-15 May 2002 Robotics and Automation, 2002. Proceedings.

Philippe Sardain and Guy Bessonnet. Force Acting on a Biped Robot Center of Pressure-Zero Moment Point. IEEE Transactions on Systrems, Man, and Cybernetics-Part A: Systems and Humans, Vol. 34, NO. 5, September 2004.