SELF-ADAPTIVE MULTI-AGENT SYSTEM FOR SELF-REGULATING REAL-TIME PROCESS

Preliminary Study in Bioprocess Control

Sylvain Videau, Carole Bernon and Pierre Glize

Institut de Recherche Informatique de Toulouse, Toulouse III University 118 Route de Narbonne, 31062 Toulouse, cedex 9, France

Keywords: Adaptive control, Multi-agent systems, Cooperation, Bioprocess.

Abstract:

Bioprocesses are especially difficult to model due to their complexity and the lack of knowledge available to fully describe a microorganism and its behavior. Furthermore, controlling such complex systems means to deal with their non-linearity and their time-varying aspects.

In order to overcome these difficulties, we propose a generic approach for the control of a bioprocess. This approach relies on the use of an Adaptive Multi-Agent System (AMAS), acting as the controller of the bioprocess. This gives it genericity and adaptability, allowing its application to a wide range of problems and a fast answer to dynamic modifications of the real system. The global control problem will be turned into a sum of local problems. Interactions between local agents, which solve their own inverse problem and act in a cooperative way, will enable the emergence of an adequate global function for solving the global problem while fulfilling the user's request.

An instantiation of this approach is then applied to an equation solving problem, and the related results are presented and discussed.

1 INTRODUCTION

Regulating a dynamic system is a complex task, especially when we consider a real-world application implying real-time constraints and limitations on computational power. Biology offers some of the best examples of such systems when bioprocesses have to be regulated.

Controlling a bioprocess is keeping a quasioptimal environment in order to allow the growth of the expected microorganisms, while limiting and suppressing any product with toxic characteristics. However, this task is difficult, and this difficulty arises from, on the one hand, the bioprocess complexity, and, on the other hand, the amount of elements and interactions between them that are to be taken into account. Furthermore, controlling such a system implies dealing with uncertainty coming from lags in measures and delays in reactions.

Another point that has to be considered is the lack of *online* (which means obtained directly from the bioprocess) measures available. This limits the visible indicators of the consequences of the action of the control, and leads the observer to rely on inferred data in order to describe the biological state of the system.

In this paper, we present a generic approach for controlling bioprocesses that uses an Adaptive Multi-Agent System (AMAS). Section 2 presents an overview of the existing methods of control before positioning our approach in section 3. This section also expounds what are AMAS and details the features of the agents composing the proposed one. Section 4 instantiates this system to an equation solving problem and gives some experimental results. Finally, the conclusions and perspectives that this work offers are discussed.

2 BIOPROCESS CONTROL: A BRIEF OVERVIEW

Mathematically speaking, control theory is the subject of an extensive literature. Basically, two kinds of control systems may be considered: the first one is an open loop, meaning that there is no direct connection between the outputs of the controlled system and its inputs. The control being carried out without any feedback, it only depends on the model within the controller itself. The second kind of control is a closed loop, which is focused on the feedback, allowing the control system to make actions on the inputs by knowing the system's outputs. In those two cases, the function determining the control to apply is named the control law. The control system presented here is designed as a closed loop.

2.1 PID Control

Currently, the most widespread approach to control bioprocesses is the Proportional-Integral-Derivative (PID) controller. Controlling with such a tool means that three different functions will be applied to the received feedback, in order to select the adequate control. These functions are i) the proportional, which computes the current error multiplied by a "proportional constant", ii) the integral, which takes into account the duration and magnitude of the error, by summing their integral and multiplying by an "integral constant" and finally iii) the derivative, which estimates the rate of change of this error, allows to observe its variation, and multiplies it by a "derivative constant". These three functions are then summed.

However, several points need to be treated to make this approach adaptive enough to follow the bioprocess dynamics; the different constants appearing in the formulas have still to be defined and a way to allow them to be adjusted during the bioprocess has to be found. Such a modification may be done by using methods like Ziegler-Nichols (Ziegler and Nichols, 1942) or Cohen-Coon (Cohen and Coon, 1953).

This PID approach is quite generic, and can be applied to a wide range of control systems. However, its performances in non-linear systems are inconsistent. This drawback led to the hybridization of this method by adding mechanisms relying on fuzzy logic (Visioli, 2001), or artificial neural networks (Scott et al., 1992).

2.2 Adaptive Control

The differences existing in the results coming from distinct runs of the same bioprocess led us to study the field of adaptive control; these differences are for example a noise addition or a delay in the chemical reactions that modify the system dynamics. This problem can be overcome by applying methods that dynamically modify the control law of the controller.

There are mainly three different categories of adaptive controller, the Model Identification Adaptive

Control (MIAC), the Model Reference Adaptive Control (MRAC), and the Dual Control.

MIAC systems (Astrom and Wittenmark, 1994) use model identification mechanisms in order to enable the controller to create a model of the system it controls. This model can be created from scratch thanks to the observed data, or by using an already known basis. The identification mechanism updates the model using values coming from inputs and outputs of the controlled system.

MRAC systems, suggested by (H.P. Whitaker and Kezer, 1958), employ a closed loop approach modifying the parameters of the controller thanks to one or several reference models. This time, the system does not create a model of the bioprocess, but it uses an existing model to update the control law by observing the difference between the predicted output and the measured ones. This adjustment is generally applied by the use of the *MIT rule* (Kaufman et al., 1994), which is a kind of gradient descent minimizing a performance criterion computed from the error measured.

The last system is called Dual Controller (Feldbaum, 1961) and is especially useful for controlling an unknown system. In fact, such a control system uses two kinds of actions, the first one is a normal control, which aims at leading the system toward a certain value, while the other one is a probing action, which allows the controller to obtain more information on the controlled system by observing its reaction. The difference here is that the probing action is physically applied on the system, and not only predicted by the use of a model.

2.3 Intelligent Control

The last kind of controller is a subtype of the adaptive control, called intelligent control. It focuses on the use of methods coming from artificial intelligence to overcome problems linked to non-linearity and dynamic systems.

In the case of bioprocess control, the most used intelligent controller is the artificial neural network (ANN). Initially applied to bioprocesses to infer some non-measurable variables, it was then used to control such processes, or to improve already existing control methods by providing adaptation. Furthermore, ANN appear in pattern recognition control such as (Megan and Cooper, 1992).

Unfortunately, the black box aspect of ANN is a limit to their use in the bioprocess control. And even if some works exist to reduce this aspect (Silva et al., 2000), it is to the detriment of their adaptability.

Among the Artificial Intelligence techniques used

in intelligent control, we can also find expert systems (Dunal et al., 2002) using knowledge databases to select the control needed, and fuzzy logic (Visioli, 2001).

Bayesian controllers can be considered like intelligent controllers too, especially with the use of Kalman filters. This mathematical approach uses two distinct steps to estimate the state of the system. First, a prediction step enables to estimate the current state of the system using the estimation made in the previous state. Then, an update step improves this prediction with the help of observations made on the system.

2.4 Limitations

However, these approaches generally lack of reusability: the work required to apply them on a specific bioprocess is useless for applying them on another one. Indeed, the variables of mathematical models are specifically chosen to fit with a specific bioprocess, for example in the case of PID; and the learning set needed to train adaptive methods such as ANN are quite difficult to obtain on top of being meaningful only in a restricted range of variations of the bioprocess. This over-specification limits the predictive power of the controller when the bioprocess diverges from the expected scheme, and so, such a controller is unable to bring back the bioprocess into a desired state. Generally, black box models are poor at extrapolating and weak in accomodating lags (Alford, 2006). The approach presented in this work, and its perspectives, aim at reducing the impact of such drawbacks, by offering a generic and adaptive control using a Multi-Agent System (MAS).

3 CONTROL MULTI-AGENT SYSTEM (CMAS)

Using a MAS to control and manage a process is an approach already experimented, for example in (Taylor and Sayda, 2008). However, the complexity brought by a bioprocess implies the use of an adaptive architecture to organize the CMAS. As a result, the principles governing the MAS proposed for controlling a system in real-time come from the Adaptive Multi-Agent System (AMAS) theory (Gleizes et al., 1999). This AMAS has to determine which control to apply on the bioprocess in order to drive the values of certain variables to reach a user-defined objective. This section begins by a description of these AMAS principles before giving an overview of the MAS and its positioning in the global control mechanism. The abilities and behavior of the agents com-

posing this AMAS are then detailed before delineating the generic aspects of the proposed approach in order to instantiate it according to a specific problem.

3.1 The AMAS Approach

The functional adequacy theorem (Gleizes et al., 1999) ensures that the global function performed by any kind of system is the expected one if all its parts interact in a cooperative way. MAS are a recognized paradigm to deal with complex problems and the AMAS approach is focused on the cooperative behavior of the agents composing a MAS.

Here, cooperation is not only a mere resource or task sharing, but truly a behavioral guideline. This cooperation is considered in a proscriptive way, implying that agents have to avoid or solve any Non Cooperative Situation (or NCS) encountered. Therefore, an agent is considered as being cooperative if it verifies the following meta-rules:

- c_{per} : perceived signals are understood without ambiguity.
- \bullet c_{dec} : received information is useful for the agent's reasoning.
- *c_{act}* : reasoning leads to useful actions toward other agents.

When an agent detects a NCS ($\neg c_{per} \lor \neg c_{dec} \lor \neg c_{act}$), it has to act to come back to a cooperative state. One of the possible actions such an agent may take is to change its relationships with other ones (e.g., it does not understand signals coming from an agent and stops having relationships with it or make new ones for trying to find other agents for helping it) and therefore makes the structure of the global system self-organize. This self-organization led by cooperation changes the global function performed by the system that emerges from the interactions between agents. The MAS is thus able to react to changes coming from the environment and therefore becomes adaptive.

3.2 Structure of the CMAS

The AMAS described in this paper relies on the use of an existing model of the bioprocess it has to control. This model may be composed of any kind of different submodels (mathematical equations, ANN, MAS...) because this point only influences the instantiation of our agent detailed in section 3.2.2. Basically, a superposition of agent composing the CMAS on the bioprocess model must be done in order to create the structure of the CMAS. Figure 1 illustrates an example of such a superposition where one agent is associ-

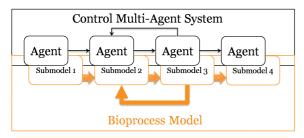


Figure 1: Example of superposition of agents on the bioprocess model.

ated with one submodel, but it would also be possible to describe one submodel with several agents. This choice is up to the system designer and offers an important flexibility, especially in the granularity of the created system.

When the general design of the CMAS is obtained, the description of the agents that are composing it is performed following the AMAS approach.

3.2.1 Generalities on CMAS Agents

Each of the agents composing the CMAS represents a variable, or a set of variables such as the quantities of different elements in a bioprocess, on which they have objectives of different criticity. This criticity symbolizes the priority of the objective, and agents can compute it thanks to the difference between their current value and the expected one. The main goal of an agent is to satisfy its most critical objective, which means to bring a variable toward a certain value.

Agents that compose the CMAS follow a common model, but they can be instantiated in different ways. This phenomenon is detailed in Figure 2, underlining the fact that even if their ability are implemented differently, their behavior stay the same and so, the MAS is always composed of cooperative agents that are able to interact with one another.

3.2.2 Abilities of CMAS Agents

As stated by the AMAS approach, an agent has a strictly local view. From this local point of view, it computes its own objective which may be modified by the communication between agents. As a result, an agent must be able to evaluate the current objective that it has to achieve, and to update it according to the evolution of its criticity. This ability includes the need to communicate with other agents, and to manage a set of received messages, by sorting them, or aggregating them according to the problem, in order to extract the current objective, which has the highest criticity.

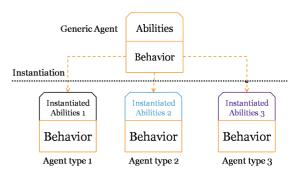


Figure 2: Instantiation of agents.

Our control system supposes the existence of a model of the bioprocess which has to be controlled. This model is used by the agents, which are able to extract certain abilities from it.

These abilities are the observation and the use of a local part of the bioprocess model. An agent is able to virtually inject some values (without any real control action) at the input points of the local model it observes in order to extract the corresponding output values. These observations enable this agent to have an idea of the variation direction that it has to apply in input for obtaining a desired output. Therefore, this mechanism grants an agent the abilities of its own direct problem solving, and gives it the tools needed to treat its own inverse problem, by determining which inputs it has to apply for achieving a certain output.

For example, let us consider an equation y = f(x). At time t, this equation is $y_t = f(x_t)$.

Then, at t' = t + 1, we obtain $y_{t'} = f(x_t + \Delta x)$, this Δx being a light variation of x.

Finally, by observing the sign of $y_{t'} - y_t$, the agent is able to find the modification Δx which moves y closer to its objective.

Thus, agents are able to deal with their inverse problem without needing a model that describes their inverse problem, such as the lagrangian.

Finally, each agent is able to compute its own objective, which is a set of values that the agent aims at. This computation depends on the communication between agents (described in part 3.2.3), and on the observation that an agent is making on its own local model. This objective can also be established by the user.

3.2.3 Behavior of CMAS Agents

The main mechanism guiding the behavior of the agents rests on a model in which this behavior is divided into two categories: the *Nominal* and the *Cooperative* one. The *Nominal* behavior describes the default behavior of an agent, the one used when this

agent has no need to process one of the Non Cooperative Situations (NCS) described in 3.1, while the *Cooperative* behavior enables it to overcome the NCS met during the control. This *Cooperative* behavior is itself divided into three different behaviors. First, *Tuning* consists in trying to tweak parameters to avoid or solve a NCS. If this behavior fails to make an agent escape from this NCS, *Reorganization* takes place. This *Reorganization* aims at reconsidering the links established with other agents. Finally, *Evolution* enables the possibility for an agent to create another agent, or to self-destruct because it thinks itself as totally useless.

In the bioprocess control, the *Nominal* behavior has been instantiated in the following way. The agents communicate with one another in order to share their non-satisfaction degrees, and solve them if possible. This non-satisfaction degree is tied to a variable which value does not satisfy the objectives of the agent. Two different kinds of messages can be sent:

- A Request message which expresses a nonsatisfaction of the sending agent and asks for an action of control in order to change the value of the problematic value.
- An Answer message which notifies an applied control, or the observation of the modification of a value observed from the model by the agent.

As a consequence, even if two agents come from different instantiations, they share the same *Nominal* behavior which consists in sending requests asking for the modification of values that did not satisfy the agent, and acting if possible in order to answer those requests by carrying out a control action.

These two points are completed by the *Cooperative* behavior of *Tuning* stating that an agent receiving a request, to which it cannot answer positively, is able to modify it for conveying this modification towards the other agents linked with it. This modification is applied in order to make the request relevant to the receiving agent. It ensures that this request will be useful and comprehensible for these agents, by asking for modifications on variables that they know about. The inverse problem solving ability of an agent is used during this modification to decide which are the adjustments needed on the inputs to obtain the desired output.

The control can also be partially done when an agent is unable to make it completely; for example, if the agent is not permitted to make a modification of sufficient amplitude. In this case, it makes the maximum control possible and then, sends an answer to notify this modification to the other agents. Thus, if this objective is still the most critical for the agent

source of the request, then a request related to the same objective will be sent again, and will finally be answered positively when another control will be possible. So, this behavior is still a *Tuning* behavior.

Eventually, in order to solve a specific control problem with this approach, our agents' abilities have to be instantiated according to the problem. For example, the methods used to observe and use models on which the agents are created must be defined depending on the kind of model used. The way the agents compute their current objective has also to be instantiated. To summarize, all the abilities described in section 3.2.2 may be implemented in different ways, without modifying the behavior of the agents. So, the MAS created for the control of bioprocesses can be composed of any number of different kinds of agents, provided that these agents possess the described abilities, instantiated to fulfill their role, and follow the same behavior.

In order to evaluate the control system that was developed, an instantiation to an equation solving problem was carried out.

4 EXAMPLE OF AN EQUATION SYSTEM

The goal of this example is to modify dynamically the values of some variables to fulfill some objectives that the user put on other variables. These objectives are threshold values that the variable must reach and the user can modify them during the simulation.

4.1 Description of Agents

Two different types of agents were instantiated: *Equation Agents* and *Variable Agents*.

Figure 3 explains how the MAS is generated from a mathematical equation. First, a *Variable Agent* is created for each variable appearing in the different equations. A *Variable Agent* is an agent that can make a control action by modifying the value of the mathematical variable associated with it. The model used by this agent is simply a model of the mathematical variable, namely the variable itself. Therefore, inverse and direct problem solvings are trivial for such an agent, the result being the value of the mathematical variable. Finally, a *Variable Agent* can be the target of user-defined objectives defining a value to achieve.

After *Variable Agents* are created, an *Equation Agent* is added for each mathematical equation belonging to the system to solve. Each *Equation Agent* relies on the model of the mathematical equation it

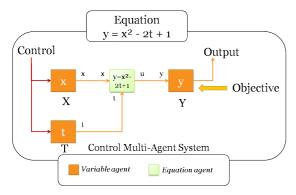


Figure 3: Creation of the CMAS from an equation.

represents and this agent is able to know any output generated from a set of inputs thanks to its direct problem solving ability. Here, the inverse problem solving mechanism uses the same model, an *Equation Agent* tunes the inputs and, by observing the generated outputs, is able to estimate the modification needed to get closer to its objectives. However, while an *Equation Agent* is able to compute the amount and the direction of the modification to apply, it cannot make any control action. It has then to create requests and sends them to the corresponding *Variable Agents*.

When this step is done, an objective is allocated to a *Variable Agent* representing the output of the system, e.g., the agent Y on Figure 3. Agents X and T are able to apply control actions.

Finally, a last type of agent, named *Independent Variable Agents*, is derived from the *Variable Agent* one to which it adds a specific ability. Such an agent cannot make control actions but, instead, it represents a variable which value is modified over time, according to an inner function. That means that an *Independent Variable Agent* may receive requests but will never be able to fulfill them. On the other hand, at each simulation step, it will send an answer to notify the modification of its variable to other agents. The interest of this agent is to underline how the other *Variable Agents* act to make up for the drift brought by this uncontrolled modification.

The relationships between the agents composing the equation control system are as follows: an *Equation Agent* is linked, at its inputs, with every *Variable Agent* or *Independent Variable Agent* from the mathematical equation. Its outputs are connected with the *Variable Agent* representing the result variable. Communication between agents follows these links.

4.2 Experimental Results

This section describes three examples of equation systems, highlighting different aspects of the presented

approach. In these examples, the agents are constrained to update their value progressively, meaning that *Equation Agents* do not send the correct value that they have to reach to *Variable Agents*, but rather a modification step toward this value. This fact comes from the implementation of the inverse problem solving on *Equation Agents*, whose goal is to drive its inputs gradually toward the expected value, and not in a single jump. On top of that, when a *Variable agent* is created, it is named after the capital letter of the mathematical variable that it represents.

4.2.1 Controlling Single Polynomial Equation

This example consists of a single equation $y = x^2 - 2t + 1$, made up of a *Variable Agent* Y, which receives objectives from the user. Inputs are a *Variable Agent* X and an *Independent Variable Agent* T. During the process, the objective of agent Y is changed two times, depicted by arrows on Figure 4. Initially, its goal is 11, then the two changes occur at time 400 and time 800 when the objective is respectively set to 1 and 6.

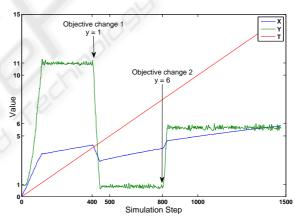


Figure 4: Results from the control of an introductory example.

Results presented in Figure 4 (on which time is expressed as simulation steps) highlight the reaction of the control performed by X, which compensates the uncontrolled evolution of T, while reacting to the objectives changes made on Y. The delay to reach the objective value when Y changes its goal comes from a maximum limit on the modification enforceable for each simulation step.

4.2.2 Controlling Multiple Polynomial Equations

This example, presented in Figure 5, is composed of 4 different equations, with a total of 10 variables

Table 1: "Multiple Polynomial" Equation Data.

Equations	Variables	Independent Var.
u = 0.2x + y + 0.3t	u, x, y	t
v = 0.8y + z	v, y, z	
w = 0.4x - a + o	w, x, a	0
x = d - 0.4e	x, d, e	

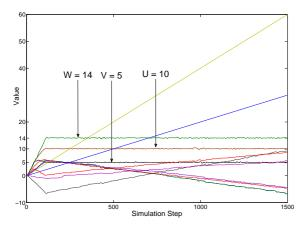


Figure 5: Results from the control of the multiple polynomial example.

whereof two of them are independent. Three objectives are defined at time 0 (10 for U, 5 for V and 14 for W) and remain static during the process. Those three variables are selected to receive objectives because they represent the outputs of the system, they are not used as an input for another equation. The full equations data are detailed in Table 1.

This example shows how multiple equations, that share variables, and can send antagonist objectives to them, are able to fulfill all the defined objectives. The values of the variables that are undergoing the greater changes are those of the non-shared variable. On top of that, the noise coming from the *Independent Variable Agents* is reduced thanks to the controls done by the *Variable Agents*.

Another interesting point comes from the adaptive feature of such a system. Indeed, several simulations were run to solve the presented problems, and we can observe that, given the few constraints on some variables, the system is able to find different balanced states. During each time step, all the agents composing the CMAS can act, but due to the stochastic order on which they behave, some delays may appear in the messages transmission. Therefore, some modifications occur before some others, implying a different dynamics. In those different cases, the CMAS is able to converge toward a stable state respecting the constraints. This fact can model a kind of management of noise coming from time delays, and highlights the

Table 2: "Interdependent" Equation Data.

Equations	Variables
u = 0.3x + 0.8y	u, x, y
v = 0.2u + 0.4z	v, u, z
x = 0.2v + 0.3m	x, v, m

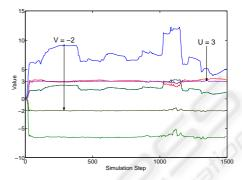


Figure 6: Results from the control of the interdependent equations example.

robustness of the presented approach.

4.2.3 Controlling Interdependent Equations

The last example deals with the loops that appear in the controlled system, a common phenomenon in the equations used to describe bioprocesses. The results available on Figure 6 are made up of 3 equations, detailed in the Table 2, and possess 2 static objectives. The *Variable agent* V has to reach the value -2 while the *Variable agent* U aims toward 3.

This example underlines the message management ability of the *Variable Agents*. Indeed, an agent has to determine if a received request is still relevant. Here, we can have requests that are making a full loop and so, the agents must take this into account to avoid a divergence of results, by summing unnecessary requests.

Finally, it is noticeable that those three aspects, which are the dynamic change of objectives, independent variables and loops, presented here on separate examples, are managed in the same way when they are combined on the same equation system.

5 CONCLUSIONS & PERSPECTIVES

This paper focuses on the control of real-time, dynamic and non-linear problems, and presents a first step towards an adaptive control of bioprocesses. The approach given uses an AMAS made up of different types of generic cooperative agents. The behavior and

abilities of these agents, as well as their relationships, were detailed. An instantiation of this generic approach was applied to an equation solving problem in order to prove the feasibility of this kind of control on different kinds of equations. The results obtained highlight the relevance of this approach, and its adaptability to a wide range of problems, especially the bioprocess control, a bioprocess being often modeled thanks to equations systems.

Currently, the application of the proposed approach to a full bioprocess model, with a true biological meaning, modeling the bioreactor physics and the evolution of microorganisms, is under development. This application will enable evaluating the performances of our control system, while validating its scalability, such a model being composed of hundred of equations.

On top of that, we are considering the time aspects, especially lags and delays coming from the scale diversity on which reactions occur. The design of a mechanism to manage those delays is in progress with a twofold aim. The first one is to measure the impact of different kinds of time constraints on the convergence of the system towards its objectives and the second one is to improve the robustness of this system while applied to strongly non-linear problems.

The final objective of this work is to combine this control system with another AMAS which dynamically models the bioprocess. Thus, the model needed by the agents belonging to the control system will itself be composed of agents, reducing the work of instantiation of the control agents. Therefore, the global control system will be viewed as a Model Identification Adaptive Control.

REFERENCES

- Alford, J. S. (2006). Bioprocess control: Advances and challenges. Computers & Chemical Engineering, 30:1464–1475.
- Astrom, K. J. and Wittenmark, B. (1994). *Adaptive Control*. Addison-Wesley Longman Publishing, Boston, MA, USA.
- Cohen, G. H. and Coon, G. A. (1953). Theoretical consideration of retarded control. *Journal of Dynamic Systems, Measurement, and Control*, pages 827–834.
- Dunal, A., Rodriguez, J., Carrasco, E., Roca, E., and Lema, J. (2002). Expert system for the on-line diagnosis of anaerobic wastewater treatment plants. *Water science* and technology, 45:195–200.
- Feldbaum, A. (1960-1961). Dual control theory i-iv. *Automation Remote Control*, 21,22:874–880, 1033–1039, 1–12, 109–121.
- Gleizes, M.-P., Camps, V., and Glize, P. (1999). A Theory of Emergent Computation based on Cooperative

- Self-organization for Adaptive Artificial Systems. In 4th European Congress of Systems Science, Valencia Spain.
- H.P. Whitaker, J. Y. and Kezer, A. (1958). Design of model reference adaptive control systems for aircraft. Technical Report R-164, MIT.
- Kaufman, H., Bar-Kana, I., and Sobel, K. (1994). Direct adaptive control algorithms: theory and applications. Springer-Verlag, NY, USA.
- Megan, L. and Cooper, D. J. (1992). Neural network based adaptive control via temporal pattern recognition. *The Canadian Journal of Chemical Engineering*, 70:1208–1219.
- Scott, G. M., Shavlik, J. W., and Ray, W. H. (1992). Refining pid controllers using neural networks. *Neural Computation*, 4(5):746–757.
- Silva, R., Cruz, A., Hokka, C., and Giordano, R. (2000). A hybrid feedforward neural network model for the cephalosporin c production process. *Brazilian Journal of Chemical Engineering*, 17:587–597.
- Taylor, J. H. and Sayda, A. F. (2008). Prototype design of a multi-agent system for integrated control and asset management of petroleum production facilities. In *Proc. American Control Conference*, pages 4350– 4357.
- Visioli, A. (2001). Tuning of pid controllers with fuzzy logic. *IEE Proceedings Control Theory and Applications*, 148(1):1–8.
- Ziegler, J. G. and Nichols, N. B. (1942). Optimum settings for automatic controllers. *Transaction of the ASME*, 64:759–768.