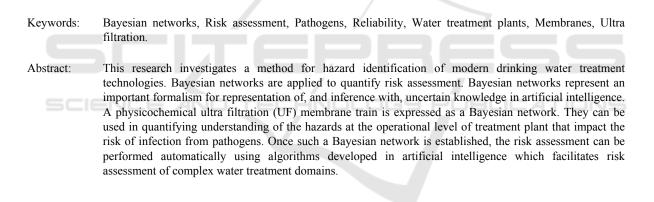
OPERATIONAL HAZARD RISK ASSESSMENT USING BAYESIAN NETWORKS

Zoe Jing Yu Zhu, Yang Xiang School of Computer Science, University of Guelph, Guelph, Canada

Edward McBean

School of Engineering, University of Guelph, Guelph, Canada



1 INTRODUCTION

Bayesian Networks, developed from the field of artificial intelligence (AI), provide a powerful knowledge representation formalism that deals with uncertainty explicitly in a principled manner (Pearl, 1988). Over the last three decades, Bayesian networks have been widely applied to many tasks for reasoning under uncertainty (Jensen and Nielsen, 2007; Darwiche, 2009).

Effective operation of a water treatment system must be able to handle uncertainty. Consider, for example, an ultra filtration (UF) membrane train. Water of varying pre-treated quality enters a treatment facility and may produce varying qualities of treated water. Failures of key pieces of mechanical equipment or process may also influence the quality of the treated water. In this work, we investigate application of Bayesian networks to risk assessment in complex water treatment domains.

2 BACKGROUND

2.1 Bayesian Networks

A Bayesian network consists of a directed acyclic graph (DAG) and an associated joint probability distribution (jpd). The nodes in the graph are labelled by the set of random variables, $N = \{X_1, \dots, N_n\}$X_n). These random variables represent alternative states. Each variable can be Boolean (two possible values) or take one of more than two possible values (Zhu et. al., 1998). For example, a variable can denote the intensity of suspended solids at a water treatment plant with possible values (low, normal, or high). The links in the DAG specify the causal relations among the random variables. Any node X_i in a Bayesian network is independent of any non-descendent variable conditioned on its parent nodes. That is, the parents of X_i shield the variable from the influence of all variables in the graph except those downward from X_i along the cause direction. For example, suppose X_i is the parent of X_i and X_k is the child of X_i : a direct path $X_i \rightarrow X_j \rightarrow$ X_k . If there is no other path from X_i to X_k , then X_i

Zhu Z., Xiang Y. and McBean E.. OPERATIONAL HAZARD RISK ASSESSMENT USING BAYESIAN NETWORKS. DOI: 10.5220/0003430801350139 In *Proceedings of the 13th International Conference on Enterprise Information Systems* (ICEIS-2011), pages 135-139 ISBN: 978-989-9425-54-6 Copyright © 2011 SCITEPRESS (Science and Technology Publications, Lda.) and Xk are conditionally independent given Xj.

The uncertain causal strength between a variable X_i and its parents $\pi(X_i)$ is quantified by a conditional probability table $P(X_i | \pi(X_i))$. The dependence and independence relations represented by the DAG allow the joint probability distribution (jpd) over N to be specified through conditional probability tables of associated with nodes of the network. That is, the jpd P(N) can then be written as:

$$P(N) = \prod_{X_i \in N} P(X_i \mid \pi(X_i))$$
(1)

Normally, the specification of a jpd requires the specification of parameters in an order exponential to the total number of variables. The major benefit of using a Bayesian network representation is that the jpd over a very large set of variables can be compactly specified by a much smaller number of variables, due to the above decomposition.

Once a model of an application domain, such as a water treatment plant, is constructed in the form of a Bayesian network. The Bayesian network can be used to infer the value of some unobservable variables given the observation of some other variables, including prediction and explanation, two basic tasks in monitoring and control (Sanguesa et al., 2000). In this paper, we show that a physicochemical ultrafiltration (UF) membrane train can be expressed as Bayesian networks for identifying faults and reducing the risk on potable water delivery.

2.2 Cryptosporidium and Treatment Options

In recent studies, waterborne outbreaks occurred under conditions where water quality complies with the standards on E. Coli and coliforms but water treatment failed to eliminate high concentrations of a persistent pathogen such as Cryptosporidium, (Richardson et al., 1991). Protozoan parasites of the genera Cryptosporidium and Giardia are important causes of disease and morbidity in humans and of losses in livestock production. Reducing the risk of infection of cryptosporidium, and keeping the water safe is one of the goals for the millennium (WHO, 2009). Ultrafiltration (UF) membrane train system, as an alternative to conventional water treatment for drinking water, has developed very fast due to their ability for the removal of microbial pathogens, especially Cryptosporidium and Giardia (Brehant et al., 2010). The Ultrafiltrtion membrane system can effectively block pathogens, virus, bacteria and is a

competitive option to produce high quality potable water (Chelme-Ayala et al., 2009).

Membrane processes are new technologies. We have limited information about this new system. Given the complexity of water treatment plant operations, a long time period is needed to observe and reveal the characteristic of the system. Beauchamp et al. (2010) apply fault tree analysis to a physicochemical ultrafiltration membrane train, with the objective of developing a systematic approach for organizing and improving our understanding of hazards at the treatment plant operational level that affect the risk of infection from the pathogen Cryptosporidium parvum. The approach was successful in identifying many technical and operational hazards. However, quantification of probabilities of fault events is Such quantification can help to incomplete. prioritize interventions at the operational levels. In this paper, we study the potential of applying Bayesian networks to identify faults in the membrane train system. We show that the physicochemical or mechanical component of the UF treatment train can be expressed as a Bayesian network. Once the Bayesian network is established, the risk assessment can be performed automatically using the Bayesian network model.

3 THE FAULT TREE APPROACH

Figure 1 shows a simple fault tree. Pre-distribution contamination is the top event (root event). Source water contamination and treatment failure are intermediate events. They are shown as boxes. Circles, labelled source contamination, pathway contamination, filtration failure and disinfection failure represent basic events (leaf events).

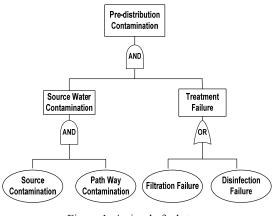


Figure 1: A simple fault tree.

A fault tree is constructed to calculate the probability of the top event. The structure of the fault tree and the logic gates provide information on how to perform the calculation. For an OR-gate with n input events, if we know the probabilities P_i (i=1, 2, ..., n) of input events, the probability P_r of the output event is computed as

$$\mathbf{Pr} = \mathbf{1} - \prod_{i=1}^{n} (1 - P_i)$$
(2)

For an AND-gate with n input events, the probability Pr of the output event is computed as

$$\mathbf{Pr} = \prod_{i=1}^{n} P_i \tag{3}$$

By combining Equations (2) and (3) according to the fault tree topology, the probability of the root event can be computed.

A fault tree may be considered detailed enough when it corresponds to system analyzed with small number of leaf variables and those variables can be estimated. However, it is quite likely that in a complex system, in order to calculate the multiple root events, many possible leaf events might have to be analyzed. Creation of multiple diagrams may cause inconsistency and duplicated effort in both specification and analysis. With leaf events isolated in different diagram, it is not a simple matter to consider their interactions. Therefore, combining fault trees for multiple leaf events into one coherent single interaction of multiple leaf events into one coherent fashion as show in Figure 2 and Table 1. The computation of root event probabilities, however, will be handled in exactly the same manner if the Bayesian network representation is constructed. In this research, we show that Bayesian network will offset the short comes from fault tree.

3.1 Fault Tree to an Ultrafiltration Membrane

The process of a UF membrane train water treatment plant consists of two major steps. The first step, pretreatment, includes screening, coagulation, static mixing and mechanical flocculation. The objective of pre-treatment is to condition the water for optimal UF operation. Step2. Pre-treatment submerged UF hollow fibre membrane trains, and chlorination.

Membrane filtration is a physical removal process. Particles, pathogens and flocs are removed by size. Fibre walls are made of a supporting structure, which constitutes most of the thickness of the fibre, and the active layer, a skin that rejects particles and pathogens. UF membranes are an absolute barrier to protozoan (oo)cysts and bacteria, their absolute pore size of 0.1 μ m being smaller than the size of contaminants, which are greater than 3 μ m for (oo)cysts and approximately 1 μ m for bacteria. Membrane integrity testing (USEPA, 2005) and monitoring are therefore critical for ensuring that the membrane system is functioning as required.

Figure 2 and Table 1 represent a fault tree for UF membrane train diagnosis. A water treatment plant operation is a complex task where many factors must be taken into account. The fault tree takes one top event, high concentration of cryptosporidium parvum in permeate. 14 intermediate events such as the membrane skin is damaged and does not remove pathogens and 19 basic events, such as membranes are fouled.

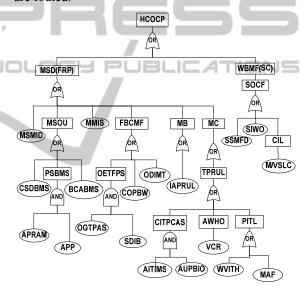


Figure 2: Fault tree for UF membrane train diagnosis (Modified from Beauchamp et. al., 2007).

In various works (Sanguesa, et. al., 2000, Beauchamp et al. 2010; Zhu et., al., 1998), the limitations of fault tree systems for monitoring, control, and diagnosis applications are analyzed. Fault trees only allow propagation of information from leaf events towards the root event, but no facility to explain observation of root event, but no facility to explain observation of root event in terms of most likely leaf events. Furthermore, each fault tree typically can accommodate only one root event. Multiple root events typically require multiple fault trees, even though their leaf events may overlap. Such duplication of leaf events may lead to inconsistency as well duplication of resources (time, space, and computation).

Abbreviation	Definition
AITIMS	Air is trapped in the membrane system
APP	Abrasive particles (silt, clay, silica,) are
AFF	present
APRAM	Abrasive particles rub against
AIKAN	membrane
AUIPBIO	A unit is put back in operation
AWHO	A water hammer occurs
BCABMS	Bio-chemical agent breaches membrane
DEADING	skin
CIL	Coupling is loose
CIPCAS	Changes in transmembrane pressure
Cherts	causes an air shock
COPBW	Components of the processes breaks in
001211	the water
CSDBMS	Chemical solution dose breaches
	membrane skin
FBCMF	Foreign body cuts membrane fibers
HCOCP	High concentration of Cryptosporidium
	parvum detected in the permeate
IAPRUL	Internal air pressure reaches an
	unbearable level during an integrity test
MAF	Membranes are fouled
MB	Membrane bursts
MC	Membrane collapses
MISMID	Membrane suffer manufactured or
	installation defect
MMIS	Membrane modules are improperly
	stored
MSD(FRP)	Membrane skin is damaged (fail to
	remove pathogens)
MSOU	Membrane skin is worn out
MVSLC	Movement/vibration of the stem loosens
	coupling Objects are dropped in the membrane
ODIMT	
	tank
OETFPS	Objects enter the tank from pump
0.0775	station
OGTPAS	Objects go through pumps and screens
PITL	Permeability is too low
PSBMS	Particles/solids breach membrane skin
SDIB	Screening device is breached
SIWO	Seal is worn out
SOCF	Seal or Coupling fails
SSMFD	Seal Suffers from manufactured or
TDDYY	installation defect
TPRUL	Transmembrane pressure reaches an
LICE.	unbearable level
VCR	Valve closes rapidly
WBNF(SC)	Water bypass membrane filtration
	(short-circuit)
WVITH	Water viscosity is too high

M

Table 1: The definition of fault tree in Figure 2.

One of the most important tasks for the application of UF membrane systems is to monitor membrane integrity during operation, detects and repairs the defects because small defects could result in significant reduction of pathogen removal efficiency and consequently reduce UF membrane performance. A secure and sound decision support technique is the key to detect faulty membranes and repair it immediately.

3.2 Bayesian Networks to a UF Membrane

The major portion of the fault tree analysis is the computation of probabilities for end events. It can be readily expressed as a Bayesian network. The events make the nodes in the network. The events that cause a branching event are the direct parents of the resultant event. The same set of probabilities that used to specify a fault tree can be used to specify the conditional probability distribution at each node of a network. Once a fault tree is expressed as a Bayesian network, the computation of end event can be performed using expert system shells for probabilistic reasoning in Bayesian networks. This allows accurate and speedy analysis of a UF water treatment system.

Figure 3 represents a UF membrane train water treatment system as a Bayesian network. Our illustration is aided with WebWeavr IV (Xiang, 2007) expert system shell. We use the variable names defined in Table 1 to label the nodes in the Bayesian network. We assume the probabilities of the leaves are given or can be observed, for example, water viscosity is too high, membranes are fouled, etc., and other variables probability can be computed by the shell when the Bayesian network is specified. The probability of the top event, high concentrations of cryptosporidium parvum (HCOCP) detected in the permeate will be computed efficiently. If we observed the HCOCP, we also can detect and trace which variable caused the HCOCP.

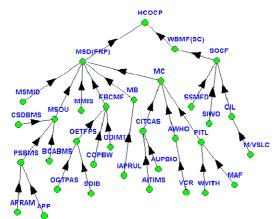


Figure 3: Bayesian network for UF membrane train diagnosis.

The advantage of Bayesian networks over fault trees can be understood in relation to the limitations of fault trees mentioned earlier. For instance, with a Bayesian network, not only the probability of root fault can be computed based on probabilities of leaf events, but also when the root fault is observed, the most likely causing leaf events can be computed. A Bayesian network can also simultaneously include multiple variables each of which corresponds to the root event of a fault tree. Each of the contributing leaf events need to be represented exactly once, which eliminates inconsistency and duplication of resources. The probabilities of all root events thus represented can be computed in one round of inference propagation by working with a single coherent model.

To summarize, using a Bayesian network representation, the following can be achieved:

- Multiple fault trees can be consistently and economically encoded into a single Bayesian network,
- The probability of any non-leaf faulty tree event can be computed using such a Bayesian network, This function quantifies risk in the same way as fault trees.
- The probability of any non-leaf faulty tree event given some leaf events have occurred can be computed. When the probability obtained is 1, it signifies that these leaf events definitely cause the non-leaf event. This function can be used in a what-if analysis to predict high-level faults given occurrence of some low-level faults.
- The probability of any leaf event given that some non-leaf events have occurred can be computed. This function can be used to facilitate investigation of causes when a highlevel fault has occurred.

4 CONCLUSIONS

In this paper, we have described how to represent a fault tree through a UF membrane train as a Bayesian network. We demonstrate the Bayesian network can overcome the shortcomings of a fault tree. Bayesian network can perform more efficiently when there are multiple leaf events. The analysis performed in a risk assessment using a Bayesian network is a forward inference, i.e., probabilities for the leaves events are given, the probabilities for top events are to be computed. The Bayesian network can also be used as backward inference. If we observed top event, we can diagnose which operation is the most likely cause. If high concentrations of Cryptosporidium parvum are detected in the permeate, we can find possible causes rapidly to reduce the adverse consequence. Bayesian network also allows the interaction between any variables in the Bayesian network and update the information which provides the dynamic behaviour of the system. The probabilistic approach enables uncertainty analysis and calculations of probability of exceeding defined performance targets and acceptable levels of risk. It makes Bayesian network an important method in decision support.

REFERENCES

- Aloy, M., and Vulliermet, B., 1998. Membrane technologies for the treatment of tannery residual floats, J. Soc. Leather Technol. Chem. Chem., 82, 140-142
- Castro-Hermida, J.A., Garcia-Presedo, I., Gonzalez-Warleta, M., Mezo, M., 2010. "Cryptosporidium and Giardia detection in water bodies of Galicia, Spain", *Water research 44*, 5887-5896.
- Beauchamp, N., Barbara, J. L., and Bouchard, C., 2010. "Technical hazard identification in water treatment using fault tree analysis", *Can.J. Civ. Eng.* 37(6):897-906.
- Charniak, E., 1991. "Bayesian networks without tears", AI Magazine, 12(4):50-63.
- Chelme-Ayala, P., Smith, D. W.; El-Din, M. G., 2009. "Membrane concentrate management options: a comprehensive critical review" *Can. J. Civ. Eng. Vol.* 36.
- Jensen, F. V. and Nielsen, T., D., 2007. "Bayesian Networks and Decision Graphs (second edition)", Springer Verlag.
- Peal, J., 1988. "Probabilistic reasoning in intelligent systems", 2nd. ed., San Francisco, Calif., Morgan Kaufmann.
- Richardson, A. J., Frankenberg, R. A., Buck, A. C., Selkon, J. B., Colbourne, J. S., Parsons, J. W., Mayon-White, R.T., 1991. "An outbreak of waterborne cryptosporidiosis in Swindon and Oxfordshire. Epidemiol". *Infext*. 107 (3), 485-495.
- Sanguesa, R., Burrell, P., 2000. "Application of Bayesian network learning methods to waste water treatment plants", *Applied Intelligence* 13, 19-40.
- WHO (World Health Organization), 2009. Heath and the millennium development goals. Available at. Http://www.who.int/mdg/en.
- Xiang, Y., 2007. "Probabilistic Reasoning in Multi agent Systems", Cambridge University Press, UK.
- Zhu, J. Y., Cooke, W., Xiang, Y., and Chen, M., 1998. "Application of Bayesian networks to quantified risk assessment", Proc. 5th Inter. Conf. on Industrial Engineering and Management Science, 321-328.
- USEPA, 2005. "Membrane Filtration Guidance Manual, Office of Water".