A Hybrid Solution for Imbalanced Classification Problems Case Study on Network Intrusion Detection

Camelia Lemnaru, Andreea Tudose-Vintila, Andrei Coclici and Rodica Potolea Technical University of Cluj-Napoca, 26-28 Barițiu Street, Cluj-Napoca, Romania

Keywords: Imbalanced Multi-class Classification, Multiple Classifier, Prediction Combination, Anomaly Detection, KDD'99 Data.

Abstract: Imbalanced classification problems represent a current challenge for the application of data mining techniques to real-world problems, since learning algorithms are biased towards favoring the majority class(es). The present paper proposes a compound classification architecture for dealing with imbalanced multi-class problems. It comprises of a two-level classification system: a multiple classification model on the first level, which combines the predictions of several binary classifiers, and a supplementary classification model, specialized on identifying "difficult" cases, which is currently under development. Particular attention is allocated to the pre-processing step, with specific data manipulation operations included. Also, a new prediction combination strategy is proposed, which applies a hierarchical decision process in generating the output prediction. We have performed evaluations using an instantiation of the proposed model applied to the field of network intrusion detection. The evaluations performed on a dataset derived from the KDD99 data have indicated that our method yields a superior performance for the minority classes to other similar systems from literature, without degrading the overall performance.

1 INTRODUCTION

In a real data mining application setting, cases of interest are more difficult to collect, resulting in imbalanced datasets. This represents a major issue, since traditional classifiers expect balanced class distributions. An imbalanced class distribution causes the minority class to be treated as noise, the classification process achieving little or no detection of it (He, 2009). Several different strategies for improving the behaviour of classifiers in imbalanced domains have been reported. Broadly, the approaches for dealing with imbalanced problems are split into (Galar, 2011): data-centered based on sampling methods, algorithm-centered and hybrid solutions.

The strategy we propose in this paper falls into the hybrid systems category. It comprises of a multiple classifier system, which employs different binary classification sub-models, sampling to obtain the appropriate volume and class distribution for training each sub-model, intelligent voting strategies and an additional classification stage for the instances which failed to be classified by the previous steps. The rest of the paper is organized as follows: Section 2 presents the proposed solution, followed by a case study on network intrusion detection in Section 3. Section 4 discusses concluding remarks.

2 PROPOSED SOLUTION

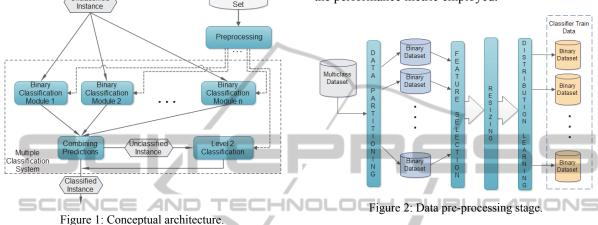
The learning model proposed in this paper addresses the classification of multi-class problems having highly imbalanced class distribution, with one class (which we further name the majority class) being significantly better represented in comparison with the other classes (further named minority classes). The main goal of such problems is to obtain a high performance in detecting the minority classes, without degrading the overall classification rate.

The approach we propose is based on a hybrid technique, more specifically it is a multiple classifier system combined with a data pre-processing stage. Multiple classification systems are designed in such a way that the base classifiers compensate for each other's drawbacks. The resulting model possesses increased robustness and generalization capabilities

 Lemnaru C., Tudose-Vintila A., Coclici A. and Potolea R.. A Hybrid Solution for Imbalanced Classification Problems - Case Study on Network Intrusion Detection. DOI: 10.5220/0004142803480352 In Proceedings of the International Conference on Knowledge Discovery and Information Retrieval (KDIR-2012), pages 348-352 ISBN: 978-989-8565-29-7 Copyright © 2012 SCITEPRESS (Science and Technology Publications, Lda.) (Seni, 2010). The conceptual architecture of the method is presented in the diagram from Figure 1. The training flow starts with an initial data preparation step. Each binary classification module is specialized on correctly classifying a specific class of interest, and possesses the highest performance for that specific class.

Unclassified

The *data resizing step* applies sampling strategies to determine the optimal volume for training each binary classification module. It is applied in conjunction with the *optimal training distribution learning step*, which attempts to determine the best learning distribution for each individual binary module (Weiss, 2003). We expect that the best learning distribution be influenced by the performance metric employed.



Train Data

The predictions obtained from the binary classifiers are processed using a combiner module. This module is based on a newly proposed method for combining the individual predictions, depending on the domain in which the problem of classification resides. Instances which cannot be classified via this mechanism (i.e. the voting strategy cannot indicate a single output label) are delivered to the Level 2 classification module, which is targeted at classifying "difficult" instances.

The pre-processing stage consists in the successive application of a number of mechanisms on the initial data. As shown in Figure 2, this stage comprises of four main steps: data partitioning, feature selection, resizing and learning the optimal distribution. In the data partitioning step, the available dataset is partitioned into several subsets, each containing all the instances belonging to one class. The one-class subsets are then merged to form binary problems in one versus one (OvO) and one versus all (OvA) fashion as seen in Figure 4. The feature selection step is employed to remove irrelevant and/or redundant attributes. It is performed independently on each binary dataset, thus resulting in a specialized training data for the specific binary classification module. Each resulting subset is expected to improve the robustness and generalization capabilities of the subsequent learning models.

The *binary classifiers training stage* identifies the best classification strategy for each individual binary problem and performs *parameter tuning* for the underlined classifier-dataset pair.

The predictions obtained from the binary classifiers are combined by the *prediction combination module*. The predictions are initially ranked according to domain knowledge, data distribution and the gravity of failing to identify a specific class. Then, the instance to be classified is presented, in turn, to each binary model, until one of them produces a positive identification, i.e. the probability that the instance belongs to the given class is larger than the identification threshold value as seen in Figure 3. The identification threshold values are learned for each individual binary model.

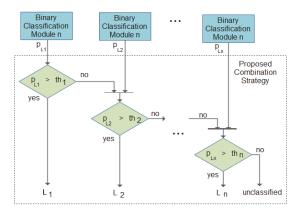


Figure 3: Custom prediction combination strategy.

The *Level 2 classification* model is responsible for solving difficult identification cases, more specifically for attempting to classify instances which have not been assigned a label by the multiple classifier system. We propose the employment of a one class learning approach, as the majority instances are better represented and clustered, thus being easier to model.

3 NETWORK INTRUSION DETECTION CASE STUDY (NID)

Dataset: The data employed to build the model for the target problem is derived from the NSL-KDD Dataset (Tavallaee, 2009), which is an improved 2class version of the KDD CUP '99 Dataset (Kristopher, 1999), having the following classes: normal traffic and anomalous traffic. We have grouped the dataset in the following five classes: DoS (Denial of Service), Probe, R2L (Remote to Local), U2R(User to Root), Normal.

The major challenge with the resulting training and testing datasets is that they have imbalanced class distributions. Figure 4 presents the number of instances of each class in the training and testing datasets. The imbalance ratio (IR) represents the ratio between the number of instances belonging to each of the attack classes and the normal class. We will follow the previous design for a particular N=5, corresponding to the 5 clases.

Evaluation: A first set of tests has been conducted on a relabeled version of the NSL-KDD training set in order to analyze the performance of different classification methods on each type of attack. We employed a 5-fold cross validation with default parameter settings for classifiers and true positive rate as performance metric. Although some classifiers perform well for each binary problem, the results have indicated that there is no single winning classification strategy.

By comparing the number of true positives, the following two classifiers for each binary problem will be considered for further evaluations: REPTree and RandomForest for DoS, Random Forest and Naive Bayes Tree for Probe, Bayes Net and Naive Bayes for R2L, Naive Bayes and Bayes Net for U2R, Random Forest and Naive Bayes Tree for Normal.

For the *data resizing and distribution learning steps*, two different approaches have been explored:

simple re-sampling, by using random undersampling and oversampling, and smart re-sampling, by using the SMOTE algorithm (Chawla, 2002). Evaluations have been performed by varying the distribution of the primary class from 10% to 90%, with an increment of 10%, with the F_{β} -measure as evaluation metric: $\beta=2$ for the strongly represented classes (DoS, Probe, Normal) and $\beta=4$ for the weakly represented classes (R2L and U2R). The results indicate that the distribution is strongly dependent on the dataset and the learning method.

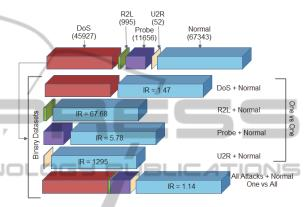


Figure 4: Data partitioning for NID data.

As smart re-sampling techniques only slightly improve the performance of some classifiers, considering the processing time, their employment over simpler strategies is not justified.

Binary Model Tuning: Figure 5 presents the results obtained for tuning the RandomForest classifier for the Probe module. The curves in Figure 5 indicate that selecting a small number of features increases the recognition error for both classes involved (as result of under-fitting). A similar effect is obtained by considering a large number of features (as a result of over-fitting).Thus, around 11 features is an appropriate value for this parameter. Similarly, a good value for the number of trees used in the ensemble has been found to be around 16.

The best settings for the other modules are: DoS - 4 trees, 22 features for RandomForest; R2L and the U2R –default BayesNet; Normal – 20 trees, 14 features for RandomForest.

Several *different voting strategies* have been considered: majority voting (Maj), product voting (Prod), average voting (Avg), maximum voting (Max), median voting (Med) – all available in WEKA (Witten, 2011) and our proposed cascading voting strategy (Cas). The evaluation results are presented in Table 1. Cas yields the best identification for all attack classes, achieving an

acceptable identification rate on the normal packets.

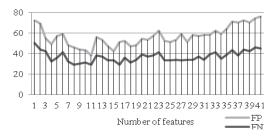


Figure 5: Variation of FP and FN with the number of attributes for Random Forest, Probe module.

	DoS		Probe		R2L		U2R		Normal	
	TP	FN	TP	FN	ТР	FN	TP	FN	TP	FN
Maj	22587	4969	3814	3179	41	556	1	30	40401	4
Avg	22709	4847	3793	3200	43	554	1	30	40402	3
Max	27535	21	6761	232	462	135	5	26	40393	12
Med	6	0	22	0	25	0	11	0	0	40354
Prod	26869	20	3720	216	4	134	0	26	40393	-11
Cas	27556	0	6981	12	593	4	28	3	39954	451

Table 1: TP, FN for different voting strategies.

Although in our results we have not yet included the *Level 2 classifier*, our preliminary experiments indicate a Local Outlier Factor (LOF) (Breunig, 2000) approach to be the most promising. This method is appropriate because normal points tend to group into clusters of homogeneous density, whereas attacks appear as outliers.

Evaluating the Overall System: All the configurations previously identified are employed to build the current version of our system. The results obtained by evaluating the fully configured system on the test dataset can be seen in the first column of the Table 2. The results obtained by our system have been compared to other systems evaluated on the KDD'99 dataset. Our system yields significant improvements in the detection of minority classes compared to the other systems (Gogoi, 2010); (Elkan, 2000): 90% correctly labeled instances for the R2L class and 85% for the U2R.

	Our System	KDD Winner	Catsub	FCM	SVM +DGSOT
DoS	97%	97%	100%	99%	97%
Probe	100%	83%	37%	93%	91%
R2L	90%	8%	82%	83%	43%
U2R	85%	13%	0%	0%	23%
Normal	89%	99%	82%	96%	95%

Table 2: Recognition rates/classes.

4 CONCLUSIONS

To tackle imbalanced problems, we propose a twostep hybrid classification model combined with a pre-processing stage. In the first stage, a multiple classifier which combines the predictions of several binary base models is used. On the second one, an additional classifier is employed, specialized on classifying difficult instances. We also propose a cascaded prediction combination approach, in which the binary predictors are ranked and output their predictions in turn, up to the point where a positive identification is made.

We have applied our proposed system to a network intrusion detection problem. We have compared the results obtained by our system with previous results on the same problem. We show that our system achieves significantly higher identification rates for the least represented classes than the rest of the systems, without degrading the identification of majority classes considerably.

VOLOGY PUBLICATIONS

REFERENCES

- Breunig, M., Kriegel, H., P., Ng, R., Sander, J., 2000. LOF: identifying density-based local outliers. *Proceedings of the 2000 ACM SIGMOD international conference on Management of data*, vol. 29, no. 2, pp. 93-104.
- Chawla, N. V., Bowyer, K. W., Hall, L. O., Kegelmeyer, W. P., 2002. SMOTE: Synthetic Minority Over-Sampling Technique. *Journal of Artificial Intelligence Research*, vol. 16, pp. 321-357.
- Elkan, C., 2000. Results of the KDD'99 Clasiffier learnig. SIGKDD Exploration, vol.1, no.2, pp. 63-64.
- Galar, M., Fernandez, A., Barrenechea, E., Bustince, Herrera, F., 2011. A Review on Ensembles for the Class Imbalance Problem: Bagging-, Boosting-, and Hybrid-Based Approaches. *IEE transctions Systems, Man, and Cybernetics, Part C: Applications and Reviews*, vol.42, no.4, pp. 463-484.
- Gogoi, P., Borah, B., Bhattacharyya, D., K., 2010. Anomaly Detection Analysis of Intrusion Data using Supervised & Unsupervised Approach. *Journal of Convergence Information Technology*, vol. 5, no. 1, pp. 95-110.
- He, H., Garcia, E. A., 2009. Learning from Imbalanced Data. *IEEE Transactions on Knowledge And Data Engineering*, vol. 21, no. 9, pp. 1263-1284.
- Kristopher, K., 1999. A Database of Computer Attacks for the Evaluation of Intrusion Detection Systems. *Master* of Engineering on Electrical Engineering and Computer Science, MIT.
- Seni, G., Elder, J., Grossman, R., 2010. Ensemble Methods in Data Mining: Improving Accuracy Through

INOL

IGY PUBLIC

ATIONS

Combining Predictions. Morgan & Claypool Publishers.

- Tavallaee, M., Bagheri, M., Wei, L., Ghorbani, A. A., 2009. A Detailed Analysis of the KDD CUP 99 Data Set. *Proceedings of the IEEE Symposium on Computational Intalligence in Security and Defense Applications*, pp. 53-58.
- Weiss, G. M., Provost, F., 2003. Learning When Training Data are Costly: The Effect of Class Distribution on Tree Induction. *Journal of Artificial Intelligence Research* 19, pp. 315-354.
 Witten, I. H., Frank, E., 2011. *Data Mining: Practical*
- Witten, I. H., Frank, E., 2011. *Data Mining: Practical Machine Learning Tools and Techniques*. Morgan Kaufmann, San Francisco, 3rd edition.

4NI

SCIENCE