New Algorithm for Analysis of Off-target Effects in siRNA Screens

Karol Kozak¹, Sandra Kaestner¹, Thomas Wild², Andreas Vonderheit¹, Benjamin Misselwitz³,

Ulrike Kutay² and Gabor Csucs¹

¹LMSC, ETH Zurich, Schafmattstr. 18, 8093 Zurich, Switzerland ²Institute of Biochemsitry, ETH Zurich, Schafmattstr. 18, 8093 Zurich, Switzerland ³Institute of Microbiology, ETH Zurich, Schafmattstr. 18, 8093 Zurich, Switzerland



Keywords: RNAi, siRNA, Off-target, Transcriptome, Bioinformatics, Cell based Screening.

Abstract:

The occurrence of RNAi side effects called "off-target effects" is still a challenging aspect in the interpretation of data from large-scale RNA interference screens. To reduce off-target effects, improved algorithms have been developed for small interfering RNA (siRNA) design, but also chemical modifications of double stranded RNA molecules were introduced by the various commercial providers. To aid the analysis of large-scale screens, we present a new algorithm and tool for the prediction of potential off-target effects that can be applied to RNAi experimental data. Our approach provides different possibilities to search for homologies between individual siRNAs of cellular mRNAs. We demonstrate our approach on a ribosomal RNAi screening dataset.

1 INTRODUCTION

RNA interference (RNAi) has become a powerful method for post-transcriptional silencing of specific genes (Hannon, 2002). RNAi comprises different small RNA molecules, which all make use of the RNA-induced silencing complex (RISC) in order to knock-down proteins. The current paper concentrates on siRNA (small inhibitory RNA) (see Figure 1). These RNA molecules are double stranded RNA of a length of 21 bp (basepairs). The two strands are called antisense (active, guide) and sense (inactive, star), whereas the antisense strand will bind to the corresponding mRNA. The first 2 -8 bases of the antisense siRNA is called seed region and at bases 8 - 10 is the cleavage site.

For knock-down/screening purposes different companies offer sets of siRNAs targeting the whole genome (or a subset of it) for various organisms. Typically, they offer at least three different siRNAs, for each target gene. These siRNAs can be used either as single siRNA or can be mixed and used as a pool of siRNAs. In this paper we concentrate on single siRNAs and don't deal with the specific issues connected to pooling. The main reason for offering several siRNAs per target is the varying knock-down efficiency of the individual oligos and the occurrence of off-target effects (that can have a

number of biological reasons). In our study, we focus on sequence-dependent off-target effects that can be attributed to the binding of the siRNA to other mRNAs than their target mRNA (Fedorov et al., 2005); (Jackson et al., 2006); (Fedorov et al., 2006). This effect is caused by a high degree of sequence complementarity/similarity. The specificity of the siRNA sequence is thus a crucial factor in an RNAi experiment (Semizarov et al., 2005). Gene expression silencing through the RNAi machinery works perfectly if the siRNA is totally complementarity to its target mRNA. Single nucleotide mismatches between the siRNA and the target mRNA decrease the rate of mRNA degradation (Haley and Zamore, 2006); (Elbashir et al., 2001). The algorithms of the different companies for generating the best siRNA sequence typically take this into account and check and exclude siRNA sequences that have total complementarity to other than the target mRNA. However, also partial complementarity between siRNA and mRNA seems to result in a silencing effect (Jackson et al., 2006). Based on this tolerance, siRNAs could have up to hundreds of potential target sequences in the genome. Currently, the degree of complementarity between the two sequences needed for silencing is not well defined.

Sequence-dependent off-target effects can be

Kozak K., Kaestner S., Wild T., Vonderheit A., Misselwitz B., Kutay U. and Csucs G.. New Algorithm for Analysis of Off-target Effects in siRNA Screens.

DOI: 10.5220/0004185802530260

In Proceedings of the International Conference on Bioinformatics Models, Methods and Algorithms (BIOINFORMATICS-2013), pages 253-260 ISBN: 978-989-8565-35-8

caused by a number of mechanisms and they are summarized in Table 1.

First of all, it has been reported that off-target effects occur with a high probability, if the siRNA shows ~90% complementarity (17 nucleotides out of 19) to an off-target gene (Birmingham et al., 2006); (Jackson et al., 2003). However, a 21-nucleotide double-stranded RNA sharing only partial complementarity with an mRNA is still competent to cause gene silencing via translational repression (Saxena et al., 2003); (Jackson et al., 2003). It seems contiguous that already as few as 11 complementarity nucleotides or a total of 15 are sufficient to reduce the level of mRNA transcripts (Jackson et al. 2003). The complementarity of the siRNA seed region (the first 2-8 bases of the antisense siRNA-strand) plays a major role in the occurrences of off-target effects (Jackson et al., 2006) (see Figure 1). Further analyses showed a high tolerance for mismatches outside of the seed region, whereas differences within this 5' end of the siRNA are barely tolerated (Amarzguioui et al., 2007); (Lewis et al., 2005); (Doench et al., 2003).

The center region of the siRNA is important to stabilize the siRNA-mRNA-duplex and to enhance mRNA degradation (Saxena et al., 2003). Alemán and colleagues analysed this central region, which comprises the cleavage site of the mRNA (position 8-10 of the antisense strand, see Figure 1). They deciphered that mismatches in this region of the siRNA seem to be critical (Alemán et al., 2007) and result in no cleavage. Additionally, they also tested the aspect of a G:U wobble and discovered that the G:U base pair is recognized like an authentic Watson-Crick base pair in the anti-sense RNAmRNA duplex. This wobble base pairing expands the range of potential targets for a specific siRNA.

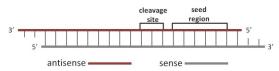


Figure 1: Structure of an siRNA: 21 bp RNA duplex with 2 nucleotide 3' overhang on each strand, the two strands are called antisense or active or guide strand and sense or inactive or star strand, respectively, the first 2 - 8 bases of the antisense strand are called seed region and at bases 8 - 10 of the antisense siRNA strand is the cleavage site.

Anderson et al., calculated the frequencies at which the seed hexamers appear in the 3'UTR transcriptome and called this the seed complementarity frequency (SCF) (Anderson et al., 2008). They discovered that siRNAs with a low SCF also have a low probability of generating an offtarget effect. Finally, Ui-Tei et al. found that the seed-dependent off-target effect is highly correlated with the thermodynamic stability in the duplex formed between the seed region of the siRNA guide strand and its target mRNA (Ui-Tei et al., 2008). Off-target effects seem to occur if there exists a high thermodynamic stability in the 5' region caused for example through a high G/C content (Lin et al., 2005). This leads to the conclusion that it is not the absolute number of mismatches but probably the overall stability of the siRNA-mRNA duplex what determines the success of a silencing event.

In order to predict off-target effects, a number of methods or algorithms can be applied. For example, the Basic Local Alignment Search Tool (BLAST) (Altschul et al., 1990) is adopted to find nearly exact homologies. Although BLAST is an excellent tool for broad sequence alignments, it falls short in its ability to accurately predict small local homologies. Other bioinformatics tools (Alemán et al., 2007; Lin et al. 2005), which don't have this shortcoming, try to predict interactions between siRNAs and mRNAs. But unfortunately, these sequence-based prediction tools frequently don't consider specific off-target parameters like: target site location, 3' UTR conserved regions, design specificity. Here, we describe a novel method and a software environment, supporting the analysis of potential off-target effects for every siRNA of interest. This environment enables researchers to determine potential off-target effects in high throughput siRNA experimental results.


2 METHODS

2.1 Concept for a Bioinformatics Analysis of Off-target Effects

Available sequence analysis tools fail to reliably predict off-target effects for siRNA sequences. Building upon current understanding for the occurrence of off-target effects, a new modular analytic process is introduced here. This process can be specifically adapted to a variety of options in results interpretation to identify potential off-target genes for every siRNA of interest. In the next subsection, different scenarios for a meaningful application of such an off-target analysis are elaborated.

To verify the results of an RNAi screen that relied on e.g. 4 different siRNAs per target the screening results are evaluated with respect to how many of the 4 siRNA per target gave rise to a phenotype. If all four siRNAs show an effect of similar magnitude, one can reasonably be sure that the downregulation of the intended target gene had worked. However, most often, not all siRNAs for one target yield a similar phenotype, and frequently, the 4 siRNAs show a graded response in the respective assay and sometimes only one or two siRNAs show an effect, whereas the others don't show any effect. Very often 3 out 4 siRNAs are also consider as a strong candidate. By performing the off-target analysis, one can determine whether for such siRNA there exists such a complementarity with a top hit or not.

Table 1: Cause for sequence-dependent off-target effects.



2.2 The Analytic Process

Potential off-target effects are predicted based on sequence complementarity regions between siRNAs and mRNAs. For flexibility and extensibility reasons, the process is composed as a set of steps, which must be performed in sequence to get to an effective analysis (see Figure 2).

After selecting the potential off-target siRNAs, the next step is to find homologies between these siRNAs and all mRNAs. This concept contains many variants for such a complementarity search using different algorithms to perform a sequence alignment between siRNA and mRNA. A detailed description of the different complementarity search strategies is given in the next subsection.

The resulting list of a complementarity search can be too long to find the important results just by visual inspection. Therefore the next step is to filter this list to reduce its size to meaningful results (see section filter options).

2.2.1 Complementarity Search

In this analysis step, it can be determined if there exists a complementary region between the selected siRNA sequences and the mRNAs. Many different sequence alignment algorithms are available to perform such a complementarity search, but they are not optimal for the purpose of this process step by default. Therefore, three different strategies for the use of these algorithms have been developed to find nearly exact complementary regions as well as small local complementarities (see also Figure 2).

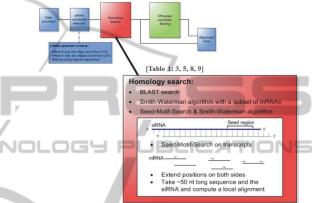


Figure 2: General structure of the concept for analysing screening results of off-target effects. Three variants for a complementarity search to find potential off-target effects, which correspond to type of off-targets in Table1: lines 3, 5, 8, 9.

2.2.2 BLAST Search

The Basic Local Alignment Search Tool (BLAST) (Altschul et al., 1990) is one of the most popular algorithms for complementarity search and can be applied to find nearly identical gene regions for a specific siRNA sequence. Unfortunately, the BLAST algorithm is not applicable to find all potential off-target candidates, because genes with only partial complementarity will be missing. A complementarity between the seed region (positions 2-7 on the antisense strand) of the siRNA and the mRNA sequence might be sufficient to cause offtarget effects. But initially, BLAST looks for continuous matches that are at least 7 nt long and thus would overlook genes with only a seed region complementarity (Table 1: lines 2 and 3). Despite this disadvantage, BLAST is an effective tool to find out immediately if obvious off-target genes exist with a nearly identical nucleotide sequence to the siRNA (Table 1: line 1).

In contrast to BLAST, other local alignment

algorithms can find small partial complementarities between siRNA and mRNA sequences. Therefore, the developed concept offers, besides the BLAST search, two different alternatives of building a local alignment without getting into the runtime problem.

2.2.3 Smith-Waterman Algorithm

The Smith-Waterman algorithm is an accurate algorithm used to build local alignments between two sequences (Smith and Waterman, 1981). Since its use with all mRNAs from the database is not practicable, a feasible alternative is to limit the number of mRNAs to approximately 200. The set of 200 mRNAs are mRNAs that have highest alignment score with the siRNA. On a Windows 7 system (two Intel Xeon Quad-core 2.00 GHz CPUs, 16 GB RAM), the analysis of a 20 genes (4 oligonucleotides) library constructs took about 1 hour. By reducing the number of sequences it is possible to perform a local alignment for all the siRNAs.

2.2.4 Seed-Motif-Search Combined with the Smith-Waterman Algorithm

Because of the mentioned runtime problem when performing a local alignment with the Smith-Waterman algorithm, a third variant to search for complementarity is introduced here. In this variant, an initial step reduces the length of the mRNA sequences to enable the use of a local alignment algorithm. This reduction is made because the seed region of the siRNA seems to play a significant role in causing off-target effects. At the beginning, all occurrences of the seed motif of every siRNA are localized in the genes (see Figure 3). After detecting this small region, a sequence of ~50 nt around this seed motif is cut out in the mRNA. Thus, as a result of this first step, a huge number of sequences of ~ 50 nt in length are obtained containing the seed region of each siRNA. Due to the small length of the sequences it is now possible to perform a local alignment with the Smith-Waterman algorithm.

2.2.5 Filter Options

The result of the complementarity search is a list of potential off-target candidates. This list can be very large including many false positives. To reduce its size and to get only the most probable off-target candidates, a great number of filtering options are provided. The following filter options present a central part of the analysis concept (see also Figure 3): • Threshold filter: Only alignments that are higher or lower than a specific threshold alignment score

• Position of matches in the alignment: The positions at which the alignment should contain a match can be specified with this filter. It can be used, for example, to show only alignments matching at position 9-11 in the siRNA sequence, because this central region seems to play an important role in the occurrence of off-target effects (Table1:line 6). Optionally also a G:U wobble can be tolerated as a match in the alignment (Table 1: line 7).

• Number of matches in the alignment: The total number of matches that should at least occur in the alignment is defined in this filter (Table 1:line 8).

• Length of a continuous match in the alignment: With this filter, the length of a continuous match can be determined, e.g. the occurrence of a stretch of at least 11 bases in the alignment (Table 1: line 2).

• Location within the mRNA: The location of the alignment within the mRNA is specified in this filter. For off-target it is important that siRNA should match in the 3'UTR of the mRNA (Table 1: line 3).

• Location within the 3' UTR conserved region: The conserved regions within 3' UTRs of human mRNAs are collected from UTRdb (Grillo et al. 2010).

• Multiple complementary regions of a siRNA in one mRNA: Only the results of a siRNA which has multiple complementary regions in the same mRNA are shown (Table 1: line 5).

• Strand selection: This filter extracts complementarities between the gene and either the sense or the antisense strand of the siRNA.

• Specific gene or a list of genes: The list of offtarget candidates can be filtered for one or more genes of interest. Such genes could be for example the known top hits of the screen.

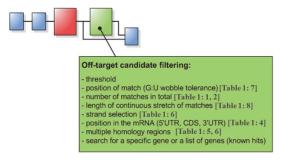


Figure 3: General schema the workflow representing Filtering possibilities for off-target candidates through different options which correspond to type of off-targets in Table 1 ines 1, 2, 4, 5, 6, 7.

Based on this objective, a software toolkit to analyse RNAi screening data for off-target effects has been implemented. This toolkit was integrated into the High Content Data Chain (HCDC) environment, which is an extension of the Konstanz Information Miner (KNIME) platform. The main aim of the implementation was to develop nodes as flexible and user-friendly as possible. Consequently, the software application to analyse off-target effects implemented in HCDC is presented as a set of nodes.

2.3 Workflows - Execution of Individual Analyses

The methods and tools described above in combination with the existing nodes provided from HCDC and KNIME represent the toolkit for creating individual workflows. To demonstrate how an analysis of off-target effects can be performed, an exemplary workflow is shown in Fig. 4. Node settings used for this workflow are described on webpage (HCDC).

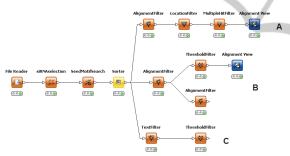


Figure 4: Filter combinations in a workflow to analyze off-target effects.

The filtering steps are of great importance in the analytic process, because they help to remove false positives from the output table and to find the most probable off-target genes. As mentioned before, the filter nodes can be used and combined completely flexibly. This is demonstrated in Figure 4 showing three sample workflows for performing meaningful filtering.

It has been reported that siRNAs can cause offtarget effects because of their miRNA-like behaviour (Doench et al., 2003). This means that there is a seed region complementarity with the 3'UTR of the mRNA. The effect could be amplified if this complementary region occurs multiple times in the 3' end of the mRNA. To filter for these offtarget effects, the filter nodes shown in variant A of Figure 4 can be connected. The Alignment Filter gets the results which show a stretch of matches at

the seed region (positions 13-18). Afterwards, the Location Filter reduces the table to those alignments located in the 3'UTR of the mRNA, and finally the Multiple Hit Filter shows only the results where a siRNA has at least 2 complementary regions in an mRNA. This example demonstrates the advantage of the workflow environment. The filtered output tables are always available for each node enabling the user to compare the results after each filtering step. Variant B in Figure 4 shows that also combinations of the same type of filtering node are allowed. The first Alignment Filter, for example, only displays the alignments, which contain a match at the positions 9-11 and 13-18. Additionally, the second Alignment Filter node reduces this output table to those alignments having at least 11 matches in total. As a last example, a very common filter combination to analyse off-target effects is shown in variant C of Figure 4. Off-target effects triggered by a complementary region with a top hit gene of the screen are normally of great interest. The occurrence of such off-target effects would explain unexpected phenomena in screening results. Therefore, the Text Filter node can be used with a list of top hit gene symbols so that only siRNA results showing a complementary region with a top hit are included in the output table afterwards. However, not all of these results are correct off-target candidates and further filtering nodes have to be applied to get the most probable ones.

3 RESULTS

For the purpose of validating the new toolkit and showing its usability in actual research projects, it has been applied to experimental data from High Content Screenings technology. The first dataset used for validation is a RNAi screen for components involved in ribosome biogenesis. Ribosomes are macromolecular complexes that synthesize proteins. Ribosomes are composed of a small and a large subunit, which both consist of ribosomal proteins and RNA. In eukaryotes, the biogenesis of these subunits is a complex multistep process including the assembly of different components into the subunits in the nucleolus, the export of these precursors to the cytoplasm, and final cytoplasmic maturation steps. In this project, the biogenesis of the small ribosomal subunit (40S subunit) was studied in human cells by performing a genomewide siRNA screen. The Rps2-YFP assay used (Wild et al., 2010) enables the visual detection of nuclear 40S maturation defects upon depletion of a Table 2: First test set applied to the Seed-Motif-Search Node (default parameters), the Alignment filter (matches at position 5-18) and the Threshold Filter (-94). The first 4 columns describe: 1- gene name, 2- GeneID, 3- RefSeq, 4- gene description. The last 3 columns provide the alignment score of siRNA and mRNA and the position of the alignment on the mRNA.

Gene Name	Gene	RefSeq	Gene Description	Sure.	Pos. mRNA	Pos. siRNA
ZNF673	641339	NM_001146291	Homo sapiens zinc finger family member 674 (ZNF674), transcriptvariant 2, mRNA.	90	1-18	1730-1747
ZNF673	641339	NM_001039891	Homo sapiens zinc finger family member 674 (ZNF674), transcriptvariant 1, mRNA.	90	1-18	1748-1765
ZNF673	641339	NM_001146291	Homo sapiens zinc finger family member 674 (ZNF674), transcriptvariant 2, mRNA.	86	1-19	1898-1916
ZNF673	641339	NM_001039891	Homo sapiens zinc finger family member 674 (ZNF674), transcriptvariant 1, mRNA.	86	1-19	1916-1934
ZNF673	7569	NM_006962	Homo sapiens zinc finger protein 182 (ZNF182), transcript variant 1,mRNA.	75	5-19	1502-1516
ZNF673	7569	NM_001007088	Homo sapiens zinc finger protein 182 (ZNF182), transcript variant 2,mRNA.	75	5-19	1408-1422
IPO4	494470	NM_152470	Homo sapiens ring finger protein 165 (RNF165), mRNA.	80	3-18	3536-3551
C10orf95	221424	NM_001012974	Homo sapiens chromosome 6 open reading frame 154 (C6orf 154), mRNA.	80	4-19	1725-1740
C10orf95	6522	NM_003040	Homo sapiens solute carrier family 4, anion exchanger, member 2(erythrocyte membrane protein band 3-like 1) (SLC4A2)	71	3-18	1160-1175
TPD52L2	26289	NM_012093	Homo sapiens adenylate kinase 5 (AK5), transcript variant 2, mRNA.	70	5-18	3800-3813
TPD52L2	26289	NM_174858	Homo sapiens adenylate kinase 5 (AK5), transcript variant 1, mRNA.	70	5-18	3109-3122
DTNBP1	6188	NM_001005	Homo sapiens ribosomal protein S3 (RPS3), mRNA.	76	2-18	76-92
DTNBP1	54471	NM_019008	Homo sapiens Smith-Magenis syndrome chromosome region, candidate7-like (SMCR7L), mRNA.	70	5-18	2380-2393

protein by RNAi. As a numerical readout, a hit rate was determined for each siRNA, measuring the amount of cells displaying ribosome synthesis defects. In total, 17632 genes and 5318 predicted genes where each gene is target by four oligos.

In a first step, 13 siRNAs of the first dataset were selected such that one siRNA has a hit rate > 0.9, while the other three siRNAs targeting this gene have a hit rate < 0.03. Applying these criteria yields many genes, which constitute potential off-target hits. Less stringent filtering criteria may be applied to get a longer list of potential off-target hits. However, for the purpose of this software validation analysis, it seems beneficial to visualize the offtarget analysis of a small set of genes. To find complementary regions between the siRNAs (targeting the selected genes) and all human mRNAs, the Seed-Motif-Search is used. Since the resulting list has a size of 477968 rows, a large number of filter combinations is applied afterwards to reduce its size and to detect the most probable offtarget candidates for an siRNA. Depending on the combination of different filter nodes the possible off-target genes vary considerably. An example of a strict filtering is the use of the Alignment Filter which allows only alignments containing matches at position 5-18. The output of this node is shown in Table 2.

All obtained potential off-target genes seem to be good off-target candidates since they show a high percentage of complementarity with the respective siRNA.

For one gene (DTNBP1) a potential off-target is RPS3, a ribosomal protein required for 40S biogenesis and a top hit in the provided dataset.

Hence, an off-target effect of the siRNA targeting DTNBP1 against RPS3 might explain the high hit rate observed for this siRNA.

There is no fixed score that would give a clear

suggestion for potential off-target. Nevertheless, after several observations and analyses we can suggest that an alignment score above 73 with a match length minimum of 14 nt will predict a potential off-target with a reasonable fidelity.

3.1 Validation

To experimentally test the off-target prediction results (Table 2), we analysed RPS3 levels upon RNAi against DTNBP1. Using the same readout as in the screen (nuclear accumulation of Rps2-YFP), we tested all 4 siRNAs against DTNBP1 present in the genome-wide screen. Additionally, we measured RPS3 levels by Western blotting (Figure 5). As observed in the genome-wide screen, si-DTNBP-2 treatment leads to 40S biogenesis defects comparable to si-RPS3 treatment. In contrast, the other siRNAs against DTNBP1 cause no 40S biogenesis defect (comparable to untreated and sicontrol sample). Importantly, RPS3 levels were significantly reduced upon si-DTNBP1-2 treatment, but unaffected by the other siRNAs against DTNBP1. Therefore, the high hit rate of si-DTNBP1-2 is likely caused by RPS3 depletion and hence, as predicted, an off-target effect.

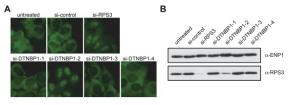


Figure 5: Experimental verification of predicted off-target effect.

A HeLa Rps2-YFP cells were treated with indicated siRNAs according to Wild et al. Images were taken with epi-fluorescence microscopy.

B Protein levels of RPS3 and ENP1 (as a loading control) derived from experiment shown in A were detected by Western blotting. Note that si-DTNBP1-2 reduces RPS3 levels.

4 CONCLUSIONS

The major objective of this paper was to describe a new algorithm and software toolkit to analyse offtarget effects in RNAi screening data.

The test and validation phase has proven that the software already provides a powerful and flexible toolkit for analysing off-target effects. Testing and validating the toolkit with an actual high content dataset revealed that the workflow environment is suitable for off-target analysis. The analyses of the given dataset show that the environment allows for a dynamic workflow adaption based on intermediate results, e.g. by supplemental Text Filter integration. In addition to the flexible workflow creation facility, the individual configuration options of a single node 📉 Grillo, G., Turi, A., Licciulli, F., Mignone, F., Liuni, S., are also advantageous. All in all, the software environment with its flexibility turns out to be very suitable to analyse off-target effects in RNAi screening data. An important aspect is the reliability of the results obtained in the analysis process. In this case the results seem to be reasonable and correct. We would like emphasize that our predictions neither include the effects of siRNA concentration nor do they attempt to account for the siRNA pool constructs. It is clear that both these effects are of critical practical consequence and that а computational model supporting them is desirable. At the moment, however, there is insufficient published data on the efficacies of pools to be able to construct a high-confidence model of pool effects.

REFERENCES

- Alemán, L. M., Doench, J. G. and Sharp, P. A., 2007. Comparison of sirna-induced off-target rna and protein effects. RNA, 13(3):385-95.
- Altschul, S. F., Gish, W., Miller, W., Myers, E. W and Lipman, D. J., 1990. Basic local alignment search tool. J Mol Biol. 215(3):403-10.
- Amarzguioui, M., Holen, T., Babaie, E. and Prydz, H. 2003. Tolerance for mutations and chemical modifications in a sirna. Nucleic Acids Res, 31(2):589-95.
- Anderson, E. M., Birmingham, A., Baskerville, S., Reynolds, A., Maksimova, E., Leake, D., Fedorov, Y., Karpilow, J. and Khvorova, A., 2008. Experimental

validation of the importance of seed complement frequency to sirna specificity. RNA, 14(5):853-61.

- Birmingham, A., Anderson, E. M., Reynolds, A., Ilsley-Tyree, D., Leake, D., Fedorov, Y., Baskerville, S., Maksimova, E., Robinson, K., Karpilow, J., Marshall, W.S and Khvorova, A., 2006. 3' utr seed matches, but not overall identity, are associated with rnai offtargets. Nat Methods, 3(3):199-204.
- Doench, J. G., Petersen, C. P. and Sharp, P. A., 2003. Sirnas can function as mirnas. Genes Dev, 17(4):438-42.
- Elbashir, S. M, Martinez, J., Patkaniowska, A., Lendeckel, W. and Tuschl, T., 2001. Functional anatomy of sirnas for mediating efficient rnai in drosophila melanogaster embryo lysate. EMBO J, 20(23):6877-88.
- Fedorov, Y., King, A., Anderson, E. M., Karpilow, J., Ilsley, D., Marshall, W. S. and Khvorova, A., 2005. Different delivery methods-different expression profiles. Nat Methods, 2(4):241.
- Fedorov, Y., Anderson, E. M, Birmingham, A., Reynolds, A., Karpilow, J., Robinson, K., Leake, D., Marshall, W.S. and Khvorova, A., 2006. Off-target effects by sirna can induce toxic phenotype. RNA, 12(7):1188-96
- Banfi, S., Gennarino, V. A., Horner, D. S., Pavesi, G., Picardi, E., Pesole, G., 2010. UTRdb and UTRsite (RELEASE 2010): a collection of sequences and regulatory motifs of the untranslated regions of eukaryotic mRNAs. Nucleic Acids Res., 38, 75-80.
- Hannon, H. J., 2002. Rna interference. Nature, 418(6894):244-51, July.
- Haley, B. and Zamore, P. D., 2004. Kinetic analysis of the rnai enzyme complex. Nat Struct Mol Biol, 11(7):599-606.
- HCDC bioinformatics web module: page. [http://hcdc.ethz.ch/index.php?view=article&id=25]
- Jackson, A. L, Burchard, J., Leake, D., Reynolds, A., Schelter, J., Guo, J., Johnson, J. M., Lim, L., Karpilow, J., Nichols, K., Marshall, W. S., Khvorova, A. and Linsley, P. S., 2006. Position-specific chemical modification of sirnas reduces "off-target" transcript silencing. RNA, 12(7):1197-205.
- Jackson, A. L., Burchard, J., Schelter, J., Chau, B. N., Cleary, M., Lim, L. and Linsley, P. S., 2006. Widespread sirna "off-target" transcript silencing mediated by seed region sequence complementarity. RNA, 12(7):1179-87.
- Jackson, A. L., Bartz, S. R., Schelter, J., Kobayashi, S. V., Burchard, J., Mao, M., Li, B., Cavet, G. and Linsley, P. S., 2003. Expression profiling reveals off-target gene regulation by rnai. Nat Biotechnol, 21(6):635-7.
- Lewis, B. P., Burge, C. B. and Bartel, D. P., 2005. Conserved seed pairing, often flanked by adenosines, indicates that thousands of human genes are microrna targets. Cell, 120(1):15-20.
- Lin, X., Ruan, X., Anderson, M. G., McDowell, J. A., Kroeger, P. E., Fesik, S. W. and Shen, Y., 2005. Sirnamediated off-target gene silencing triggered by a 7 nt complementation. Nucleic Acids Res, 33(14):4527-35.

IGY PUBLICATIONS

- Saxena, S., Jónsson, Z.O. and Dutta, A. 2003. Small rnas with imperfect match to endogenous mrna repress translation. implications for off-target activity of small inhibitory rna in mammalian cells. *J Biol Chem*, 278(45):44312–9.
- Semizarov, D., Frost, L., Sarthy, A., Kroeger, P.A, Halbert, D. N. and Fesik, S. W., 2005. Specificity of short interfering rna determined through gene expression signatures. *Proc Natl Acad Sci U S A*, 100(11):6347–52.
- Smith, T. F. and Waterman, M. S., 1981. Identification of common molecular subsequences. J Mol Biol, 147(1):195–7.
- Ui-Tei, K., Naito, Y., Nishi, K., Juni, A. and Saigo, K., 2008. Thermodynamic stability and watson-crick base pairing in the seed duplex are major determinants of the efficiency of the sirna-based off-target effect. *Nucleic Acids Res*, 36(22):7100–9.
 Wild, T., Horvath, P., Wyler, E., Widmann, B.,
- Wild, T., Horvath, P., Wyler, E., Widmann, B., Badertscher, L., Zemp, I., Kozak, K., Csusc, G., Lund, E., Kutay, U., (2010) A protein inventory of human ribosome biogenesis reveals an essential function of Exportin 5 in 60S subunit export. *PLoS Biol*, 8:e1000522.