Secure Endpoint Device Agent Architecture

Kevin Foltz and William R. Simpson

Institute for Defense Analyses, 4850 Mark Center Drive, Alexandria, VA 22311, U.S.A.

- Keywords: Enterprise, Software Agent, System Design, Confidentiality, Integrity, Application Security, Endto-end Encryption, Mobile Device Management, Host based Security.
- Abstract: Software agents are installed on endpoint devices to monitor local activity, prevent harmful behavior, allow remote management, and report back to the enterprise. The challenge in this environment is the security of the agents and their communication with the enterprise. This work presents an agent architecture that operates within a high-security Enterprise Level Security (ELS) architecture that preserves end-to-end integrity, encryption, and accountability. This architecture uses secure hardware for sensitive key operations and device attestation. Software agents leverage this hardware security to provide services consistent with the ELS framework. This enables an enterprise to manage and secure all endpoint device agents and their communications with other enterprises.

1 INTRODUCTION

Defending an enterprise and its information against external attacks has moved from the central network to the edge devices. Network monitoring provides a centralized approach where all communications can be intercepted, recorded, analysed for malicious intent, and modified as needed. However, this is complicated by current threats and operational practices.

Widespread encrypted hypertext transfer protocol (HTTPS) traffic requires a network scanner to act as a central point of decryption. This can be accomplished by sharing server private keys with network appliances on the wire, but such an approach violates end-to-end security by breaking every secure connection within the enterprise. In addition, these network appliances provide central points of attack that enable access to all traffic and allow an attacker to impersonate any entity within the enterprise. Such a network-based approach has critical security flaws.

Moving the defense to the edge of the network offers several advantages. There is no need to break end-to-end secure connections. There is no central point of attack that can compromise all connections and impersonate any entity. The defense tools can operate at the endpoint to detect malicious behaviour as it happens and directly respond instead of trying to predict it before it happens based on network traffic and then trying to respond remotely after the damage is done.

The edge defense model does have some drawbacks. The distributed nature of the defense introduces the challenge of coordination and correlation of data. End-to-end security requires new approaches to decrypt data for analysis. Also, software agents at the endpoints, which are often lightweight applications, must perform secure operations and initiate secure communication channels.

This paper presents a method for enabling distributed endpoint-based defense while preserving end-to-end integrity, encryption, and authentication of communications across the enterprise. This agent architecture is part of a larger effort to secure information sharing for the United States Air Force (Foltz and Simpson, 2017).

2 RELATED WORK

Network monitoring can provide important insights about lower layer resources and communications, but with widespread HTTPS and similar protocols it does not have access to the higher layer content. Web application firewalls (WAFs) attempt to bridge this gap by decrypting content for the server, analysing and modifying it for security, and passing the clean content to the server. The WAF may even open files and execute code to determine if certain content presents a danger to the receiver. This approach catches many attacks that network monitoring and pattern-based detection miss, but it breaks the end-toend security model, introduces latency in communications, and does not stop all attacks.

Endpoint agent architecture design has seen some work with varying goals. (Wang, et al., 2003) describe an agent architecture that preserves battery life of mobile devices. (Assink, 2016) describes the potential benefits of using agents for Internet of Things (IoT) applications. (Berkovits, et al., 1998.) and (Varadharajan and Foster, 2003) examine security of agents that migrate between different hosts. (Liu and Wang, 2003) describe a secure agent architecture for sensor networks. (Šimo et al., 2009) describe a secure agent architecture for mobile agents. It has similar security goals, but unlike our work its agents operate with their own software-based private keys, and the agent code itself must be carefully protected.

There is a lot of work in the area of mobile agent computing, where agents move from device to device. However, our interest is in monitoring the device itself using agents, not doing computations that move agents across devices.

3 RESEARCH METHODS

This work uses as a starting point the Enterprise Level Security (ELS) model. ELS is designed for high assurance information systems subject to constant sophisticated attacks (Trias, et al., 2016). It then addresses the challenge of integrating endpoint device agents into such an architecture while adhering to and working with the existing ELS concepts, components, and protocols. This section provides an overview of ELS and the integration challenges for agent-based security.

3.1 ELS Overview

The core of ELS is identity management and access control. The goal is to uniquely identify every entity in the enterprise, human and non-human, and use these identities with strong authentication methods to initiate communication. For interactions where data or services are requested access is determined by data providers using rules based on attributes stored in an Enterprise Attribute System (EAS).

The data owner or service provider is part of the enterprise and is responsible for setting access rules. This preserves some degree of autonomy for the data owners and supports scalability through its distributed architecture. These rules are compared against attributes collected from across the enterprise to compute which entities have access to which resources. This information is provided on-demand to requesters in the form of a secure access token. Requesters must authenticate to the token server to receive an access token, and this token is time-limited and tied to the requester's identity and the target resource.

Requesters then authenticate to the target resource and provide the token for access. The token is checked for validity using a server handler. This handler code is provided by the enterprise to all entities using access controls, and it parses the token and conducts security checks in a standardized way. A token that is valid and contains the proper identity and access information provides a requester access to data or services at the provider.

3.2 ELS Standards and Protocols

ELS starts with high level goals and design philosophies, which are successively refined into specific methods and implementation details for the core security functions (Foltz and Simpson, 2016b).

For identity, each entity is issued an X.509 certificate that is tied to a public/private key pair. The distinguished name (DN) in the certificate is used as a unique identifier for each entity in the enterprise. These X.509 certificates are signed by a CA that is part of a public key infrastructure (PKI). This PKI includes root CAs, issuing CAs, OCSP responders for validity checks, and CRLs for offline use. All entities are vetted thoroughly before they are assigned a certificate and key pair. All private keys are stored in hardware to prevent duplication and to provide accountability.

Communication uses transport layer security (TLS) with HTTPS as well as other protocols that integrate TLS, such as secure lightweight directory access protocol (LDAPS). The PKI credentials are used within TLS to provide a secure, authenticated communication channel for entities within the enterprise.

The access token is formatted according to the security assertion markup language (SAML) version 2.0. This provides fields for the identity, attribute values, validity time window, target resource, and digital signature. It also provides the option for encryption of tokens, as well as other security options. The SAML standard allows many options, but the tokens allowed in ELS are restricted to access tokens of a particular form, which differs from many

non-ELS implementations where SAML tokens are used primarily for single sign on (SSO).

The standards mentioned here, including PKI, TLS, and SAML, are not fundamental to the ELS concepts, but they are the currently adopted implementation choices, so integration with ELS must use these particular choices in addition to conforming to the overall architectural goals.

3.3 Agent Security Challenges

The ELS model starts with the premise that security is between endpoints. However, in reality endpoints are one of the most vulnerable areas of any information system. As a result, ELS requires strong guarantees that the endpoints have not been compromised. For example, a stolen smart card credential compromises an individual, but such a problem is often quickly reported by the person who lost the credential. However, a compromised device can monitor user activity and act as the user surreptitiously over long periods of time with no obvious signs to the user. A systematic approach is required to monitor devices for such compromise and malicious behavior.

In addition, the ELS infrastructure includes other types of agents, such as logging and monitoring agents and endpoint device management agents.

The primary challenges for agents in a secure environment are:

- Establishing secure agent communication with external entities
 - Tying agent communication to its host device

The first challenge requires that all endpoints use the same ELS methods to communicate whether they are a person, server, or other active entity in the enterprise. The agent, as the initiator of communication with a central server, gateway, or collection system, qualifies as such an active entity. It must be secured at a level comparable to a user with a hardware-based PKI credential. This is challenging because agents operate differently than normal users or other active entities.

The second challenge relates to the separate methods of authenticating endpoint requesters and the devices themselves. Users, for example, can use smart cards, and servers can use hardware security modules (HSMs) to authenticate from different underlying hardware platforms or even virtual machines. However, hardware authentication must be through a different means, as it must be tied to the hardware platform itself. The challenge for agents is to tie the agent to its digital identity, and then tie its digital identity to a hardware-based device identity.

4 RESULTS

Sections 4.1 through 4.5 describe the approach for the different agents that both use ELS and expand ELS services to address enterprise needs.

4.1 Mobile Device Management Agents

With the move from desktops and laptops to mobile devices like phones and tablets, the edge of the enterprise has changed. Gone are the days where employees log in from an enterprise machine in an enterprise building on an enterprise network. Current users can come from personal mobile devices in public spaces through a commercial cellular network. This motivates our first use case of endpoint device management. These endpoints include mobile devices as well as more traditional laptops, desktops, and servers. Agents for device management must have a software component for the agent code, but they must also leverage a hardware key store on the device. Unlike ELS authentication, where the keys are tied to the user or other entity using the device, agent authentication must be tied to the device hardware.

Such an agent need not have any security itself for authentication. In fact, as a software element the agent should not have any security information, because such information could be easily duplicated or extracted. The agent is similar to a web browser on a desktop. The browser does not itself authenticate to servers. It provides the means for a user to authenticate and request or provide content. The agent is similar in nature. It relies on existing device keys and certificates to authenticate and communicate securely. The source of the agent keys must be the device hardware, not a portable or external key store, because such agents speak for the device itself, not some other entity like a person or server that can migrate from device to device.

This introduces some complications. First, the agent is a piece of software that is separate from its hardware-based keys. Hence, any agent, real or malicious, that gains access to the real agent's keys can act as a real agent. There are a number of attacks possible between a software instance and the hardware keys it uses. This is similar to the challenge of securing keys in the cloud, which has a similar key and software separation issue. The agent, and endpoint security in general, must rely on the device to monitor itself, including the software on it, because the agent cannot be trusted by itself.

Secure key storage and use (SKSU) on a device, such as a TPM, has the capability to perform

attestations, and such an attestation is required to ensure that the device is running the proper agent and other software. The attestation is a report that lists the state of hardware and software on the device and provides a signature using a key associated with the particular SKSU module on the device. The SKSU hardware module serves as the root of trust for all device-based communications, as indicated in Figure 1. The SKSU must itself be trusted as a starting point, and from there security for the device and its software functionality can be secured using attestation reports.

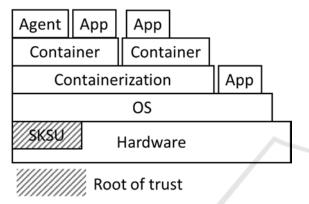


Figure 1: Using the hardware based SKSU as a root of trust for the device.

The attestation report must cover the hardware, operating system, any virtualization or containerization, and the applications and agents installed on the device. In order for an agent to communicate securely, it must first produce an attestation report that shows that at the current time the device is running as intended with no malicious entities or configuration modifications. Typically this is implemented as a white list of approved software.

The agent invokes the TPM to produce an attestation report with the required parameters. In Figure 2, the elements covered by the attestation report are highlighted. They include the full set of components that can affect the agent, which is running as an app in a container in this case. In this case, the containerization and containers are trusted to isolate the apps within their containers sufficiently well that any other apps or containers are allowed to operate on the device. Other apps outside the container need not be validated, and other containers need not be validated. This might be the case for a phone with separate work and personal spaces. However, if the containerization or containers had known vulnerabilities or insufficient protections and isolation capabilities, then the attestation report would have to cover the other components as well. In general, the attestation report must cover all elements

of the device and its software that could negatively affect the agent's ability to securely communicate with an external entity.

The trust starts at the bottom with hardware and works its way up the stack. The SKSU validates that the device hardware is operating correctly. It then validates that the operating system is correct. This may include such checks as whether the OS is "rooted," which version is installed, and whether the software is installed properly, such as checking a hash of the executable against a known value. The containerization and applications, including the agent itself, can then be validated in a similar manner.

With a trusted SKSU, and a valid agent running with other valid applications in a valid container in a valid containerization method on a valid operating system on valid hardware, a high degree of trust can be established in the agent functionality. In particular, a high degree of trust can be established that a private key operation for the agent was actually initiated by the agent itself. This is required because there is no external method, such as a PIN or biometric information, to validate the agent's request at the SKSU itself. The SKSU, in combination with the full validated software stack is required to secure the private key use by the agent. Without such validation it may be possible for another entity to use the key, which would prevent proper authentication of the agent to the central server.

The agent, with its attestation report, communicates with the external entity, which is often an aggregation point for many device agents. After authentication, the agent may send a SAML token to the external endpoint for access, in accordance with standard ELS rules for access. A simpler alternative is to have the agent use identity-based authentication. In this case, the server maintains an access control list (ACL) of the known deployed device agents. This reduces the need for a SAML token, but eliminates the efficiency that ELS provides for managing access control rules for large groups.

The external entity must be configured to expect and then validate an attestation report for an agent request. The agent's credential is stored on the TPM or other SKSU module. Such a credential alone is not sufficient for ELS authentication, because rogue software may have compromised the device and used the agent key. To secure against this attack the attestation report validates that the proper software is installed and running at the time of the communication with the agent.

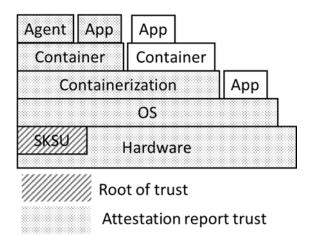


Figure 2: Extending trust to other hardware and software using a trusted attestation report.

The SKSU module itself may be compromised, which would allow an attacker to generate valid attestation reports for a compromised device. This is addressed by choosing hardware devices that protect against such attacks. Such hardware is becoming a standard part of mobile phones, and keys generated on such devices are very difficult to extract. (Apple, 2018) (Trusted Computing Group, 2016).

The full secure communication sequence from agent to external entity is shown in Figure 3. The steps are as follows:

- 1) The agent requests an attestation report from the SKSU module.
- 2) The SKSU module validates the hardware.
- 3) The SKSU module validates the operating system version, configuration, and hash.
- The SKSU module validates the containerization mechanism or other isolation mechanism(s), if applicable.
- 5) The SKSU module validates the container or other isolation unit where the agent is located, if applicable.
- 6) The SKSU validates other applications in the same container as the agent.
- 7) The SKSU validates the agent itself.
- 8) The SKSU provides the attestation report to the agent.
- 9) The agent initiates a secure connection to the external entity and validates the external entity credentials.
- 10) The external entity requests authentication of the agent.
- 11) The agent requests a private key operation for the agent key stored in the SKSU.
- 12) The SKSU returns the results of the private key operation.

13) The agent uses the private key operation to authenticate to the external entity and provides the attestation report through the secure connection.

The external entity must validate that the attestation report has a valid signature from a trusted source and the items listed for the device conform to a valid configuration of the device. At this point the agent has successfully authenticated to the external entity using the device key in the SKSU and leveraging the SKSU and its internal key as a root of trust.

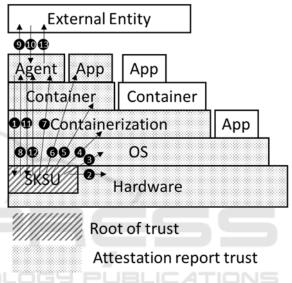


Figure 3: Agent communication security flows.

The external entity may then request an access token or it may check the identity of the agent against an ACL for authorization. This process proceeds similar to normal ELS SAML requests. The only difference is that authentication to the token server also uses the flows above to use the SKSU and its attestation report for authentication.

4.2 Monitoring Agents

In addition to device management agents, ELS requires agents for monitoring of endpoint devices. With end-to-end security, it is not possible to directly monitor the content of communication between endpoints. This information must be collected from the endpoints using agents. These agents operate on servers as well as user devices. The monitoring agents watch for potentially malicious inputs and outputs, much like a network-based monitoring system does. However, the monitoring agents only process a single device's communications. This can help performance

by distributing the load across all enterprise devices. However, some data must be shared with a central entity to enable cross-device correlations. The agent is responsible for communicating with the central aggregator and sending relevant data periodically or upon request. The agent also responds to configuration changes pushed from the central aggregator in response to changing monitoring needs.

The monitoring agents process security sensitive information related to device, operating system, or application anomalies and compromises, and they initiate the transmission of this as active entities, so they must be authenticated much like the endpoint device management agents. The monitoring agent keys are stored in the TPM and used to initiate TLS connections to central servers. The agent authenticates using its key, and this is coupled to an endpoint device management agent's attestation report that certifies the operational state of the device. Because monitoring agents and endpoint device management agents are both part of the standard ELS infrastructure, such attestation reports can be shared among the backend servers through a common storage system.

With a TPM attestation report from the endpoint device management system, the device's state is established as "clean." Such a clean device can then be trusted to authenticate and provide proper information from all of the agents covered by the attestation report, including the monitoring agent. The monitoring agent then provides further information about potentially malicious activity on the device itself. This information can include details of malicious operating system configuration changes, such as rooting, or malicious or anomalous application activities, such as accessing or requesting resources that are restricted.

4.3 Log Aggregation Agents

Log aggregation agents periodically assemble the relevant log content from the device, which may include monitoring logs, browser history, key usage, location history, network utilization rates, or other information as configured by the enterprise. They then send this information to an aggregator, which may further aggregate it at the enterprise level. The log information from a single device is packaged as a signed message that can be passed through multiple aggregators without loss of security properties. The intermediate aggregators are not active entities because they do not modify the data packages. They only provide performance benefits, such as load balancing or aggregation of data packets.

Log records can come from the hardware, in which case an attestation report is a natural security measure. They can also come from the operating system, which is often tightly coupled with a SKSU module, and again the attestation report is a natural choice for security. The challenge is application-layer logging, which may not be completely in control of the application that generates it. The operating system, in particular, may interfere with the log file management, make it available to other applications, or directly modify it. The operating system could also act on behalf of the application when requesting logging related activities. Again, the attestation report for the software on the device provides a method to secure against a modified or compromised operating system. The system attestation report combined with the log attestation report provides the needed security for transferring the log record to the central aggregator.

The log aggregator has a unique position. It is a passive entity with respect to the content of the log records. These are signed by the log aggregation agents on individual devices, so such content cannot be modified by the aggregator. However, the aggregator does have an important active role to play in validating the integrity of the signature. The aggregator must validate the attestation report for the device that signed the log record. A bad attestation report implies that the signature cannot be trusted, and the log aggregator is the point where this is checked. The log aggregator signs valid log records and refuses to sign invalid log records. The aggregator serves as an active entity in providing its own validation but a passive entity with respect to the signed log records themselves.

The central aggregator need not be a central point of failure for log record security. Confidentiality is difficult to provide due to the nature of the aggregator, but integrity is often more important for log-related applications. The signatures by the device-based keys and certificates, combined with a validation of their attestation reports, provides a high level of integrity for such records. For aggregation functions, it may be necessary to strip the signatures and use the raw data for further processing. In this case, there is no direct method to validate the processed data, but because all original data is signed, it is possible to independently validate such computations. Thus, the central aggregator is a single point of aggregation, but is not a single point of integrity vulnerability due to the device signatures for individual records.

4.4 Service Desk Agents

Another type of agent is installed for the enterprise service desk. Such an agent provides remote access and capabilities for a service desk person or automated service. The service desk agent provides a higher degree of access than other agents. This is because the service desk operators often need to explore and experiment in order to troubleshoot an issue, which requires privileged access to many functions on the device. The service desk agent, as a highly capable agent, introduces a potentially dangerous interface into the device and a tempting target of attack.

The security goals are slightly different for the service desk agents than other agents. For other agents, the goal is strong validation of what comes out of such agents. For the service desk agent, the goal is strong validation of what goes into the device. It is important to prevent intruders from using the service desk agent as an attack vector into the machine.

The attestation reports collected by the endpoint device management system identify devices that are out of compliance. Agents will fail to authenticate to external servers under these conditions, just as for any other agent. However, a service desk agent on an outof-compliance device can potentially open the door for attackers, so a stronger response is required. Instead of just denying the service desk agent external access, the agent must be locked down or disabled until the device is brought into compliance.

4.5 Import and Mediation Agents

Import agents are used to refresh data in reference stores and mediate their content for compatibility with other information. The agents pull data through a guard for integrity and accuracy checking. Guarded and filtered inputs are aggregated. Because numerous errors and inconsistencies may exist, the guard checks for formatting errors, discrepancies between data bases, incorrect or missing data, illogical data, and other undesirable conditions. Handling of discrepancies from sources depend upon the nature of the discrepancy and corrections may be required before the data can be imported.

Import and mediation agents handle sensitive personal data that is used across the enterprise for security decisions, so they also have special responses beyond a normal agent. Any attestation report anomaly related to the import and mediation agent must lead to failure of authentication and disabling of these agents, much like the service desk agents. However, the data managed by these agents must also be rolled back to a prior known good state, because data modifications made from an import and mediation agent on a non-compliant device could have widespread lasting effects on the entire enterprise.

4.6 Other Agents

The preceding descriptions of agents focused on enterprise agents. These are installed on devices as part of normal enterprise operations in order to conform to enterprise rules for security and functionality. In addition, there may be other application specific agents that are desired for subgroups of the enterprise or individuals within the enterprise. These may or may not have enterprise approval or support.

Such agents can operate like the monitoring or logging agents. They ultimately rely on device hardware key storage, the operating system, and the MDM system to bootstrap the security of their communications. They require an attestation report, a hardware-based authentication key, and possibly an access token, much like any other active entity in the enterprise. The response to an attestation report showing an out-of-compliance device is to prevent such agents from authenticating to external servers.

5 CONCLUSIONS

Moving from a centralized network-based security model to a distributed endpoint-based model provides many benefits for the current enterprise information sharing network dominated by mobile devices. However, under a high assurance enterprise security model the endpoint-based model requires careful planning to preserve existing security properties while adding the additional functionality.

This paper examines the agents that must both secure the enterprise and be secured. Security relies on a hardware-based attestation of the operating state of each device. This can be provided by a software agent, but it must be tied to trusted hardware on the device. The attestation report bootstraps the software agent's actions by ensuring that they are done on a clean device. Other agents use this same bootstrapping process to secure the information they transmit about the device and applications on it. Using such an approach, the end-to-end security between all active endpoints is preserved and existing monitoring capabilities are performed on the devices.

Thus, this provides a way to extend the enterprise footprint onto mobile devices outside the enterprise while maintaining security comparable to internal networks.

This work is part of a body of work for highassurance enterprise computing using web services (Simpson and Foltz, 2016; Foltz and Simpson, 2016a; Foltz and Simpson, 2016c).

6 EXTENSIONS

Other tools or applications that use agents may use the same process to provide secure device-based communication. For example, in addition to a mobile device manager (MDM), it is possible to use a mobile application manager (MAM) from a different vendor. The MAM has a lower level of control due to the restricted operating system interfaces compared to the MDM. However, it would use the same basic communication methods with external servers and internal operating system components and hardware elements.

Many mobile device applications have tight ties to external servers and serve mainly as a user interface to web APIs. Such applications function much like agents because they are lightweight and communicate with a central server. As such, the architecture described in this paper also serves as a blueprint for such applications.

REFERENCES

- Apple, "iOS Security, iOS 12.1", November 2018, https://www.apple.com/business/site/docs/iOS_Securit y_Guide.pdf
- Assink, Alexander, 2016. "The Potential of Agent Architectures", https://dzone.com/articles/thepotential-of-agent-architectures
- Berkovits S., Guttman J.D., Swarup V., 1998. Authentication for Mobile Agents. In: Vigna G. (eds) Mobile Agents and Security. Lecture Notes in Computer Science, vol 1419. Springer, Berlin, Heidelberg.
- Foltz, K. and Simpson, W., 2017. Enterprise Level Security with Homomorphic Encryption. In Proceedings of 19th International Conference on Enterprise Information Systems (ICEIS 2017), Porto, Portugal, April 26–29, 2017.
- Foltz, K. and Simpson, W. R. 2016. "The Virtual Application Data Center." In: Proceedings of Information Security Solutions Europe (ISSE) 2016. Paris, France.
- Foltz, K. and Simpson, W. R. 2016. "Enterprise Level Security – Basic Security Model." In: Proceedings of the 20th World Multi-Conference on Systemics,

Cybernetics and Informatics: WMSCI, Volume I, WMSCI 2016. Orlando, FL.

- Foltz, K. and Simpson, W. R. 2016. "Federation for a Secure Enterprise." In: Proceedings of The Twenty-first International Command and Control Research and Technology Symposium (ICCRTS 2016). London, UK.
- Liu, Z., Y. Wang, 2003. "A Secure Agent Architecture for Sensor Networks", In Proceedings of the International Conference on Artificial Intelligence, IC-AI '03, Las Vegas, Nevada.
- Šimo, Branislav, Zoltán Balogh, Ondrej Habala, Ivana Budinská, Ladislav Hluchý, 2009. "Architecture of the Secure Agent Infrastructure for Management of Crisis Situations", Institute of Informatics, Slovak Academy of Sciences, Dúbravská cesta 9, 845 07 Bratislava, Slovakia, http://www.secricom.eu/images/articles/ UISAV_simo_final.pdf
- Simpson, W. R. 2016. Enterprise Level Security Securing Information Systems in an Uncertain World. Boca Raton, FL: CRC Press, p. 397.
- Trias, Eric D., et al. 2016. "Enterprise Level Security", Proceedings of the 35th MILCOM conference, DOI: 10.1109/MILCOM.2016.7795297 pp. 31-36, http://ieeexplore.ieee.org/document/7795297/.
- Trusted Computing Group, "TPM 2.0 Library Specification", September 29, 2016. https:// trustedcomputinggroup.org/resource/tpm-libraryspecification/
- Varadharajan, V. and Foster, D. World Wide Web, 2003. 6: 93. https://doi.org/10.1023/A:1022360516731
- Wang, Alf Inge, Carl-Fredrik Sørensen and Eva Indal, 2003. "A Mobile Agent Architecture for Heterogeneous Devices." Dept. of Computer and Information Science, Norwegian University of Science and Technology, N-7491 Trondheim, Norway, https:// pdfs.semanticscholar.org/874b/20fbd73f5c598c8032d b0c6c9e5708bc7cec.pdf?_ga=2.107853322.92995789 9.1544120432-1559163387.1544120432