## Comparison among Voice Activity Detection Methods for Korean Elderly Voice

#### JiYeoun Lee

Department of Biomedical Engineering, Jungwon University, Seoul, South Korea

Keywords: Elderly Voice, Auto-correlation Function, Average Magnitude Difference Function, Symmetric Higher

Order Differential Energy Operator, Voice Activity Detection.

Abstract: In the elderly voice, a large amount of noise is generated by physiological changes such as respiration,

vocalization, and resonance according to age. So it provides a cause for performance degradation when operating a fusion healthcare device such as voice recognition, synthesis, and analysis software with elderly voice. Therefore, it is necessary to analyze and research the voice of elderly people so that they can operate various healthcare devices with their voices. This study investigated the voice activity detection algorithm for the elderly voice using the existing symmetric higher order differential energy function. And it is confirmed that it has better performance in detection of voice interval in the elderly voice compared with the autocorrelation function and average magnitude difference function method. The voice activity detection proposed in this paper can be applied to the voice interface for the elderly, thereby improving the accessibility of the elderly to the smart device. Furthermore, it is expected that the performance

improvement and development of various fusion wearable devices for the elderly will be possible.

#### 1 INTRODUCTION

It is estimated that the elderly population over 65 years old exceeded 7.2% in 2000 and entered an aging society. The elderly population in 2018, which exceeds 10% in 2010, is estimated at over 14% (Song, 2012).

Despite the aging society, as shown in Table 1, elderly people currently have poor utilization of smart devices. So most Korean elderly people rarely receive the benefits of smart devices including wearable devices (Kim, 2016).

Table 1: Elderly using smart devices (%).

Age	Utilization	Non- utilization	Total
55- 64	3.9	96.1	100
Over 65 years old	0.7	99.3	100

One of the main reasons for the high entry barriers to smart devices among the elderly is the uncomfortable interface. That is, the voice interface provided by the smart device was developed based on the average voice of the young person and the elderly person. Therefore the voice interface does not work properly with the voice of the elderly (Kim, 2016)

In the old age, the speech speed is slowed down and the number and length of the silence are increased because of the vocal cords change due to the reduced function of the vocal cords, thinning and keratinized epithelial mucosa of the vocal cords, and etc (Kim, 2016). Therefore, the elderly voice can be regarded as one kind of impaired voice distinguished from normal voice. These changes reduce the performance of voice-interface-based convergence devices by causing inaccuracies and noise in speech (Kahane, 1981) and (Lee, 2011). It is necessary to improve the algorithm through the construction of the elderly voice database.

Pitch detection algorithm, which is one of the methods for voice activity detection (VAD), can be variously obtained in time domain, frequency domain, and cepstrum domain (Hong, 2013). Generally, auto-correlation function (ACF), average magnitude difference function (AMDF) and zero crossing rate (ZCR) are used (Iem, 2010). These algorithms are based on the assumption that speech is time-invariant. Among the algorithms that reflect

the time-varying characteristics of speech developed up to now, the symmetric higher order differential energy function (SHODEO) with a symmetric structure is known to show superior frequency estimation performance compared to other methods (Iem, 2010). It will be used as the basis for developing fusion software and devices with elderly voice (Seo, 2015).

## 2 VOICE ACTIVITY DETECTION METHODS

#### 2.1 Auto-Correlation Function (ACF)

ACF is an algorithm that extracts the pitch of a speech signal through a correlation of a specific signal at one time and at another time, and is defined as Eq. (1) (Seo, 2015).

$$D_{ACF}(m) = \frac{1}{N} \sum_{n=0}^{N-1} x(n)x(n+m)$$
 (1)

In the Eq. (1), N is a data length, x(n) is a data value at a specific point n, and x(n + m) is a value from n to m. For example, when the autocorrelation function of the speech interval is analyzed for every 256 frames, a waveform with a maximum peak at 256 frames appears, and the point at which this peak appears is determined as the pitch cycle (Lawfence, 1977).

## 2.2 Average Magnitude Difference Function (AMDF)

AMDF is an algorithm that detects the pitch of a speech signal in the time domain as in the autocorrelation function, and is defined as follows (Abdullah-Al-Mamun, 2019) and (Seo, 2006).

$$D_{AMDF}(m) = \frac{1}{N} \sum_{n=0}^{N-1} |x(n)-x(n+m)|$$
 (2)

In Eq. (2), the signal is used as the input signal of the AMDF as a result of operation between the original speech signal and a windowing function of arbitrary length N (Seo, 2006). In case of AMDF, for example, the minimum peak point of the waveform within the 256 frame range of the speech interval is determined as the pitch cycle (Abdullah-Al-Mamun, 2019) and (Seo, 2006).

# 2.3 Symmetric Higher Order Differential Energy Function (SHODEO)

The instantaneous frequency is defined as the derivative of the phase of the signal, which is a function of time (Iem, 2010). In the Eq. (3), The k<sup>th</sup> differential energy function of the continuous signal is expressed by the following equation (Iem, 2010).

$$\Gamma_k\{x(n)\} = x(n)x(n+k-2)-x(n-1)x(n+k-1)$$
 (3)

k denotes an arbitrary order, n denotes a sampled range of the signal, and x(n) denotes a data value according to the discrete variable n. The higher-order derivative energy function is expressed by two mathematical expressions according to arbitrary order k as follows (Iem, 2010).

$$\Xi_{k}\{x(n)\} = \begin{cases} \frac{\Gamma_{k}\{x(n)\} + \Gamma_{k}\{x(n-k+2)\}}{2} & k = \text{odd} \\ \Gamma_{k}\left\{x\left(n - \frac{k}{2} + 1\right)\right\} & k = \text{even} \end{cases}$$
(4)

The instantaneous frequency is calculated by the above Eq. (4) and (5) (Iem, 2010).

$$f(n) = \frac{1}{2\pi} \frac{1}{(k-1)} \cos^{-1} \left( \frac{\Xi_{2k-1} \{x(n)\}}{2 \cdot \Xi_k \{x(n)\}} \right)$$
 (5)

k is an arbitrary order, x (n) is a speech data value at the current time n,  $\mathcal{E}_{2k-1}\{x(n)\}/2 \cdot \mathcal{E}_k\{x(n)\}$  is defined as the ratio of the higher order differential energy function to the degree k.

#### 3 DATABASE

In this paper, author used the voices of ten men and women in their seventies who were extracted from the voice database of the elderly distributed by The Speech Information Technology & Industry Promotion Center (SiTEC). As shown in Table 2, five words and two sentences were used as experimental data. Five words and two sentences were spoken once for each sex. That is, 20 sentences and 20 words were used as experimental data. The data was also sampled at 16 Hz.

Table	٠,٠	L)atahase	information.

	Male	Female	
	Cheong-wadae		
	Ccleoango		
Word	udukeoni		
	Bogeolsungeo		
	Bohumryo		
Sentence	Then somebody came forward the her desk.		
Senience	Then a stranger approached and asked.		

#### 4 EXPERIMENTAL RESULTS

## 4.1 VAD Classification using Higher Order Differential Energy

Figure 1(a) shows voice signal which passed 250Hz low pass filter (LPF) and (b) shows the values using SHODEO function. The differential energy function is characterized by large amplitudes in the speech region as shown Fig. 1(b). Therefore, the voice interval is determined by designating an arbitrary threshold value 800.

The low-pass filter is set to 250 Hz, the instantaneous frequency to estimate the fundamental frequency is set to k=2, and the third-order energy function obtained from order k=2 is used as a function for distinguishing between voiced and unvoiced sounds. Finally, an instantaneous frequency value is processed by a moving average filter with a data length of 200 to calculate the estimated value of the VAD (Iem, 2011).

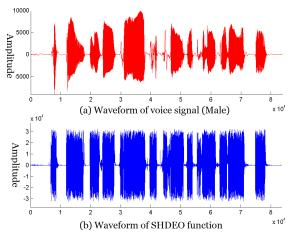


Figure 1: (a) Waveform of voice signal (Male) (b) Waveform of SHODEO function.

The fundamental frequency estimation using the conventional symmetric differential energy function uses only the instantaneous frequency determined as the voiced sound as the input value of the filter. However, in this paper, author calculates the sections of VAD by processing all 0s except for the voiced part to remove the noise section and including the processed value of the moving average filter range to 0.

### 4.2 Comparison among VAD Methods VAD

Figure 2(a) shows the waveform of the phrase "then someone came near her desk" when a 72-year-old male spoke. Fig. 2(b), Fig. 2(c) and Fig. 2(d) show the results of voice segment detection performance comparison using the autocorrelation function, the basic frequency estimation method using the AMDF and the higher order differential energy function (SHODEO), respectively. Compared with existing methods, it can be seen that the voice interval detection algorithm of Fig. 2(d) detects the voice interval more accurately and shows excellent performance in the noise section.

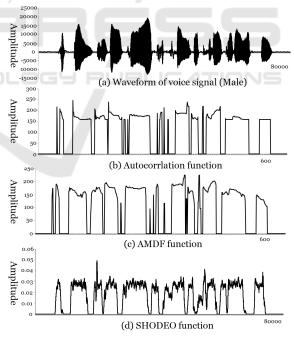


Figure 2: Comparison among VAD methods in sentence (a) waveform of voice signal (b) ACF (c) AMDF (d) SHODEO.

Figure 3, 4, 5 and 6 show the results of voice segment detection in various database using SHODEO function. Fig. 3(a) and Fig. 4(a) show the

waveform of a sentence in which a 73-year-old male pronounces "then someone came near her desk" and "Cheongwadae". When the speech segment is detected using the proposed speech segment detection algorithm, the noise segment is excluded and only the speech segment is detected as shown in fig. 3(b) and fig. 4(b).

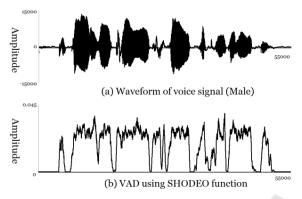


Figure 3: Comparison among VAD methods in word (male) (a) waveform of voice signal (b) VAD using SHODEO function.

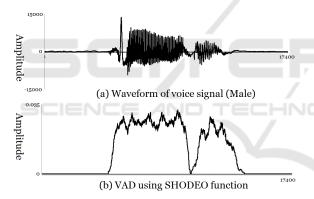


Figure 4: Comparison among VAD methods in sentence (female) (a) voice signal (b) fundamental frequency (c) VAD using SHODE function.

Fig. 5(a) and Fig. 6(a) show the waveform of a sentence in which a 70-year-old female pronounces "Then a stranger approached and asked." and "Uducceni". When the speech segment is detected using the proposed speech segment detection algorithm, the noise segment is excluded and only the speech segment is detected as shown in fig. 5(b) and fig. 6(b).

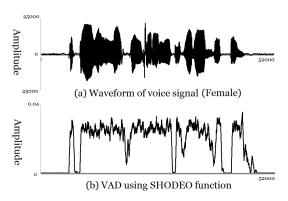


Figure 5: Comparison among VAD methods in sentence (female) (a) voice signal (b) fundamental frequency (c) VAD using SHODEO function.




Figure 6: Comparison among VAD methods in sentence (female) (a) voice signal (b) fundamental frequency (c) VAD using SHODEO function.

#### 5 CONCLUSIONS

This study develops a speech segment detection algorithm for the elderly voice using the existing symmetric high order differential energy function (SHODEO) in consideration of noise in the elderly voice. In addition, it is confirmed that it has better performance in the elderly voice detection than the autocorrelation function and AMDF method.

The higher order differential energy function enables more accurate VAD by eliminating noise appearing in the elder voice based on the characteristic that the amplitude difference is prominent in the voiced and unvoiced interval and the instantaneous frequency appears irregularly in the unvoiced interval. It also has an advantage that it can detect a voice interval by reflecting a time-varying characteristic of a voice signal and requiring a small calculation amount. Therefore, it is expected

that the voice segment detection algorithm proposed in this paper can be applied to the voice interface for the elderly to improve the accessibility of the elderly to the smart devices and further develop various wearable devices for the elderly.

#### **ACKNOWLEDGEMENTS**

This research was supported by the Basic Science Research Program through the National Research Foundation of Korea (NRF) funded by the Ministry of Science, ICT & Future Planning (No. 2014-00540001).

#### REFERENCES

- Abdullah-Al-Mamun, K., 2009. A High Resolution Pitch Detection Algorithm Based on AMDF and ACF. *J. Sci. Res.* 1, p. 508-515.
- Hong, J., Park S., Jeong, S., Hahn, M., 2013. Robust Feature Extraction for Voice Activity Detection in Nonstationary Noisy Environments. *Journal of the Korean society of speech science*, 6(1), p. 11-16.
- Iem, B., 2010. An Instantaneous frequency estimators based on the symmetric higher order differential energy operator. *IEICE Trans. Fundamentals*, E93-A(1), p. 227-232.
- Iem B., 2011. Estimation of Fundamental Frequency Using an Instantaneous Frequency Based on the Symmetric Higher Order Differential Energy Operator. *The Korean Institute of Electrical Engineers*, 60(2), p. 2374-2379.
- Kahane, J. C., 1981. Anatomic and physiologic changes in the aging peripheral speech mechanism. In D. S. Beasley & G. A. Davis (Eds.) Aging: Communication processes and disorders New York: Grune & Stratton, p. 21-45.
- Kim, S. and Hong, J., 2016. Application of Safety Analysis and Management in Software Development Process. *Journal of Convergence Society for SMB*, 6(1), p. 7-15.
- Lee, S.Y., 2011. The overall speaking rate and articulation rate of normal elderly people. *Graduate program in speech and language pathology, Master these*, Yonsei University.
- Lawfence, R. R., 1977. On the Use of Autocorrelation Analysis for Pitch Detection. *IEEE TRANSACTIONS ON ACOUSTICS*, SPEECH, AND SIGNAL PROCESSING, ASSP-25(1).
- Seo., H., 2006. Pitch Period Detection Algorithm Using Modified AMDF. *The Korea Institute of Information and Communication Engineering*, 10(1), p. 23-28.
- Song, Y., 2012. Prevalence of Voice Disorders and Characteristics of Korean Voice Handicap Index in the Elderly. *Journal of the Korean society of speech science*, 4(3), p. 151-159.
- Seo, I. and Lee, S., 2015. An Efficient Hospital Service Model of Hierarchical Property information classified Bioinformatics information of Patient. *Journal of Convergence Society for SMB*, 5(4), p. 17-23.