Optimizing Credit Card Fraud Detection with Multi-Armed Bandit Algorithms

Rongjun Gao

The University of Michigan-Shanghai Jiao Tong University Joint Institute, Shanghai Jiao Tong University, No. 800, Dongchuan Road, Minhang District, Shanghai, China

Keywords: Credit Card Fraud Detection, UCB1, Thompson Sampling.

Abstract: In today's world, the importance of credit card fraud detection cannot be overstated, as it is crucial for the security of financial transactions. To optimize cost-efficiency, automated algorithms have been developed to pinpoint the transactions that are most likely to be fraudulent. Despite their potential, multi-armed bandit (MAB) algorithms have not been widely adopted in fraud detection. This paper introduces two models that apply the Upper Confidence Bound 1 and Thompson sampling algorithms to the task of fraud detection, categorizing transactions into 52 segments based on the amount and type. The performance of these algorithms is evaluated against several metrics, including cumulative regret, the reward generated, the ratio of optimal arm selection, and overall efficiency. The findings suggest that the Thompson sampling algorithm surpasses the UCB1 in performance, achieving lower standard errors and computational complexity. It proves to be more effective in swiftly and accurately identifying the most suspicious transactions, thus pinpointing the optimal choice with greater speed.

1 INTRODUCTION

In modern society, credit cards are widely used for transactions for its convenience and simplicity. However, this also provides opportunities for fraud cases to happen due to the swiftly changing essence of financial services together with potential monetary interest (Ferreira and Meidute-Kavaliauskiene, 2019). Credit card transaction frauds happen frequently and can easily trigger huge property losses for both individuals and corporations without early detection. Therefore, fraud has drawn wide attention in areas such as business and commerce (Bernard et al., 2019). Financial institutions are also confronting high risks and uncertainties caused by these losses (Sariannidis et al., 2019). On the other hand, human experts can only examine a limited number of credit card transactions in a fixed period of time (e.g. 1000 every month) (Soemers et al., 2018). Therefore, there's an urgent need for a model that can identify transactions with the highest probability of being fraudulent.

Typically, pre-trained machine learning models are used for fraud detection. Existing models and algorithms used for detecting potential frauds consist of the following types. In Logistic Regression, the

sigmoid function is mainly applied to predict and judge the probability of a transaction being fraudulent. The transaction is considered suspicious if the sigmoid output value is over 0.5 and legitimate otherwise (Awoyemi et al., 2017). Together with modified gradient ascent optimization, the classifier updates new data gradually instead of all at once to calculate the best-fit parameters (Awoyemi et al., 2017). In Naïve Bayes, prior samples and conditional probabilities are taken advantage of to make decisions with the highest Bayesian probability (Awoyemi et al., 2017). Grounded on the Bayesian classification rule, the binary classification of fraudulent transactions and legitimate transactions is performed with the assumption that all data features are conditionally independent (Awoyemi et al., 2017). In K-Nearest Neighbours algorithm (KNN), the traditional distance functions such as the Euclidean distance and Minkowski distance are applied to classify K data points with the lowest distances into one group (Awoyemi et al., 2017). KNN exhibits the best performance among the three algorithms based on standards such as classification accuracy, balanced rate, Matthews correlation coefficient (MCC) (Awoyemi et al., 2017), etc., but also demonstrates drawbacks including a requirement for sufficient

474

Gao, R. Optimizing Credit Card Fraud Detection with Multi-Armed Bandit Algorithms. DOI: 10.5220/001295600004508 Paper published under CC license (CC BY-NC-ND 4.0) In Proceedings of the 1st International Conference on Engineering Management, Information Technology and Intelligence (EMITI 2024), pages 474-478 ISBN: 978-989-758-713-9 Proceedings Copyright © 2024 by SCITEPRESS – Science and Technology Publications, Lda. samples, overfitting, weak generalization, and computational complexity (Zhang, 2022). On the other hand, multi-armed bandit (MAB) algorithms are seldom applied to credit card fraud detection due to difficulties in forming suitable arms based on excessively imbalanced data. In addition, fraudsters are always finding a way to cheat detection models by making fraud appear legitimate, which is known as the concept drift (Dornadula and Geetha, 2019). In this sense, properly tackling concept drift for nonstationary data streams becomes a challenge (Soemers et al., 2018).

This paper seeks to apply traditional MAB algorithms including the UCB1 and Thompson sampling algorithms to construct two fraud detection models and examines the effect of the models in terms of the cumulative regret after 100,000 rounds. All codes are implemented in Python 3.11.4. The dataset used in this article records real credit card transactions over the globe. The arms are constructed based on 4 transaction amount intervals and 13 transaction types. The reward is given to the model whenever the model successfully identifies a fraud, and an evaluation standard called cumulative regret is defined as the gap between the maximum reward and the actual obtained reward. A comparative analysis of the performance of the UCB1 and Thompson sampling algorithm is given in this paper, particularly focusing on the evaluation of cumulative regret, generated reward, optimal arm selection ratio, and algorithm efficiency. The results show that the Thompson sampling algorithm exhibits superior performance than the UCB1 algorithm.

The rest of paper is organized as follows: Section 2 describes the detailed parameters of the dataset used, the arm classification standard, and the definition of regret, and introduces the UCB1 and Thompson sampling algorithms. Section 3 compares the performance of the UCB1 and Thompson sampling algorithms in terms of cumulative regret, optimal arm selection ratio, etc. Section 4 makes a conclusion of this comparative study, states the future areas for research, and provides some suggestions.

2 METHOD

2.1 Dataset

The dataset used in this article includes real credit card transaction records from June to December in 2020 over the globe with 555719 instances. 22 attributes are exhibited in the dataset (transaction date, transaction amount, customer identification

number, etc.), and 2 attributes (transaction amount and transaction category) are chosen as the standard of classification of multiple arms. The transaction amount ranges from \$1.00 to \$22768.11, and the transaction category includes 14 transaction types ("personal care", "health fitness", etc.). There are 2145 fraudulent transactions in this dataset in total. Notably, the dataset displays significant skewness, where 99% of transaction amount lies in the interval 1% \$1.00~\$519.85, and only lies in \$519.85~\$22768.11. The overview of the dataset is listed in Table 1.

Table	1:	Dataset	overview.

Total	Fraud	Not fraud	Label not	Label
dataset			fraud	fraud
555719	553574	2145	0	1

2.2 Arm Classification Standard and Regret Definition

Among the 22 attributes of the dataset, the transaction amount and the transaction category are applied for the classification of arms. The transactions are divided into four parts based on the transaction amount so that the number of people falling into each part accounts for a quarter of the total number of people. As previously stated, the transaction category includes 14 transaction types. For the sake of convenience, the "grocery point of sale" type and the "grocery net" type are combined into one type called "grocery". From these two dimensions, all transactions can be classified into 52 types (4×13), and each represents one arm in the MAB model.

The set of all arms is denoted by \mathcal{A} , the horizon is denoted by n, and each individual arm are labeled i, where i = 1, ..., 52. An arbitrary round is denoted by t. The total number of transactions in each arm is denoted by s_i , and the transaction amount of one particular transaction is $s_{i,p}$, where i represents which arm this transaction belongs to, and prepresents it's the pth transaction of this arm ($1 \le p \le s_i$). The mean transaction amount of each arm is given by

$$m_i = \frac{1}{s_i} \sum_{k=1}^{s_i} s_{i,k}$$
(1)

and the total mean reward of each arm is

$$r_{i} = \frac{1}{s_{i}} \sum_{k=1}^{s_{i}} s_{i,k} b_{i,k}$$
(2)

where $b_{i,p} = 1$ if the *p*th transaction of arm *i* is a fraud, and $b_{i,p} = 0$ if otherwise. The general assumption of this model is that the optimal arm is unique (denoted by *) for simplicity, and its mean reward $r_* = \max\{r_1, r_2, ..., r_{52}\}$. The actual random reward in round *t* is defined as

$$\hat{x}_{i}(t) = \begin{cases} \frac{s_{i,p}b_{i,p}}{m_{i}} & \text{if the } p \text{th transaction of arm } i \text{ is} \\ 0 & \text{picked} \\ 0 & \text{otherwise} \end{cases}$$

and the actual mean reward of arm i until round t is given by

$$\hat{r}_{i}(t) = \frac{1}{z_{i}(t)} \sum_{k=1}^{t} \hat{x}_{i}(k)$$
(3)

where $z_i(t)$ denotes the times arm *i* has been played until round *t*. The total regret until round *t* is defined as

$$R_{t} = \sum_{i=1}^{52} \hat{r}_{i}(t)$$
 (4)

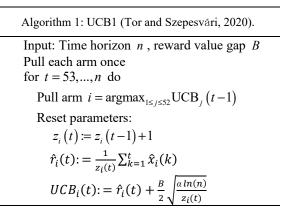
and the goal of this article is to minimize the total regret so that the model can identify as many fraudulent cases as possible within its horizon.

2.3 UCB1 Algorithm

In UCB1, the UCB index for an arm i in round t is defined as

$$UCB_{i}(t) = \hat{r}_{i}(t) + \frac{B}{2}\sqrt{\frac{\alpha \ln(n)}{z_{i}(t)}}$$
(5)

where B represents the gap between the maximum and minimum reward value, and λ is a parameter. The algorithm will initially pull each arm once to calculate the initial UCB indices for all arms. Subsequently, in every round, the algorithm selects the arm with the highest UCB index to pull. Then in every upcoming round, the algorithm will pick the arm with the largest UCB index. In this way, the algorithm successfully applies the principle of optimism and takes the strategy that each arm is considered to give higher rewards than they did in the past (Tor and Szepesvári, 2020). The gap-dependent regret upper bound is $O\left(\frac{\kappa \ln(n)}{\Delta}\right)$, and the gap-independent regret upper bound is $O(\sqrt{Kn\ln(n)})$, where K = 52 in this article, $\Delta_i = r_* - r_i$, $\Delta = \min \Delta_i (\Delta_i > 0)$ (Mukherjee et al., 2018).



2.4 Thompson Sampling Algorithm

In Thompson Sampling algorithm, the model will pick the arm based on randomization and Bayesian analysis (Tor and Szepesvári, 2020). The algorithm will first pull each arm once, and then assign each arm a posterior $N\left(\hat{r}_i(t-1), \frac{B^2}{4z_i(t-1)}\right)$. In each upcoming round, the algorithm will first sample $v_i \sim N\left(\hat{r}_i(t-1), \frac{B^2}{4z_i(t-1)}\right)$ from the posterior of each arm, and then pick arm $i = \operatorname{argmax}_{1 \le j \le 52} V_j$. Finally, the algorithm will update each arm's posterior according to the obtained reward. Based on the utilization of posteriors and the random armpicking process, the algorithm is endowed with the ability to explore suboptimal arms while also exploiting the optimal arm as much as possible. The regret of this algorithm is proved to be $O\left(\sum_{d_i>0}\frac{2}{d_i}ln(n)\right)$ when the actual probability distribution of each arm is Gaussian (Tor and Szepesvári, 2020).

Algorithm 2: Thompson sampling algorithm (Tor and Szepesvári, 2020).

Input: Time horizon *n*, reward value gap *B* Pull each arm once for t = 53,...,n do for i = 1,...,52 do Sample $v_i \sim N\left(\hat{r}_i(t-1), \frac{B^2}{4z_i(t-1)}\right)$ Pull arm $i = \operatorname{argmax}_{1 \le j \le 52} v_j$ Reset parameters: $z_i(t) \coloneqq z_i(t-1) + 1$ $\hat{r}_i(t) \coloneqq \frac{1}{z_i(t)} \sum_{k=1}^t \hat{x}_i(k)$ Update the posterior $N\left(\hat{r}_i(t), \frac{B^2}{4z_i(t)}\right)$

3 RESULTS

3.1 UCB1 Algorithm Performance

The model parameter α and the horizon *n* are chosen to be 1 and 100000, respectively. The result is averaged over 100 random experiments. As shown in Table 2, among 100000 rounds, the optimal arm is picked 96971.49 times on average, far more than 3028.51 times of picking all other arms. The reward generated by the optimal arm is 96971.23, which significantly outperforms the total reward generated by other arms (37.84 on average).

Table 2: UCB1 algorithm performance overview.

	Count of	Percentage	Reward
	selection	count	generated
Optimal arm	96971.49	96.97%	96971.23
Other arms	3028.51	3.03%	37.84

Figure 1 visualizes the overall performance of the UCB1 algorithm. The average cumulative regret is marked every 4000 rounds using blue crosses, and one standard error is marked in light blue. As demonstrated in Fig. 1, the average cumulative regret increases logarithmically with the round growing. A significant amount of loss from failing to choose the optimal arm is suffered in the initial stage, and less loss is produced after the exploration stage, leading to the increasing accuracy of identifying potential credit card frauds. The average regret after 100000 rounds is 2990.93 with a relatively small standard error of 38.84, which proves the stability of the UCB1 algorithm. The running time of this algorithm is 135.65 seconds, proving the efficiency of this algorithm.

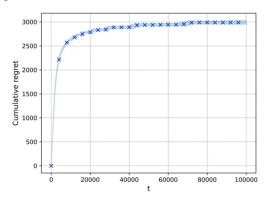


Figure 1: Cumulative regret using UCB1 algorithm with $\alpha = 1$.

3.2 Thompson Sampling Algorithm Performance

The horizon n is chosen to be 1 and the result is averaged over 100 random experiments. As shown in Table 3, among 100000 rounds, the optimal arm is picked 99693.94 times on average, which indicates the model picks the optimal arm more than 99% of total times. The reward generated by the optimal arm is 99690.99, a sharp comparison with the total reward from all other arms (272.83 on average).

Table 3: Thompson sampling algorithm performance overview.

	Count of	Percentage	Reward
	selection	count	generated
Optimal arm	99693.94	99.69%	99690.99
Other arms	306.06	0.31%	272.83

As displayed in Figure 2, the cumulative mean regret every 4000 rounds is marked using red crosses, while the standard error of each round is plotted in light pink. In comparison with the UCB1 algorithm, the total regret of the Thompson sampling algorithm after 100000 rounds is 305.89, far less than 2990.93 of the UCB1 algorithm. On the other hand, the regret skyrockets in approximately the first 1000 rounds and then increases at an extremely slow speed, which indicates the variance of the posterior of the optimal arm has converged to zero and the model has successfully identified the optimal arm. In large, the cumulative regret curve does not present a logarithmic shape. The standard error is 36.17, nearly the same as the one of the UCB1 algorithm (38.84). The running time of the Thompson sampling algorithm is 120.50 seconds, which is even fewer than the one from the UCB1 algorithm (135.65 seconds).

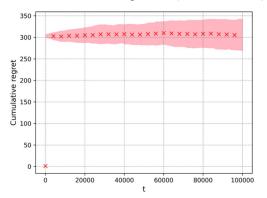


Figure 2: Cumulative regret using Thompson sampling.

4 CONCLUSIONS

This study explores the application of multi-armed bandit (MAB) algorithms, including UCB1 and Thompson Sampling, to the problem of credit card fraud detection. Transactions are categorized into 52 distinct groups, or 'arms,' based on their types and amounts. The goal of these models is to pinpoint the arm with the highest likelihood of fraudulent activity, thereby directing human investigators to the most suspect transactions within a vast dataset. The approach is validated by its performance in minimizing cumulative regret, which enables financial institutions to efficiently focus on arms yielding the highest average reward. Furthermore, the Thompson Sampling algorithm demonstrates superior performance over the UCB1 algorithm by achieving lower cumulative regret, exhibiting small standard errors akin to those of UCB1, and maintaining low computational complexity. For future work, the arms can be formed more reasonably comprehensively. In this paper, merely and transaction types and transaction amounts are taken into account. More features of these transactions can be utilized since the dataset provides additional 20 unused attributes with advanced algorithms including the incremental Regressions Trees, KNN, etc., to cluster different transactions into multiple arms. On the other hand, it's claimed that fraudsters will constantly modify their behaviors in order to escape detection from existing models, known as concept drift (Soemers et al., 2018). In this sense, the methods of clustering different transactions into arms should also take concept drift into consideration and be updated regularly. Furthermore, more MAB algorithms such as LinUCB, Efficient-UCBV, Discounted UCB and Sliding window UCB (Garivier and Moulines, 2008) can be implemented and tested so that the computational complexity and cumulative regret can be further reduced, or the concept drift may be better handled.

REFERENCES

- Lattimore, T., Szepesvári, C., 2020. *Bandit Algorithms*. Cambridge University Press.
- Mukherjee, S., Naveen, K. P., Nandan, S., Balaraman, R., 2018. Efficient-UCBV: An almost optimal algorithm using variance estimates. Proceedings of the AAAI Conference on Artificial Intelligence.
- Soemers, D., Brys, T., Driessens, K., Winands, M., Nowé, A., 2018. Adapting to concept drift in credit card transaction data streams using contextual bandits and

decision trees. Proceedings of the AAAI Conference on Artificial Intelligence.

- Awoyemi, J., Adetunmbi, A., and Oluwadare S., 207. Credit card fraud detection using Machine Learning Techniques: A Comparative Analysis. 2017 International Conf. on Computing Networking and Informatics (ICCNI).
- Garivier, A., Moulines, E., 2008. On upper-confidence bound policies for non-stationary bandit problems.
- Bernard P., El Mekkaoui De Freitas N., Maillet B., 2019. *A financial fraud detection indicator for investors: An IDeA*. Annals of Operations Research.
- Ferreira, F., Meidutė-Kavaliauskienė, I., 2019. Toward a sustainable supply chain for Social Credit: Learning by experience using single-valued neutrosophic sets and fuzzy cognitive maps. Annals of Operations Research.
- Sariannidis, N., Papadakis, S., Garefalakis A., Lemonakis C., Kyriaki-Argyro T., 2019. Default avoidance on credit card portfolios using accounting, Demographical and exploratory factors: Decision making based on machine learning (ML) techniques. Annals of Operations Research.
- Zhang, S., 2022. *Challenges in KNN classification*. IEEE Transactions on Knowledge and Data Engineering.
- Dornadula, V., Geetha, S., 2019. Credit card fraud detection using machine learning algorithms. Procedia Computer Science.