# COGNITIVE VISION AND PECEPTUAL GROUPING BY PRODUCTION SYSTEMS WITH BLACKBOARD CONTROL:

An example for high-resolution SAR-images

#### Eckart Michaelsen, Wolfgang Middelmann

FGAN-FOM, Gutleuthausstrasse 1, 76275 Ettlingen, Germany

#### Uwe Sörgel

Institute of Photogrammetry and GeoInformation, University of Hanover, Nienburger Satrasse 1, 30167 Hannover,

Cognitive vision, Perceptual grouping, Production systems, Blackboard control, SAR images. Keywords:

Abstract:

The laws of gestalt-perception play an important role in human vision. Psychological studies identified similarity, good continuation, proximity and symmetry as important inter-object relations that distinguish perceptive gestalts from arbitrary sets of clutter objects. Particularly, symmetry and continuation possess a high potential in detection, identification, and reconstruction of man-made objects. This contribution focuses on coding this principle in a full automatic production system. Such systems capture declarative knowledge. The procedural details are defined as control strategy for an interpreter. Often an exact solution is not feasible while approximately correct interpretations of the data with the production system are sufficient. Given input data and a given production system the control acts accumulative instead of reducing. The approach is assessment driven features any-time capability and fits well into the recently discussed paradigms of cognitive vision. An example from the automatic extraction of groupings and symmetry in man-made structure from high resolution SAR-image data is given. The contribution also discusses the relations of such endeavour to the "mid-level" of what is today proposed as "cognitive vision".

#### INTRODUCTION 1

A human subject can recognize and distinguish important gestalts even from pictorial data that he or she is not familiar with. Looking e.g. at the very high-resolution SAR-image displayed in Fig. 1 everyone will almost immediately perceive the important building features although only a minority of people is aware of the special properties of this kind of imagery. Yet SAR-experts have little success trying to code automatic building detection from such data. Partly, this results from the sheer size of these images - this one has decimetre resolution with an area of several hundred meters covered partly from the particular nature of noise in RADAR-data (Klausing & Holpp 2000). The important building features that humans perceive are of non-local nature; they disappear when only a small window of say 49x49 pixels is shown (such as is done in the lower part of Fig.1). Recall that most iconic operations operate on much smaller window

sizes such as 7x7 pixels or even less. One may well argue that before processing these data should be scaled down. However, the antenna construction and the SAR-processing may well resolve fine structures of this size (Ender & Brenner 2003) and we should not throw away possibly important information that has been measured.

Numerous machine vision contributions rely on scale pyramid processing instead (e.g. Laptev et al. 2000). This repeats the methods on several scale levels of the image usually obtained by downscaling with factor 2 at each level. However, a line structure in these data may appear at a very fine scale broken by gaps and yielding only small line segments at this scale, while it may disappear in noise in coarser scale completely. A considerable alternative is the large variety of Hough transform methods (Leavers 1993).

109






Figure 1: X-band SAR image with a building and small section from it.

Being aware of the trouble that automatic systems have, we find that humans perform remarkably well. We emphasize that this holds for almost any kind of noisy high resolution pictorial data also including those from many kinds of e.g. medical sensors. In the literature this striking capabilities of human observers are known as the "gestalt perception" borrowing the word "Gestalt" from German language. It is now almost a hundred years that this topic is being studied. Psychological investigations identified the relations similarity, good continuation, proximity and symmetry as important inter-object relations that distinguish perceptive gestalts from arbitrary sets of clutter objects almost hundred years ago (Wertheimer

1927). Of these only proximity is of local nature. Research in incorporating perceptive capabilities based on these relations into machine vision also has a quite remarkable history (Marr 1982, Lowe 1985) There is joint work from psychologists, artificial-life researchers, neurophysiologists, Darwinists and computer vision experts to derive these principles from co-occurrence statistics of natural images and the principles of evolution of species (Guo et al. 2003). Yet much of the latest work on perceptive grouping concentrates on the implementation of local gap-filling techniques like tensor voting (Medioni et al. 2000).

This contribution focuses on automatically identifying symmetry and repetitive structure by a production system. To this end a multistage assessment driven process is set up. The first stage described in section 2 transforms the iconic image information into sets of structural objects like spots and short line segments. These primitive objects are combined to scatters, long lines, salient rows, and angles taking the laws of gestalt-perception into account, see section 3. The last stage of the production system consists of identifying and assessing the symmetry of angle pairs. Section 4 describes the methodology for efficient processing the production system. As result strong hypotheses of symmetry axes and scatterer rows are determined in section 5. Throughout the paper we discuss the relation to what is recently being discussed as "cognitive vision". This is particularly emphasized in the concluding section 6.

# 2 TRANSFORMING ICONIC INFORMATION TO SETS OF STRUCTURAL OBJECTS

The image neighbourhood is closely connected to just one relation (proximity) among many others that interest us. Large image regions may contain nothing of interest just homogenous returns with some noise multiplied to it. Therefore the image matrix is not an appropriate representation. Instead we use *sets* of objects that are extracted from the image by feature extraction methods. Fig. 2 shows a set of spot pixel objects **P** with 7173 elements and Fig. 3 shows a set of short line objects **L** with 4404 elements. In comparison to the 2400x2300 grey value pixels of the original image this is a significant reduction, while the major building features remain in this representation.




Figure 2: Set of primitive objects spot pixel  $-\mathbf{P}$ .



Figure 3: Set of primitive objects line – L.

Objects **P** are constructed using a spot-filter (Michaelsen et al. 2002) on a reduced version of the image by factor 4. The procedure has two parameters a window radius (set to 8 pixels) and a decision threshold (set to 10%) which is a factor of the maximal value found by the filter in the present image section. They are labelled with subpixel-accurate x- and y-coordinate and the strength above threshold. The latter gives their assessment. It is visualised as grey-value in Fig. 2. White means that there is no object **P** in that location. Each object **P** states evidence for a bright spot in that position.

Objects **L** are constructed using the squared averaged gradient filter (Foerstner 1994) on versions of the image reduced by factors 2, 4, 8 and 16. This

filter gives a symmetric 2x2 matrix for each image position. Matrices with a big eigenvalue and a small one indicate evidence for an edge or for a line at the associated position. For the filter there is a radius  $\sigma$  (set to 1 pixel here). It makes sense to prolong these very short line segments in each scale version of the image separately before joining the whole set for subsequent processing. This is done by running a trivial system containing only the production  $P_2$  described in the next section for a fixed number of cycles. Thus the basis objects for structural analysis are computed.

The resulting set of primitive objects may be significantly improved (i.e. contain less noise but the same information) if sophisticated a iconic filter operation precedes the extraction process (Michaelsen et al. 2005). For simplicity we have omitted this step for this work

## 3 CODING COGNITIVE VISION AND GESTALT RELATIONS IN PRODUCTIONS

Gestalt psychology teaches certain geometric relations as the key to perception. A set of parts fulfilling these constraints forms a whole that is described more briefly and distinctively. A straight forward way to code this for machines is to use production rules (or short productions). Such productions have occasionally been used for remote sensing and computer vision (Draper et al., 1989, Stilla et al. 1996). Main benefits from the use of production systems are modularity of knowledge and clear separation of the declarative knowledge i.e. the productions - from the procedural decisions i.e. the control. Each production P consists of an input side  $\Sigma$ , a constraint relation  $\pi$ , an output side  $\Lambda$ , and a function  $\varphi$ . The set of productions used for a given task is called production system. Compared to rule-based systems discussed in the AI and vision community long time ago (e.g. Matsuyama and Hwang, 1990) the system presented here contains only few productions. In Fig. 4 it is presented as production net. Circular nodes represent the productions while elongated nodes represent object concepts. Object names are short symbols, so there is one or two words with each object node to explain what kind of object it is.

The output side  $\Lambda$  most often only consists of a single symbol whereas the input side  $\Sigma$  may consist of a fixed tuple  $(P_{3,\dots,6})$  or a set of objects  $(P_{1,2})$  of the same type. Of most interest are productions  $P_4$ 

and  $P_6$ .  $P_4$  consecutively adds one scatterer object **Sc** after the other to row objects **R**. This recursive process is initialised using the direction of a neighbouring long line object **LL**. P6 constructs symmetry axis from pairs of angle objects **A**. This alone is a non-local constraint and thus may cause excessive computational effort. For building detection we can further restrict one leg of one angle object **A** to be collinear with the other leg of the other angle object **A**. This makes the search more robust

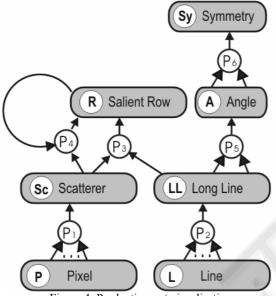


Figure 4: Production-net visualisation.

The cognitive vision paradigm – as it has been formulated in the research roadmap (ECVision, 2005) emphasize automatic acquiring of such knowledge from large corpi of data. However, for many tasks - such as working towards automatic vision for SAR-sensors of the next generation there are only some few sample images available. There also is no need to (machine-) learn the principles of perceptual grouping from large samples of data. They are known from nearly hundred years of psychological research. There is probably a potential for fostering robustness through adaptation of the thresholds and parameters inherent in the constraint relations  $\pi$ . We have proposed statistical calculus for this with models for background and target structure (Michaelsen & Stilla 2002). This needs a far bigger data corpus than is available now, and it requires tremendous human labour for the labelling of a learn set - and a test set for verification.

Table 1: Productions listed as table.

|                | Σ                       | π                                    | Λ  | φ               |
|----------------|-------------------------|--------------------------------------|----|-----------------|
| P <sub>1</sub> | { <b>P,,P</b> }         | proximity                            | Sc | mean            |
| P <sub>2</sub> | {L,,L}                  | colinearity                          | LL | regres-<br>sion |
| P <sub>3</sub> | (SC,LL)                 | proximity                            | R  | copy            |
| P <sub>4</sub> | (SC,R)                  | good<br>continuation<br>^ similarity | R  | mean            |
| P <sub>5</sub> | (LL,LL)                 | proximity                            | Α  | intersect       |
| P <sub>6</sub> | ( <b>A</b> , <b>A</b> ) | symmetry<br>∧ colinearity            | Sy | mid axis        |

# 4 THE ACCUMULATIVE CONTROL A PARADIGM FOR COGNITIVE PECEPTION

The objective for the control of the production system is to handle robustly many thousand objects. Two possibilities for the control are discussed here.

**Reduction:** Standard interpretation production systems following e.g. Matsuyama and Hwang (1990) works reductively: Given a set of productions and a set of data the productions are performed serially. For a system like the one presented above the interpreter would select a production and a subset that symbolically fits into the input side (e.g. a pair of objects (**LL**, **LL**) for P<sub>5</sub>) test the constraint relation (in the example *proximity*) and carry out the production in case of success. Reduction means that the original object pair is removed and replaced by the new object A. Since selection of pairs is of quadratic computational complexity it is good advice to have one element of the input side triggering a search for partners that fulfil the constraint without listing all objects that are far away. We call such a pair of an object and a production to be tested with it a "working element". The main problem with this reduction technique is the administration of the control. It has to keep track of every step it took. Recall that there may be alternative possibilities for the selection step. The control may have to "undo" a sequence of steps and then try again with other selections. Thus the computational complexity of the search is bounded by no less than  $O(2^n)$  where n is the maximal serial depth of the search. If the production net contains cycles (like the one presented above) the serial depth will only be bounded by the number of objects (each reduction removes at least one object). Such control may be semantically correct but it will not be very robust concerning the computational effort dependence on the data. Particularly for recognition from image data it is necessary to trade the 100% semantic correctness for more robustness in the control. However, these approaches are still being pursued today e.g. using PROLOG (Cohn et al. 2003). Of particular interest today for the cognitive vision issue is the logical structure best suited for vision tasks. The question is raised whether one should utilize deductive, inductive or even abductive logics. All of these attempts scale badly with rising number of data instances.

The **Accumulating Interpretation Cycle**: This follows the well known AI-paradigm of blackboard architecture. Given a production system  $P = \{S, A, P\}$  a working element is defined as quadruple e=(s, i, as, pm) where s is a symbol from S, i is an object instance index, as is an assessment and pm is a production module index. Assessments are taken from the continuous ordered interval [0, 1]. A production module is always triggered by a particular object instance. It contains code that queries the database for partner instances which fulfil the constraint relation  $\pi$  of the production given the triggering object instance.

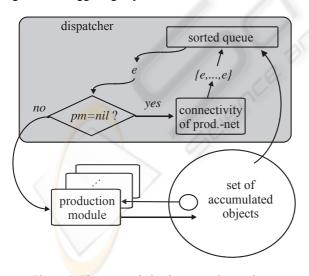


Figure 5: The accumulative interpretation cycle.

Usually search regions are constructed (e.g. a long stripe shaped region with the triggering Line instance in the centre for P<sub>2</sub>). If the query results in a non-empty set the module will create new instances


according to the functional part  $\varphi$  of the production. Some productions need more than one module (e.g. p4 may be triggered by a Row instance or by a Spot instance requiring different queries). The set of module indices is expanded by nil. Always when a new object instance is created – either by an external feature-extraction process or by one of the production modules - also a corresponding new working element is added using this module index nil (meaning that there is no module assigned yet). The set of working elements is called the queue. It is sorted occasionally (e.g. every 100 interpretation cycles) with respect to the assessments. The central control unit (AI-people call it dispatcher) always picks working elements from the queue. If the module index of an element is nil it will be replaced by new working elements with appropriate module indices (recall that each connection from a symbol to a production in the production-net corresponds to a production module, i.e. a possibility to be tested). If there is a non-nil module index attached the dispatcher will trigger the indicated module by the corresponding object instances. The whole interpretation cycle is indicated in Fig. 5.

Modules may be run in parallel on different processors. The dispatcher can start picking elements from the queue the moment the first primitive instances are inserted. It terminates inevitably when the queue happens to run empty. But usually it will be terminated before, either by external processes or the user, or by limiting the number of cycles or time. Obviously the accumulative control features any-time capability. The advantages of the accumulating interpretation cycle have been originally described in the context of syntactic pattern recognition by Michaelsen (1998a, 1998b)

There is good evidence that a large portion of the remarkable visual capabilities of man is due to the visual motor system and its elaborated control. For the SAR-application we do not need to move physical sensors during recognition. The data provide high resolution everywhere and our control shifts the focus of attention around freely, because the data are organized as sets. The eye saccade control of a human observer is replaced by the assessment driven control of our blackboard. This stresses the importance of further research on the assessment functions.

# 5 EXPERIMENTAL RESULTS FOR STRONG BUILDING HYPOTHESES

This is a methodological contribution meant to stimulate discussion on how to organize intermediate processes in computer vision. Human subjects are usually not aware of these intermediate processes – while performing them. This obviously presents a remarkable cognitive achievement. The system presented does not extract buildings from high resolution SAR-images. These higher level decisions are preserved for later work based on the results presented here.



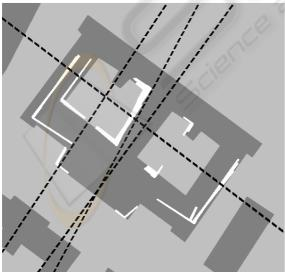


Figure 6: Results overlayed to a GIS-building layer ground truth

Assessments on the issue of appropriateness for remote sensing tasks need systematic testing and comparison with other methods on a representative dataset and definition of goals. There simply is not enough such high resolution SAR imagery around to start this yet.

To demonstrate any-time capability the search run was terminated after 40000 interpretation cycles. At that stage the queue was still filled with many thousand working elements and growing. Fig. 6 shows the encouraging results. These results confirm the assessment driven ansatz as appropriate tool for perceptive building cue detection.

For better judgement the building layer of a GIS-base of the imaged campus area was chosen as background for the figures. All major rows of strong scatteres have been detected. Symmetry objects were clustered after the search using homogenous straight representation for the axis. The main symmetry axis of the building are detected (dashed black lines). Moreover, even all symmetries of the left yard are present. Objects **A** participating in the objects **Sy** are coloured white.

# 3 DISCUSSION AND CONCLUSION

Citing form the research roadmap (ECVision, 2005) we affirm that: "... The very essence of the cognitivist approach is that cognition comprises computational operations defined over symbolic representations and these computational operations are not tied to any given instantiation. ..." (Section 6.1.2, page 29). This is what production-nets are about.

For next generation SAR-data an intermediate grouping process seems appropriate between feature extraction and final decision or description for automatic vision. Particularly the very high resolution devices generate imagery for which this is essential. Standard grouping techniques like clustering for local constraints like proximity and Hough transform or tensor voting for good continuation lack the flexibility cooperative/competitive structure of the method presented here. On the other hand complex highlevel AI reasoning schemes may not be capable of handling large amounts of data in a robust and quick way. The accumulative production-net search turns out a reasonable alternative for such tasks.

Repetitive structure and symmetry constitute strong relations that improve building detection

significantly. The proposed production system with its accumulative control enables modular and robust utilization of these perceptive properties. Objectives of future work include symmetry of more complex objects e.g. generic descriptions of building parts. This leads also to theoretic investigations concerning decision theoretic inference of the constraint relations, computational complexity estimation and stop criteria.

#### **ACKNOWLEDGEMENTS**

We thank Dr. J. H. G. Ender and Dr. A. R Brenner from FGAN-FHR for providing us with the PAMIR SAR-data.

#### REFERENCES

- Cohn, A. G., Magee, D., Galata, A., Hogg, D., Hazarika, S. 2003. Towards an architecture for cognitive vision using qualitative spatio-temporal representations and abduction. In: Freksa, C., Brauer, W., Habel, C., Wender, K. F. (eds.) Spatial Cognition III, Routes and Navigation, Human Memory and Learning, Spatial Representation and Spatial Learning, Springer, Berlin pp. 232-248.
- Ender, J. H. G., Brenner, A. R., 2003. PAMIR a wideband phased array SAR/MTI system. In: *IEE Proceedings Radar, Sonar, Navigation, Vol. 150, no.* 3, pp. 165-172.
- Foerstner, W., 1994. A framework for low level feature extraction. In: *Eklundh, J.-O. (ed). Computer Vision ECCV 94. Vol. II, B1, pp. 383-394.*
- Guo, C.-E., Zhu, S.C., Wu, Y. N. 2003. Modelling visual patterns by integrating descriptive and generative methods, *IJCV*, *Vol. 53*, *No. 1*, *pp. 5-29*.
- Draper, B., Collins, R., Brolio, J., Hanson, A., Riseman, E. 1989. The Schema System, *IJCV*, Vol. 2, pp. 209-250.
- Klausing, H., Holpp, W., 2000. Radar mit realer und synthetischer Apertur, Oldenburg Verlag, München.
- Laptev, I., Mayer, H., Lindeberg, T., Eckstein, W., Steger, C., Baumgartner, A., 2000. Automatic Extraction of Roads from Aerial Images Based on Scale Space and Snakes, *Machine Vision and Applications*, Vol. 12, No. 1, pp. 22-31.
- Leavers, V. F., 1993. Which Hough transform? *CVGIP*, *Image Understanding*, Vol. 58, No. 2, pp. 250-264.
- Lowe, D., G., 1985. Perceptual organization and visual recognition, Kluwer, Boston.
- Marr, D., 1982. Vision, Freeman, San Francisco.
- Matsuyama, T., Hwang, V. S.-S., 1990. Sigma a knowledge-based image understanding system, Plenum Press, New York.

- Medioni, G., Lee, M., Tang, C., 2000. A computational framework for segmentation and grouping. Elsevier, Amsterdam
- Michaelsen E. 1998a. Über Koordinaten Grammatiken zur Bildverarbeitung und Szenenanalyse. Diss., Univ. of Erlangen, available online as www.exemichaelsen.de/Michaelsen Diss.pdf
- Michaelsen E., Stilla U. 1998b. Remark on the notation of coordinate grammers. In: Armin A., Dori D., Pudil P., Freeman H. (eds.) *Advances in pattern recognition, JOINT IAPR Int. Workshop SPR-SSPR*. Springer, Berlin, pp. 421-428
- Michaelsen E., Stilla U. 2002. Probabilistic Decisions in Production Nets: An Example from Vehicle Recognition. In: Caelli T., Amin A., Duin R. P. W., Kamel M., Ridder D. de (eds): Structural, Syntactic and Statistical Pattern Recognition SSPR/SPR 2002, LNCS 2396, Springer, Berlin, pp. 225-233.
- Michaelsen, E., Soergel, U. Stilla, U., 2002. Grouping salient scatterers in InSAR data for recognition of industrial buildings. In: Kasturi, R., Laurendeau, D., Sun, C. (eds). 16th Int. Conf. on Pattern Recognition, ICPR 2002. Vol. II, pp. 613-616.
- Michaelsen, E., Middelmann, W., Sörgel, U., Thönnessen, U. 2005. On the improvement of structural detection of building features in highresolution SAR data by edge preserving image enhancement. *Pattern Recognition and Image Analysis, MAIK, NAUKA, Moscow*, Vol. 15, No. 4, pp. 686-689.
- Stilla U., Michaelsen E., Lütjen K. 1996. Automatic Extraction of Buildings from Aerial Images. In: F. Leberl, R. Kalliany, M. Gruber (eds.), Mapping Buildings, Roads and other Man-made Structures from Images, *IAPR-TC7*, Wien, Oldenburg, pp. 229-244.
- Wertheimer, M., 1923. Untersuchungen zur Lehre von der Gestalt II. *Psychol. Forsch., Vol. 4.* Translated as *'Principles of Perceptual Organization'* In: Beardslee, D., Wertheimer M., 1958 (eds.), Princeton, N. J. pp 115-135
- ECVision: European research network for cognitive vision systems, 2005. A research roadmap of cognitive vision. www.ecvision.org.