AN ADAPTIVE SWARM-BASED ALGORITHM FOR RESOURCE ALLOCATION IN DYNAMIC ENVIRONMENTS

Tony White, Amirali Salehi-Abari and Gayan Abeysundara School of Computer Science, Carleton University, Ottawa, Canada

Keywords: Swarm Intelligence, Task Allocation.

Abstract: Dynamic allocation of agents to a set of tasks is a hard problem. Furthermore, having too few or too many agents can result in poor task completion owing to conflicting agent decisions thus creating the problem of the Tragedy of the Commons. This paper proposes a swarm-based algorithm inspired by the social behavior of ants that causes agent specialization to a particular task – resource allocation in a spatial region – and determines the near optimal number of agents required to complete the tasks presented. The utility of the algorithm is demonstrated by application to the dynamic allocation of frequencies in a cellular network.

1 INTRODUCTION

The principal components in a system employing swarm intelligence are the agents and the environment being controlled. Each agent follows a simple set of rules designed for the environment being controlled. Agents interact with each other locally and the environment to determine its course of action. Each agent has only partial information about the environment and is unaware of what the entire swarm is doing, leading to no overall global evaluation. However, as a result of the overall swarm behavior from each and every agent intertwined with each other, the system self-organizes to produce an efficient working entity (Bonabeau et al., 1999).

Cell networks are an example of a hard control problem where cell frequencies represent limited resources that can be allocated to consumers (callers) using the network. Callers use the frequencies available within a cell to make calls and change the frequencies that they use as they move from one cell to another. It is the position of this paper that a swarm-based control system can efficiently allocate such limited resources. As such, in the control problem described in this paper, agents distribute the limited number of cellular frequencies among the cells to accommodate network fluctuations and areas of high frequency utilization.

The specific strategy used in the proposed agentbased solution is referred to as division of labor and recruitment. Over time, agents in the system establish a routine, or pattern, to efficiently divide the total workload, or stimulus, among the agent population. Furthermore, this is accomplished by using dynamic response thresholds that change depending on demand. Cells that are in high demand and low on resources stimulate agents until one agent responds. Each stimulated agent determines if it will respond to the cell depending on its response threshold and latency (or think time) considerations. Each agent has a unique response threshold for each cell in the network. There is an indirect transfer of information between agents, or so-called stigmergy, because when an agent responds to a cell in need it changes the environment by decreasing that stimulus for others.

In designing a swarm system based upon division of labor and recruitment, two problems need to be solved. First, an algorithm for redeployment of resources in the environment needs to be created. Second, an algorithm for dynamically adjusting the number of agents involved in the redeployment process is required. Without the latter, a shortfall of agents can cause the system to react too slowly to changes in demand; however, with too many agents, agent decision making can cause conflicts leading to unsatisfactory oscillatory resource allocation. The need for these two algorithms motivates the work reported in this paper.

The paper proceeds as follows. Section 2 describes the resource allocation algorithms that solve the two questions highlighted in the previous paragraph. Section 3 provides a brief description of the

Copyright © SciTePress

dynamic frequency assignment problem, highlighting call models. Sections 4 and 5 describe experimental setup and results respectively, while Section 5 shows results for the call models introduced in Section 3. Section 6 discusses the results highlighting the success of the Dynamic Agent Population algorithm. Finally, Section 8 summarizes the key messages of the paper and indicates potential future research directions.

2 ALGORITHMS

There are two distinct algorithms for resource allocation described in this paper. The first relates to division of labor: making agents specialize in particular locations in the environment. The second is related to the size of the agent population itself. These algorithms are described in the next two subsections.

2.1 Division of Labor

The division of labor model consists of a set of decision-making agents, a_i , responding to a set of stimulii, S_i , moving within an environment, E, consisting of a collection of N cells of a given topology, T. The N cells contain resources, R_n . The total number of resources present within the environment is constant. Resources may be reallocated to cells by agents based upon a set of constraints, C_n . Agents may be in the *idle*, thinking or working states. When in the thinking or working states an agent is responding to a stimulus in a specific cell, *l*. When responding to a stimulus to reallocate resources, an agent, a, first thinks about the decision to reallocate resources available within the target cell and neighborhood. It does this in order to ensure that resource reallocation does not occur too quickly in the network potentially causing instability. When the agent thinking time expires, it enters the working state and it executes a reallocation algorithm, A_i , which may cause resources to be moved from neighboring cells to the target cell. The reallocation algorithm terminates when resources are reallocated which results in lowering the stimulus below a threshold, Thd, or a timeout, T, occurs. When the algorithm terminates, the agent reenters the idle state.

Adaptive task allocation consists of agents adapting and learning to perform certain tasks of the overall stimulus. Each agent, *a*, maintains a set of response thresholds, θ_{aj} , for each cell, *j*, in the environment. The system adapts by changing response thresholds depending on cell stimulation. If an agent responds to a cell in demand, it will lower its threshold for that cell by ξ_0 and its neighboring cells by ξ_1 , and increasing its threshold for all other cells by φ . Therefore, agents are able to specialize in particular areas of the grid where they have done more work, and have lower response thresholds. As demand patterns are not completely random – where they follow some sort of pattern or trend over time – agents specializing in areas of the environment produces a flexible system that can adapt to changing conditions. Agents satisfy demands (reduce stimulus) by moving resources around among neighboring cells subject to the aforementioned constraints.

When a cell experiences high resource usage it broadcasts a message to all available agents, stimulating each one. The probability that an idle agent alocated in cell *cell(a)* responds to a stimulus from cell *j* is:

$$P_{aj} = \frac{S_j^2}{S_j^2 + \alpha \theta_{aj}^2 + \beta think_{cell(a)j}^2}$$
(1)

Where S_j is the amount of demand or stimulus from cell *j*, θ_{aj} is the response threshold of agent *a* for cell *j*, think_{cell(a)j} is the thinking time for agent *a* and cell *j*, and α and β are two positive coefficients that weight the influences of θ and *d* respectively. The thinking time is a function of the rate of change of utilization of resources in the cell. An agent in the thinking state may respond to a stimulus in a neighboring cell. Several agents may respond to the stimulus, the cell randomly selects from those responding; the others are ignored. If an agent *a* in the *idle* state responds to a stimulus from cell *j*, it updates its response thresholds in the following way:

$$\theta_{aj} \leftarrow \theta_{aj} - \xi_0 \tag{2}$$

$$\theta_{an(j)} \leftarrow \theta_{an(j)} - \xi_1, \text{ for } \forall n(j)$$
 (3)

$$\theta_{ak} \leftarrow \theta_{ak} + \varphi, \text{ for } \forall k \neq j \text{ and } k \notin \{n(j)\}$$
 (4)

Where n(j) is the set of neighboring cells to cell j, ξ_0 and ξ_1 are two system-wide learning coefficients corresponding to cell j and its neighbors respectively, and φ is the forgetting coefficient for all other cells in the environment. Once an agent has received the acknowledgment to take on the task it changes its state to *thinking* and begins to decrement its thinking time timer. When the timer expires, the agent changes state to *working* and executes its resource allocation algorithm, A_i . The resource allocation algorithm for the cell network problem is described in Section 3.2. Equations 2, 3 and 4 are motivated by (Theraulaz et al., 1990; Bonabeau et al., 1998); the thinking time term being the difference.

2.2 Dynamic Agent Population

The Dynamic Agent Population (DAP) algorithm is based upon agent response thresholds. At every clock tick, each agent will calculate its average response threshold (represented by the $avg\theta$ function in the Dynamic Agent Population Algorithm). If the average response threshold of an idle agent (represented by the *isIdle* function) is below a minimum threshold value, Th_{min} , indicating the agent is not being used, it will remove itself from the system. If an agent, in any state, has an average response threshold above a certain value, Th_{max} , it will spawn a new agent, or duplicate itself. The new agent will be located in the same cell as the original. Values for Th_{max} and Th_{min} are in the range of [0,100]. According to Equations 2, 3 and 4, agent response thresholds only change when an agent moves from the *idle* to the *thinking* state. Therefore, an agent that is never stimulated continues to have the same response threshold that it was initialized with, $\theta_{initial}$. In order to provide for agent termination, all agents have all of their response thresholds decay by δ at every time tick. So, over a period of time, an agent remaining in the *idle* state in a lowdemand environment will reduce its average threshold until it terminates itself.

A	lgorith	m 1	l: I	Эy	namic	A	gent	Pop	ulat	ion .	A]	lgor	ithm	•

```
1: for all agents a do
 2:
       if a.isIdle then
           for j = 1 to N do
 3:
 4:
              \theta_{aj} \leftarrow \theta_{aj} \times (1 - \delta)
 5:
           end for
 6:
        end if
 7:
        if a.avg\theta < Th_{min} then
 8:
          remove a
 9:
        end if
       if a.avg\theta > Th_{max} then
10:
           create new agent a' at location of agent a
11:
           provide a' with \theta_{initial} response thresholds
12:
13:
        end if
14: end for
```

When the Dynamic Agent Population Algorithm, as presented in Algorithm 1, is used, the initial agent population is set to 1; agents are rapidly created as the single agent quickly becomes overwhelmed responding to stimuli. Experiments were undertaken with varying initial population sizes, however the population converged to the same size given a sufficient time.

3 DYNAMIC FREQUENCY ASSIGNMENT

A cellular network consists of many cells. In order to make a cellular call, a caller must be allocated a channel within a particular cell. Each cell has a finite number of channels to allocate, once exhausted new calls are either blocked or existing calls are dropped as the caller moves from one cell to another, releasing one channel and acquiring another. Channel assignment is hard in that the frequencies required for a channel cannot be reused in adjacent cells owing to interference. In order to make a call, a channel is needed. A channel is composed of the three frequencies required for communication. In this paper we use the words channel and frequency interchangeably, which is a significant simplification. Calls are generated depending on a user specified call generation rate. The call generation rate, or call rate, does not give the number of calls per second, but only provides an upper bound on the number of call that can be generated in a second. The actual number of calls per second is a random number uniformly distributed between zero and the call rate. A newly generated call is positioned on the grid according to a hotspot algorithm – explained in sections 3.1.1-3.1.3. The hotspot algorithm also determines the call direction. The holding time of a call and its velocity in the network are randomly determined. Handoffs occur when a call moves from one cell to another, and a suitable channel is allocated in the new cell.

3.1 Call Models

To depict realistic situations in the cellular simulation, multiple call models were created. They are: *Downtown*, *Centre Hotspot*, and *Random Hotspot*.

3.1.1 Downtown

The *Downtown* call model represents a simplified version of a typical workday in a city. The call model consists of four cycles, each lasting an equal amount of time. The first cycle represents the morning, where people are moving into the city centre. Calls in this cycle have a direction toward the centre, and have a random call location that is partially centre-oriented; i.e., directed towards the city centre. The second cycle represents the working afternoon, where most people are densely populated in the centre of a city. In this cycle, calls are generated in the centre and have a random direction. The third cycle represents the end of day where people are traveling back home. The cycle generates calls with an outward direction and a location that is partially centre-oriented. The last cycle of the Downtown call model represents the evening, with no clear pattern or trend.

3.1.2 Centre Hotspot

The Centre Hotspot call model represented by two cycles. The first generates calls with a random location and direction. The second cycle generates calls that are densely populated in the centre, with an inward moving direction.

3.1.3 Random Hotspot

This call model is very similar to the *Centre Hotspot*, but the hotspot location is randomly determined instead of centre-oriented.

3.2 **Resource Allocation Algorithm**

In the application of the algorithms in Section 2, the resources to be reallocated are now frequencies. The reallocation algorithm, A_i , for dynamic frequency allocation is presented in Algorithm 2.

Alg	orithm 2: Reallocation Algorithm(agent).				
1:	if agent.cell.demand < Thd then				
2:	Set agent state to <i>idle</i>				
3:	else				
4:	for all cell $j \in$ agent.cell.neighbors do				
5:	if cell j has unused resources $> DR_{min}$ then				
6:	while cell j has more frequencies do				
7:	if next available frequency, <i>freq</i> , is not				
	used in agent.cell and its other neigh-				
	bors then				
8:	transfer <i>freq</i> to agent.cell				
9:	return				
0:	end if				
1:	end while				
2:	end if				
3:	end for				
4:	end if				

The DR_{min} value is included in the algorithm in order to ensure that a neighborhood cell will always retain a minimum number of resources. The reallocation algorithm is executed once per time tick and may execute a maximum of T times before the agent is forced to return to the *idle* state. This ensures two things. First, an agent can move frequencies over several time ticks and second, an agent will not get stuck in a cell indefinitely trying to reallocate frequencies. Frequencies are moved one at a time in order to ensure that agents working in adjacent or nearby cells can effectively share available frequency resources.

EXPERIMENTAL SETUP 4

In the experiments that were conducted, the parameters shown in Table 1 were common to all runs. Experimental sets of 50 runs were conducted for each of the call models described in sections 3.1.1 to 3.1.3 with the Dynamic Agent Population algorithm (Algorithm 1) switched on and off. With the Dynamic Agent Population (DAP) algorithm switched off, agent populations were run for values of 0, 1, 5, 10, 15, 20, 25, 30, 35, and 40 agents. A population of zero agents was included as a control case implying static allocation of frequencies.

The mean call holding time was 180 seconds with a distribution between 5 and 1500 seconds. Call velocity was uniformly distributed between 0 and 0.02 cells/second, implying that approximately 3 cells would be traversed in an average call. Experiments were conducted with an average call generation rate of 3/second up to 10/second. Each simulation was run for 12,000 seconds, and results averaged over all runs.

Table 1: Experimental Parameters.

Variable	Value
Th _{min}	1%
Thmax	80%
N	100
R	10 frequencies per cell
$\theta_{initial}$	50
Thd	65%
DR _{min}	5
Т	30
δ	0.05
α	0.5
β	50
$\frac{\xi_0}{\xi_1}$	15
ξ_1	7
φ	0.5

5 RESULTS

The simulation results are shown in the following graphs, grouped by the call model used. Each graph shows the relationship between the number of agents used (horizontal axis) and the percentage of calls blocked (vertical axis). Each graph contains a star that represents the results of the DAP algorithm. The point of intersection depicted by the star represents the final number of agents at the end of the simulation and the percentage of calls blocked.

5.1 Downtown Model

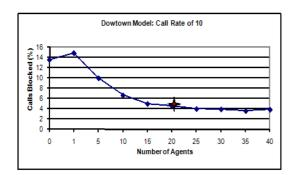


Figure 1: Downtown Model: Call Rate of 10.

Figure 1 shows the variation of call blocking percentage with number of agents for the Downtown model. As more agents were added to the system, the percentage of calls started to level off into a plateau. The only non-monotonic behaviour seen was when one agent supported the network. Furthermore, as the call rate increased, the fluctuation grew larger (not shown). This is nothing to be concerned about since one agent is not considered a swarm and should not necessarily produce better results. In the situations where the lone agent produced worse results, the cause is due to an agent moving frequencies from a cell into which active callers are just about to move, thereby causing a blocked handoff. It could also be possible that with such high call rates, the agent was shuffling channels in a way that caused more calls to be blocked. Considering the above call rates of five to ten calls per second, the agent-based solution reduced the number of calls blocked by 69% = 1 - (1.91/6.3) to 71% = 1 -(3.89/13.47). The DAP algorithm converged on the optimal number of agents that produced the lowest call blocking rate. The number of calls blocked was reduced by an average of 67% using dynamic agents. The adaptive population neither affects the number of completed calls nor the number of handoffs.

5.2 Centre Hotspot Call Model

Figure 2 shows the variation of call blocking percentage with the number of agents for the *Centre Hotspot* model.

All scenarios with one agent showed a lower number of blocked calls than the agent-less system. One other interesting discovery of this call model is how uniform the graphs are when compared with the *Downtown* model. This is most likely because there are fewer cycles than the *Downtown* model, and gave the agents more time to adapt and settle into the predictable pattern. Simulations with the *Centre*

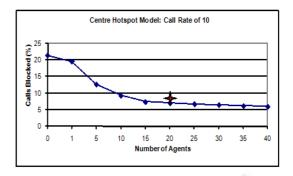


Figure 2: Centre Hotspot Call Model: Call Rate of 10.

Hotspot model produced a 71% - 82% reduction in calls blocked.

5.3 Random Hotspot Call Model

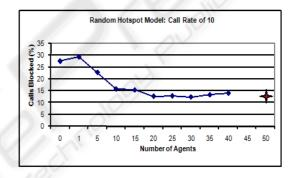


Figure 3: Random Hotspot Model: Call Rate of 10.

Figure 3 shows the variation of call blocking percentage with the number of agents for the Random Hotspot model. Adding agents in the network did lower the call blocking rate until it leveled off, but there were more fluctuations. This is mainly because the hotspot was always in a random location every cycle. The agents were unable to adapt to network conditions as easily as the other two centreoriented call models. Consequently, more fluctuations in the results should be expected. Agents in this call model reduced the number of calls blocked by 55% - 77%. When using DAP, it sometimes resulted in more agents in the system than required. However, DAP did result in a call blocking rate that was close to the minimum that was obtained using a fixed number of agents. We hypothesize that the random hotspots produced a high demand for agents that resulted in higher agent populations, but did not result in better call rates simply because the network is too stressed and could not be relieved by extra channel shuffling. Using DAP, the call blocking rate was reduced by an average of 62%.

6 **DISCUSSION**

We can conclude that adding agents to the cellular network produced better call rates under all conditions. Agents self-organize to reduce the percentage of calls blocked significantly. Considering all call models, agents were able to reduce the number of calls blocked by 55% - 82%. On average, the agentbased solution decreased the number of calls blocked by a remarkable 72%. Call generation rate had no effect on the qualitative results. With a high call rate of 10, when one assumes the network may be too overloaded to have any affect, the addition of agents always improved network performance. Another interesting fact was when the simulation results attained the minimum call blocking rate, the addition of more agents did not overload the system but continued to produce the same performance results. Although the Random Hotspot model generated more fluctuations, the agents adapted efficiently to the continuous flow of random network hotspots.

The DAP algorithm was extremely good, producing call rates that were as good as any of the fixed agent methods. It managed to adapt to a minimal number of agents under most situations, with the exception of the *Random Hotspot* were slightly more agents were utilized. Even so, call rate results were not affected. An average reduction in blocked calls in excess of 62% was achieved using the DAP algorithm, considering all call models and call rates; a statistically significant difference.

7 RELATED WORK

Al agha (Al agha, 2000) proposes a multi-agent solution for intelligent base stations resource allocation in wireless networks. Agents are able to combine knowledge and experience with neighboring agents to make the best decisions. This is achieved by agents cooperating, communicating, reasoning, and perceiving. Agents corresponding with a base station are capable of communicating its state to neighbors and learning from past events in the environment to optimize the utilization of resources. The agent solution is used in conjunction with a resource allocation scheme known as Channel Segregation (CS). Channel Segregation differs from traditional dynamic allocation schemes because it has a simple form of self-learning. It involves segregating physical channels from a common pool by each base station to form a preferred list of channels. Base stations attempt to allocate channels at the top of their priority list. The learning aspect of CS is achieved though the way in which priority lists are formed, resulting in differing lists across the network cells - and stabilizing over time. Simulation results have shown that the integration of intelligent agents with channel segregation had improved call rates by decreasing the number of calls blocked.

An overview of research done in the field of both Communication Networks (CN) and Distributed Artificial Intelligence (DAI) can be found in (Hayzelden and Bigham, 1999). Articles in (Hayzelden and Bigham, 1999) identify current trends in agent-based network control and management. They discuss areas that would most benefit from agent technologies and deployment strategies for agent-based solutions, some of which are ant-based.

8 CONCLUSIONS

This paper has demonstrated that an adaptive population of agents using principles from swarm intelligence can effectively allocate resources in a dynamic environment.

The resizing algorithm can be thought of as a recruitment algorithm.

Using division of labor and adaptive task allocation, agents modeled after social insects produced a decentralized, robust, and adaptive system. The simple interconnected agents were able to self-organize and exhibit intelligent behavior to dramatically decrease blocked call rates.

We propose that future work should include agentto-agent communication. This may be accomplished by agents simulating other agents, or cooperative negotiation between agents. The latter possibility was a proposed solution by Bigham, where agents associated with the cellular base station would negotiate with other agents to optimize local cell coverage (Du et al., 2003).

REFERENCES

- Al agha, K. M. (2000). Resource management in wireless networks using intelligent agents. *Int. J. Netw. Manag.*, 10(1):29–39.
- Bonabeau, E., Dorigo, M., and Theraulaz, G. (1999). Swarm Intelligence: From Natural to Artificial Systems. Oxford.
- Bonabeau, E., Theraulaz, G., and Deneubourg, J.-L. (1998). Fixed response thresholds and the regulation of division of labor in insect societies. Working Papers 98-01-009, Santa Fe Institute.
- Du, L., Bigham, J., Cuthbert, L., Nahi, P., and Parini, C. (2003). Intelligent cellular network load balancing

using a cooperative negotiation approach. volume 3, pages 1675–1679 vol.3.

- Hayzelden, A. L. and Bigham, J., editors (1999). Software Agents for Future Communication Systems. Springer-Verlag New York, Inc., Secaucus, NJ, USA.
- Theraulaz, G., Goss, S., Gervet, J., and Deneubourg, J.-L. (1990). Task differentiation in polistes wasp colonies: a model for self-organizing groups of robots. In *Proceedings of the first international conference on simulation of adaptive behavior on From animals to animats*, pages 346–355, Cambridge, MA, USA. MIT Press.