Cooperative Knowledge Discovery in Design Projects

Xinghang Dai¹, Nada Matta¹ and Guillaume Ducellier²

¹Tech-cico, University of Technology of Troyes, 12 Rue Marie Curie, 10010 Troyes, France ²LASMIS, University of Technology of Troyes, 12 Rue Marie Curie, 10010 Troyes, France

- Keywords: Knowledge Management, Semantic Networks, Classification, Concurrent Design Project Management, Project Memory.
- Abstract: As concurrent design has changed the landscape of design project management, knowledge management method is introduced in this field to enhance learning in an organization. However, new challenges arise for knowledge management in concurrent design projects: knowledge has changed from domain expert knowledge to organizational cooperative knowledge; simple knowledge conceptualization is not sufficient to represent interactions between concepts. Therefore, aims for these challenges, a new cooperative knowledge discovery method based on semantic networks by classification on concept interactions is proposed.

1 INTRODUCTION

A cooperative activity is generally defined as an activity of several actors having a given goal (Schmidt et al, 1992). Three dimensions must be studied in this type on activity: communication, coordination and collaborative decision-making (Zacklad, 2003). A number of works on CSCW analyzed these dimensions and several techniques have been defined in order to give supports to cooperative activity. We mention for instance Workflow, Groupware tools (Khoshafian et al, 1995), design-rationale approaches (Buckingham Shum, 1997), etc.

Our study concerns knowledge management for cooperative activity. We attempt to deal with the question which kind of knowledge exists in cooperative activity and how can we represent them to reuse it.

Recent knowledge management research has proposed community of practices and story telling to enhance knowledge sharing in an organization. Experience shows that the success of these techniques depend on the dynamic of animation in these communities. Our work is based on knowledge engineering approaches in which knowledge structuring is considered as a very important principle. We believe that learning from experience requires two fundamental elements: reasoning strategies (also called behavior laws) (Newell, 1982) and production context of these strategies (Ducellier et al, 2013). "The learning content is context specific, and it implies discovery of what is to be done when and how according to the specific organizations routines" (Easterby-Smith et al, 2003). These two elements are especially important for cooperative knowledge representation.

This paper will begin with laying our research background by an introduction on cooperative knowledge and design project knowledge. Then the concept "project memory" will be illustrated. Finally a cooperative knowledge discovery model (CKD) will be proposed to classify knowledge rules for cooperative activities. This method will be elaborated on design project memory, followed by classification rule propositions and an example.

2 RESEARCH BACKGROUND

First of all, we are going to introduce the concept cooperative knowledge. Secondly, the concept cooperative knowledge will be put into design project field to outline the characteristics of design project knowledge. Thirdly, the concept project memory will be proposed to represent the knowledge in design projects.

2.1 Cooperative Knowledge

Cooperative knowledge is defined as knowledge

Cooperative Knowledge Discovery in Design Projects. DOI: 10.5220/0005033100270035

In Proceedings of the International Conference on Knowledge Management and Information Sharing (KMIS-2014), pages 27-35 ISBN: 978-989-758-050-5

Copyright © 2014 SCITEPRESS (Science and Technology Publications, Lda.)

produced in cooperative activities (Ducellier et al, 2013). Representing this knowledge leads to consider the three aspects of cooperative activity: coordination, communication and cooperative decision-making. Ontology has always been considered as a strong knowledge representation method. Ontology is a description of shared concepts. It consists of term, definitions, axioms, and taxonomy. It facilitates knowledge comprehension and knowledge sharing by setting the standard knowledge structure (Gruber, 1995) (Fensel, 2000). Domain knowledge ontology has developed very fast, it has already been successfully implemented in expert systems, IS etc. However, no attempts have been made to construct cooperative knowledge ontology. Due to the characteristics of cooperative knowledge that we talked above, components of cooperative knowledge ontology shouldn't be simple concept of entity; they should be actions between concepts that represent interactions between concepts. We defined cooperative activity ontology as follow:

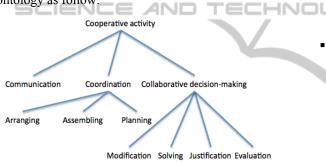


Figure 1: Cooperative knowledge ontology.

2.2 Design Project Knowledge

Design activities have gone through some major changes during the past five decades. With the use of IT tools in design projects and the more and more complex features of design product, design project tends to be multi-organizational, multi-disciplinary (Pahl et al, 2007) (Ducellier, 2008). Moreover, with the emergence of concurrent engineering design, design project no longer follows a linear management model, but a parallel one that calls for more communication, collaboration and coordination in project organization.

2.2.1 Design Domain Knowledge and Cooperative Knowledge

Both domain knowledge and cooperative knowledge are produced in design project. Past researches have progressed a lot on design domain knowledge management, but cooperative knowledge produced in design projects is different from design domain knowledge:

- The nature of knowledge is different: The domain knowledge is related to a field and contains routines and strategies developed individually from experiences, which involve a number of experiments. The cooperative knowledge is related to several fields, i.e. several teams (of several companies) and in several disciplines collaborates to carry out a project. So there is a collective and organizational dimension to consider in cooperative knowledge. Representing domain knowledge consists in representing the problem solving (concepts and strategies) (Castillo et al, 2005). On the contrary, emphasizing knowledge in cooperative activity aims at showing organization, negotiation and cooperative decision-making (Djaiz et al, 2006). Otherwise, knowledge observed in a corporative constitutes examples to be structured in order to extract strategies.
 - Capturing of knowledge is different: The realization of a project in a company implies several actors, if not also other groups and companies. For example, in concurrent engineering, several teams of several several companies from disciplines collaborate to carry out a design project. The several teams are regarded as Co-partners who share the decision-makings during the realization of the project. This type of organization is in general dissolved at the end of the project (Matta et al, 2001). In this type of organization, the knowledge produced during the realization of the project has a collective dimension that is in general volatile. The documents produced in a project are not sufficient to keep track of this knowledge. In most of the cases, even the project manager cannot explain it accurately. This dynamic character of knowledge is due to the cooperative problem solving where various ideas are confronted to reach a solution. So acquisition of knowledge by interviewing experts or from documents is not sufficient to show different aspects of the projects, especially negotiation (Bekhti et al, 2003). Traceability and direct knowledge capturing are needed to acquire knowledge from this type of organization.

2.2.2 Project Memory

For the same object, people with different background can give different interpretations; concept alters according to different context. Knowledge engineering approaches based on semantic network, ontology, logic etc. has been developed for knowledge representation. As for design project, we have to focus on design rationale representation as well as its interaction with other parts of a project. In other words, a global representation of all design projects modules as well as interactions between them are needed for design project. We should represent specially:

- 1. The design rationale (negotiation, argumentation and cooperative decision making)
- 2. The organization of the project (actors, skills, roles, tasks, etc.)
- 3. The consequences of problem solving (evolution of the artefact)
- 4. The context of the project (rules, techniques, resource, etc.)

We called the structure representing this type of knowledge project memory (Matta et al, 2013). From the knowledge structure proposed by project memory, we want to focus on knowledge that is produced during cooperative activities in a project.

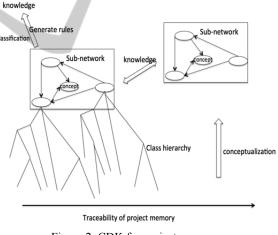
3 CKD FOR DESIGN PROJECT

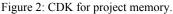
The principle of CDK method is to classify similar concept schemas of cooperative activities to identify certain repetitive ones as routines with a weight factor that indicates their importance. Classification can be defined as the process in which ideas and recognized, differentiated, objects are and understood, classification algorithms are used in biology, documentation, etc. (Cohen et al, 2005). A routine is defined as a recursive interaction schema of cooperative activity concepts. The weight factor is defined as percentage of recurrence of a routine among past similar project events. Therefore, the result of classification will be an ensemble of interactions between cooperative activity concepts. This result routine can be considered as a knowledge rule for cooperative actors to learn from, and future cooperative activities should pay attention to past knowledge rules.

A semantic network graph enable knowledge engineers to communicate with domain experts in language and notations that avoid the jargon of AI and computer science (Sowa, 2000). Our representation of project memory is based on a general semantic network of four modules, and then four modules are represented in sub-networks. Ontological hierarchy of concepts may be necessary for generalization. The ontological hierarchy of concept should be constructed according to a specific context, it is important to show different categories of concept as part of representation of project context.

Machine learning methods are frequently used to classify a concept automatically in a quantitative manner. However, design project interaction schemas are usually not voluminous and quite distinctive; design project information are highly structured in a computer-aided design environment. Therefore it is not necessary to use powerful machine learning algorithms for concept classification, detailed CKD classification method will be illustrated in section 3.3.

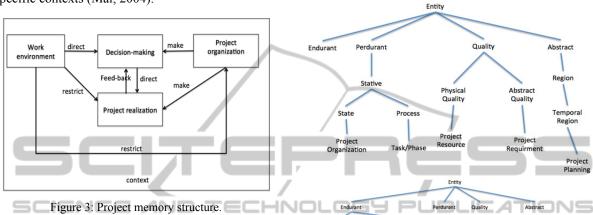
In order to apply CDK in design projects, we have to begin with project trace from the beginning to the end of projects. Then, project trace will be conceptualized and fit into project memory structure. Finally, CDK method will be applied on certain interaction schema to find routines.





3.1 **Project Memory Structure**

Section 2 has introduced "project memory" that list the four essential parts of design project. The goal of project memory is to enhance learning from expertise and past project experience (Matta et al, 2001). Current representation approaches emphasize on organizing and structuring project information and expect users to learn from them. The problem is that human can only learn from others by matching to one's own experience, and the knowledge level or even knowledge context between expert and learner are always not the same. Traditional knowledge engineering method usually doesn't take project context into consideration (e.g. IBIS, QOC), or they neglect the interaction between different project modules (e.g. CommonKADS, DRCS). Therefore, instead of a single best classification system that suits everyone, everywhere (Miksa, 1998), we have to come up with classification models suited within specific contexts (Mai, 2004). a starting point for building new domain and application ontologies, provide a reference point for different ontological approaches and create a framework for analysing, harmonizing and integrating existing ontologies and metadata (Mika et al, 2004). The project memory concepts are aligned with the general Dolce ontology as in figure 4.



Firstly, project memory has to be decomposed into smaller modules in order to show project memory in different perspective with different context to provide a better learning angle. The general semantic network of project memory (Figure 3) is decomposed into 4 sub-networks:

- Decision-making process: this part represents the core activity of design project, which helps designers to learn from negotiation and decision-making experience.
- Project organization makes decision: this part represents interaction between organization and decision, which provides an organizational view of decision-making.
- Project organization realizes project: this part represents arrangement of task and project team organization, which focuses learning on project management.
- Decision-making and project realization: this part represents the mutual influence between decision and project realization, which reveals part of work environment and background.

Secondly, in each project memory module, a sub-network is built with concepts and relations. These project memory concepts are identified based on the research on engineering design and knowledge representation method for design activities (Pahl et al, 2007) (Klein, 1993) (Schreiber, 1994) (Conklin, 1988). These concepts are employed and rearranged to represent the elements in project memory. Foundational ontologies serve as

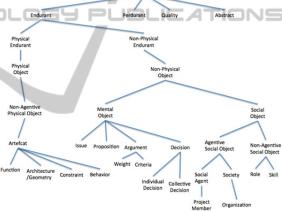


Figure 4: Project memory concepts aligned with dolce ontology.

Lastly, CDK will be used to classify interaction schemas in or between sub-networks. The next section will introduce each sub-network.

3.2 Semantic Networks of Project Memory Modules

Based on these concepts, we are going to build our sub-networks to represent especially interactions between concepts in order to show the cooperative knowledge.

The first part of project memory is design rational; decision-making process is one of the most important parts in project memory. It contains negotiation process, decision and arguments that can reveal decision-making context. Concepts that are identified in a decision-making process are: issue, proposition, argument and decision. Issue is the major question or problem that we need to address, it can be about product design, organization arrangement or project realization etc.; proposition is solution proposed to solve issue by project team member; argument evaluates the proposition by supporting or objecting it, which can push proposal to evolve into another version (Conklin, 1988), (Moran et al, 1996), (Buckinghum, 1997); argument can also aims at issue which can possibly modify the specification of the issue. Propositions are considered to be possible solutions for issue, and arguments are supposed to explain the reason why. Decision is made by selecting some of the propositions for the issue and setting up a goal for next step of project realization. Figure 5 shows the decision-making process sub-network.

decision-making process module. Therefore, we connect decision-making to project realization to show consequences of decision and connect decision-making to project organization to reveal an organizational influence.

In the sub-network above (figure 6), we want to find a concept that serves as a bridge to connect project organization and decision-making process. So the concept "member" is introduced into decision-making sub-network to add an organizational dimension into decision-making process. Member is an important concept of project organization that links to competence, role and task.

This sub-network (figure 7) offers a learning perspective on project realization with an organizational dimension. Il presents us the interaction schema between task and project organization. Task is linked to two important attributes of project member: competence and role.

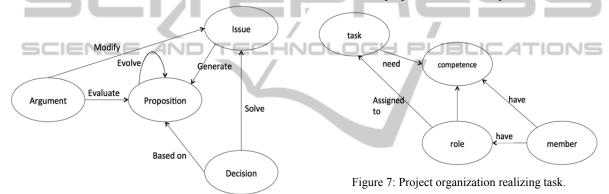


Figure 5: Decision-making process.

One of the most important and useful knowledge that we want to represent is the context of design rationale (Moran et al, 1996). This sub-network shows an interaction schema of concepts in decisionmaking process. Moreover, other project memory modules can also have mutual influences with

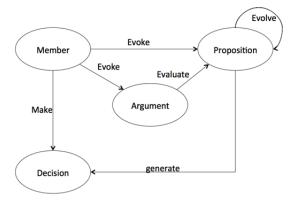


Figure 6: Project organization making decision.

At last, we want to represent the triangle between task, decision and issue in order to show a mutual influence of task arrangement and decision-making process. A decision sets up a goal for a task; another issue can be evoked during a task, which initiate another decision-making process. The triangle ends by achieving the final result of a task. During a product design, the result of a task can be a new version of a product, and the version of product evolves between decision-making meeting and tasks.

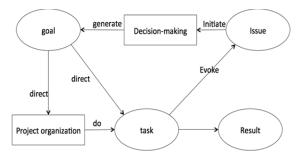


Figure 8: Mutual influence of decision-making and project realization.

3.3 Propositions of Classification Views

The ability to extract general information from example sets is a fundamental characteristic of knowledge acquisition. Machine learning technique is now a hot topic at present, it can figure out how to perform important tasks by generalizing from examples. One of the most mature and widely used algorithms is classification (Domingos, 2012). However, as we mentioned above, due to the characteristics design particular of project information, present machine learning techniques are not suitable for design project memory classification. We studied four major categories of machine learning algorithms: statistical methods, decision tree, rule based methods and artificial neural network (Dietterich, 1997) (Goodman et al, 1992) (King et al, 1995). These methods are not considered for two reasons: 1). Classification process is not transparent to human interpretation. 2). A large recursive training set is needed for classification. The advantage of our classification model in project memory is that it is guided by semantic networks that indicate knowledge rules resided in interaction schemas. Therefore, according to these semantic networks, we classify interaction schemas instead of concepts. The amount of repetitive interaction schemas is significantly fewer compared to a concept; a large set of instances can be conceptualized into one class, while the probability of similar interaction schemas between concepts is much less. Additionally, the learning process will not ignore non-recursive schemas; on the contrary, they will be put aside as explorative attempts with an explanation.

Two tablet applications have been developed to capture project traces. They can register meeting information and generate XML files (Matta et al, 2013). Project information will be structured according to a XML schema as follow:

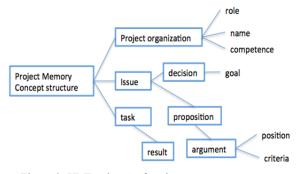


Figure 9: XML schema of project memory structure.

```
<xs:element name="member">
  <xs:complexType>
```



Then project information will be classified according to different views to extract knowledge rules. Here we propose three classification views:

 Problem-solving view: at a specific project phase, we can classify decision-making process for one particular issue. Solutions that are repetitive will be classified as essential solutions, the solutions that are distinctive will be considered as explorative attempt with its precondition as an explanation.

If (decision(d₁) $\land \dots \land$ decision(d_n)) \land issue(i_i) \Rightarrow decision(d') \land issue(i_i), then decision(d') \land issue(i_i) \Rightarrow essential(e_i) \land issue(i_i)

2. Cooperation view: an important subject that we tried to study in our model is cooperation. This classification view allows us to verify whether there are parallel tasks that involve cooperative design or regular meetings concerning whole project team. Projects that are not undertaken concurrently can lead to unsatisfactory results, e.g. solution duplication or excess of project constraint. This rule will reveal the influence of

concurrent design on project result.

If $\exists (issue(i) \land entire_team(m)) \land \\ \exists (task(t_1) \land ... \land task(t_n)), then \\ \exists cooperation(m)$

 Management view: this classification view will focus on project organization influence on different project memory modules. For example, we can classify project realization with an organizational dimension to examine how project organization arrangement can influence project realization.

A weight factor that indicates recurrence rate will be attributed to each classification result to show the importance of this result. The three aspects proposed above are the most interesting and practical classification views that we find so far, however we do not exclude the possibility that more useful classification views exist. In the next section, CKD according to these three views will be applied to two example projects.

4 EXAMPLE AND RESULT

Two software design projects were undertaken by two teams in the year 2012 and 2013. The group members are students majored in computer science or mechanic design. The goal of the project is to design a tablet application, which proposes solutions for product maintenance; it should allow a technician to access and modify PLM and ERP information in order to facilitate information flow in MMreport and MMrecord were supply chain. employed to keep track of meetings from the beginning to the end of the project, they can be downloaded in APPstore for free. XML documents were generated by these two applications. We analysed these XML documents as well as other documents (email, forum discussion and result) according to the XML schema proposed in section 3.3. Next we are going to demonstrate three rules extracted by comparison between these two projects.

A problem-solving rule on the issue "function definition" can be extracted by comparing the decision-making process on this issue of both projects. We classify repetitive solutions as essential solutions for the issue function definition, and distinctive solutions as explorative cases with a precondition. The detailed classification is shown in figure 10.

Cooperation rules on this project can be extracted by classifying project planning, which is represented by the sub-network decision-making process and project realization. If there are tasks concern module integration and regular meetings on project specification of whole project team, then this project is undertaken concurrently. If no meetings are held with the whole group or no integration task is assigned to more than one sub-group, then this project is considered failed at concurrent design. We can see from the project information 2012, four meetings were held inside each sub-group and only one final meeting involved the entire project group, but the issue of the final meeting was "collecting each group's work", which means no integration issue was dealt with. Apparently in the project 2012, design activities were not organized concurrently, which leads to the result "database duplication" and "expensive project cost".

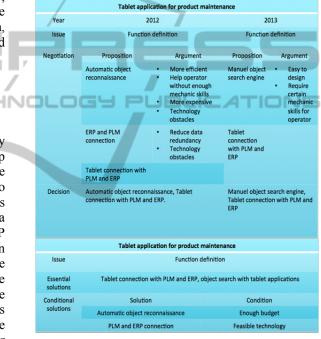


Figure 10: Problem-solving	rule	classification	on	issue
"function definition".				

	Tablet application	r product maintenance			
Year	2012	2013	2013		
Phase	Project realization	Project realization	Project realization		
Project organization	Three sub-groups for each application module (ERP,PLM, Object reconnaissance) PLM (mec design) Object reconnaiss (computer	er for each application PLM (comp- ter module (ERP, PLM, science, mech object search design) unical engine) Object search (computer sci mechanical de nce	uter anical engine ience,		
Project planning	 4 working meetings inside each s to validate project specification A final meeting to simply collect o group's work 	 Sub-group meetings are organized from the second sec			
Result	 Each module has its own databas application has 3 databases in toi Automatic image recognition inci- cost drastically 	l one database	es onl		

Figure 11: Project planning with organizational dimension.

Linear project planning leads to bad communication between different sub-group designers, which result in poor integration design. From the management point of view, we can further this classification by adding an organizational dimension to project planning. These two classification is shown in figure 11.

By comparing these two project organizations, we can see that in the project team 2012, competence was distributed homogenously for each group, members were divided into computer science group and mechanical design group; whereas competence was paired in the project team 2013, computer science and mechanical design both exist in each sub-group. From this classification view, we may draw the conclusion that if designers with different skills are assigned to the same task, project tends to be carried out more concurrently, which leads to a more satisfactory result.

Extraction of these rules are all guided by comparison of structured information according to different project views, rules may change as more project information will be captured. CDK classification will progress in a cumulative manner.

5 CONCLUSION AND PERSPECTIVE

This paper presented our research work on cooperative knowledge, especially on how to discovery cooperative knowledge in order to reuse them. A CKD method was proposed for this purpose in design project field. It is a knowledge classification guided by semantic network schemas. Instead of classifying domain expert knowledge, interaction schemas between concepts were classified; it allows us to put each important concept in its interactive context. A CKD classification is semantically expressive and comprehensible by users. Therefore, it is up to users to choose which classification view to use for knowledge extraction. We tested CKD method on two example projects, which shows that cooperative knowledge can be extracted by interaction schema classification, more importantly, the knowledge rules extracted can be quite useful for learning purpose.

No classification can be argued to be a representation of the true structure of knowledge, the design project knowledge classification showed in this paper is a application field of CKD method, class conceptualization, semantic network structure and knowledge classification views are strictly linked to design project context. In other words, a CKD classification model should be built according to application domain features. In order to enrich this application, we will try to formalize classification rules with programming languages and test our model on more complicated projects.

REFERENCES

- Bekhti, S., Matta, N., 2003. "Project memory: An approach of modelling and reusing the context and the design rationale", Proc. of IJCAI, Vol. 3.
- Buckingham Shum S., 1997. Representing Hard-to-Formalise, Contextualised, Multidisciplinary, Organisational Knowledge, in AAI Spring Symposium on Artificial Intelligence in Knowledge Management, pp. 9–16.
- Castillo-Navetty, O., Matta, N., 2005. "Definition of a practical learning system," *Information Technology Based Higher Education and Training, 2005. ITHET* 2005. 6th International Conference on vol., no., pp. T44/1 T44/6, 7-9.
- pp.T4A/1,T4A/6, 7-9. Cohen, H., Lefebvre, C., eds, 2005. "Handbook of categorization in cognitive science", Vol.4, No.9.1, Elsevier, Amsterdam.
 - Conklin, J., Begeman, M. L., 1988. "gIBIS: a hypertext tool for exploratory policy discussion," ACM Transactions on Information Systems, vol. 6., pp. 303– 331.
 - Dietterich, T.G., 1997. "Machine-learning research", AI magazine, Vol.18, No.4, pp 97.
 - Djaiz, C., Matta, N., 2006. "Project situations aggregation to identify cooperative problem solving strategies." In Knowledge-Based Intelligent Information and Engineering Systems, pp. 687-697. Springer Berlin Heidelberg.
 - Domingos P., 2012. "A few useful things to know about machine learning," Commun. ACM, vol. 55, no. 10, p. 78.
 - Ducellier, G., Matta, N., Charlot, Y., and Tribouillois, F., 2013. "Traceability and structuring of cooperative Knowledge in design using PLM."*International Journal of Knowledge Management Research and Practices* 11, no. 4 pp: 20.
 - Ducellier, G., 2008. Thèse aux plateformes PLM, Univ. Troyes, France, 2008.
 - Easterby-Smith, M. P. V, Lyles, M., 2003. "The Blackwell Handbook of Organizational Learning and Knowledge Management.," Adm. Sci. Q., vol. 48, p. 676.
 - Fensel, D., 2000. "Ontologies: A silver bullet for Knowledge Management and Electronic-Commerce." Berlin: Spring-Verlag.
 - Goodman, R.M., Smyth, P., 1992. "An information theoretic approach to rule induction from databases," Knowledge and Data Engineering, IEEE transactions, Vol.4, No. 4, pp 301-316.
 - Gruber, T.R., 1995. "Toward principles for the design of ontologies used for knowledge sharing?", International

y public

journal of human-computer studies, Vol.43, No.5, pp 907-928.

- Khoshafian, S., Buckiewicz, M., 1995. Introduction to Groupware, Workflow and Workgroup Computing. John Wiley & Sons, Inc., New York, NY, USA.
- King, R.D., Cao, F., Sutherland, A., 1995. "Statlog: comparison of classification algorithms on large realworld problems", Applied Artificial Intelligence an International Journal, Vol.9, No.3, pp289-333.
- Klein, M., 1993. "Capturing design rationale in concurrent engineering teams," Computer , Calif., vol. 26, no. 1, pp. 39–47.
- Mai, J., 2004. "Classification in context: relativity, reality, and representation", Knowledge organization, Vol.31, No.1, pp 39-48.
- Matta, N. Ducellier, G., 2013. "An approach to keep track of project knowledge in design," Proc. IC3K/KMIS, 5th International Conference on Knowledge Management and Information Sharing, Vilamoura Algarve, Portugal.
- Matta, N., Ribière, M., Corby, O., Lewkowicz, M., Zacklad, M., 2001. "Project Memory in Design," in Industrial Knolwedge Management, London Springer, pp. 147-162.
- Mika, P., Oberle, D., Gangemi, A., Sabou, M., 2004. "Foundations for service ontologies: aligning OWL-S to dolce." WWW pp. 563-572.
- Miksa, F., 1998. "The DDC, the universe of knowledge, and the post-modern library", NY: Forest Press, Albany.
- Moran, T.P., Carroll, J.M., eds, 1996. Design rationale: concepts, techniques, and use, Routledge, US.
- Newell, A., 1982. "The knowledge level." Artificial intelligence 18, no. 1 pp: 87-127.
- Pahl, G., Beitz, W., Feldhusen, J., Grote, K.H., 2007. Engineering design: a systematic approach, pp.1-617.
- Schmidt, K., Bannon, L., 1992. Taking CSCW seriously, Computer Supported Cooperative Work (CSCW) 1, pp. 7-40.
- Schreiber, G., Wielinga, B., 1994. Van de Velde W., Anjewierden A., "CML: The CommonKADS Conceptual Modelling Language", Proceedings of EKAW'94, Lecture Notes in AI N.867, L.Steels, G. Schreiber, W.Van de Velde (Eds), Bonn: SpringerVerlag, pp 1-25.
- Sowa, J.F., 2000. Knowledge representation: logical, philosophical, and computational foundations, Brooks/Cole, Pacific Grove.
- Zacklad, M., 2003. Communities of action: a cognitive and social approach to the design of CSCW systems. In Proceedings of the 2003 international ACM SIGGROUP conference on Supporting group work, pp. 190-197.