## **Convolutional Neural Networks for Phoneme Recognition**

Cornelius Glackin<sup>1</sup>, Julie Wall<sup>2</sup>, Gérard Chollet<sup>1</sup>, Nazim Dugan<sup>1</sup> and Nigel Cannings<sup>1</sup>

<sup>1</sup>Intelligent Voice Ltd., London, U.K.

<sup>2</sup>School of Architecture, Computing and Engineering, University of East London, U.K.

Keywords: Phoneme Recognition, Convolutional Neural Network, TIMIT.

Abstract:

This paper presents a novel application of convolutional neural networks to phoneme recognition. The phonetic transcription of the TIMIT speech corpus is used to label spectrogram segments for training the convolutional neural network. A window of a fixed size slides over the spectrogram of the TIMIT utterances and the resulting spectrogram patches are assigned to the appropriate phone class by parsing TIMIT's phone transcription. The convolutional neural network is the standard GoogLeNet implementation trained with stochastic gradient descent with mini batches. After training, phonetic rescoring is performed in the usual way to map the TIMIT phone set to the smaller standard set. Benchmark results are presented for comparison to other state-of-the-art approaches. Finally, conclusions and future directions with regard to extending the approach are discussed.

### 1 INTRODUCTION

Traditionally, Automatic Speech Recognition (ASR) involves multiple successive layers of feature extraction to compress the amount of information processed from the raw audio so that the training of the ASR does not take an unreasonably long time. However, in recent years with increases in computational speed, the adoption of parallel computation with General Purpose Graphic Processing Units (GPGPUs), and advances in neural networks (the so-called Deep Learning trend), many researchers are replacing traditional ASR algorithms with data-driven approaches that simply take the audio data in its frequency form (e.g. spectrogram) and process it with a Deep Neural Network (DNN), or more appropriately, since speech is temporal, a Recurrent Neural Network (RNN) that can be trained quickly with GPUs. The RNN then converts the spectrogram directly to phonetic symbols and in some cases directly to text (Hannun et al., 2014).

Convolutional Neural Networks (CNNs) present an interesting alternative to the use of DNNs and RNNs for ASR. In this paper, we will demonstrate how the CNN, which is known for state of the art performance for image processing tasks, can be adapted for learning the Acoustic Model (AM) component of an ASR system. The AM model is

responsible for extracting acoustic features from speech and classifying them to symbol classes. Specifically, in the CNN Acoustic Model (CNN-AM) presented in this paper we use spectrograms as input and phonemes as output classes for training. We will use the phonetic transcription of the TIMIT corpus as the 'ground truth' for training, validation and testing the CNN-AM.

### 2 CNN-BASED ACOUSTIC MODELLING

A CNN is usually employed for the classification of static images, see for example (Krizhevsky, Sutskever and Hinton, 2012). They are inspired by receptive fields in the mammalian brains which are formed by neurons in the V1 processing centres of our cortex responsible for vision; they are also present in the cochlear nucleus of the auditory processing areas (Shamma, 2001). The receptive field of a sensory neuron transforms the firing of that neuron depending on its spatial input (Paulin, 1998). Usually there is an inhibitory region surrounding a receptive field which suppresses any stimulus which is not altered by the bounds of the receptive field. In this way, receptive fields behave like feature extractors.

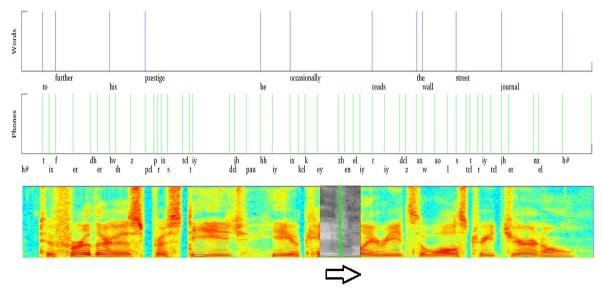


Figure 1: Shows the preparation of the images for GoogLeNet training. A sliding window moves over the 16kHz STFT-based spectrogram. The sliding window is shown in grayscale, the resulting 256\*256 pixel spectrogram patches are placed into phoneme classes according to the TIMIT transcription for training, validation and testing.

Inspired by the work of Hubel and Wiesel (Hubel and Wiesel, 1962), Fukushima developed the Neocognitron network (Fukushima, 1980). Images are dissected by image processing operations for the automated extraction of features. These image processing operations were then formalised by Yann LeCun to be convolutions; it was LeCun that coined the term CNN. The most notable example of which was the LeNet 5 (LeCun et al., 1990) which was used to learn the MNIST handwritten character data set. LeNet 5 was the first network to use convolutions and subsampling or pooling layers.

One of the main strengths of the CNN is that since Ciresan's seminal GPU implementation (Ciresan et al., 2011) in 2011 they are now typically trained in parallel with a GPU, and in fact are now arguably the most common type of DNN currently being trained. One subtlety to note is that the larger the size of the pooling area, the more information is condensed, which leads to slim networks that fit more easily into GPU memory (as they are more linear). However, if the pooling area is too large, too much information is thrown away and predictive performance decreases. The state of the art in CNNs is arguably the GoogLeNet (Szegedy et al., 2015) which was the architecture that won the ImageNet competition in 2011 (ILSVRC, 2011).

The main contribution of GoogLeNet is that it uses inception modules. Convolutions of different sizes are used within the module and this gives the network the ability to cope with different types of features. There are 1x1, 3x3, and 5x5 pixel

convolutions, they are typically an odd number so that the kernel can be centred on top of the image pixel in question. In the inception module there are also 1x1 convolutions which reduce the dimension of the feature vector, ensuring that the number of parameters to be optimised remains manageable. In fact, this reduced number of parameters is probably the principle contribution of the GoogLeNet CNN, it contains 4 million parameters, whereas its fore-runner AlexNet (Krizhevsky, Sutskever and Hinton, 2012) has 60 million parameters to be optimised. The pooling layer reduces the number of parameters, but its primary function is to make the network invariant to feature translation. The concatenation layer constructs a feature vector for processing by the next layer.

## 3 PHONEME RECOGNITION WITH TIMIT

We used spectrograms to train a CNN to perform speech recognition. For this, we decided to use the TIMIT corpus to train the acoustic model (CNN) as it has accurate phoneme transcription (Garofolo et al., 1993). The TIMIT speech corpus was designed in 1993 as a speech data resource for acoustic phonetic studies and has been used extensively for the development and evaluation of ASR studies. TIMIT contains broadband recordings of 630 speakers of eight major dialects of American English, each

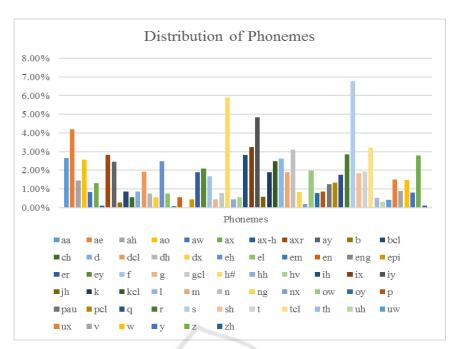


Figure 2: Distribution of phonemes within the TIMIT transcription.

reading ten phonetically rich sentences. The corpus includes time-aligned orthographic, phonetic and word transcriptions as well as a 16-bit 16 kHz speech waveform file for each utterance. TIMIT was designed to further acoustic-phonetic knowledge and ASR systems. It was commissioned by DARPA and worked on by many sites, including Texas Instruments (TI) and Massachusetts Institute of Technology (MIT), hence the corpus' name. TIMIT is the most accurately transcribed speech corpus in existence as it contains not only transcriptions of the text but also contains accurate timing of phones. This is impressive given that the average English speaker utters 14-15 phones a second. Figure 1 shows a spectrogram and illustrates the accuracy of the word and phone transcription for one of TIMIT's core training set utterances.

Spectrogram images were generated from the TIMIT corpus and placed in classes according to TIMIT's phone transcription. Spectrograms were produced for every 160 samples which for 16 kHz encoded audio corresponds to 10 ms which is the standard resolution to find all the acoustic features the audio contains. The contents of the phone ground truth are parsed and each spectrogram is labelled with the phone to which its centre falls. Alternatively, one could have used the centre of the ground truth interval and calculated the Euclidean distance between the centre of the phone interval and the window length but it was decided that this would be making assumptions about where the phone is centred within

the interval. It would also have required an additional computationally expensive step in the labelling of the spectrogram windows.

Figure 1 also illustrates the preparation of the training, validation and testing data. The figure illustrates how the phonetic transcription is used to label the 256x256 greyscale spectrogram patches as the sliding window passes over each of the TIMIT utterances. The labelled greyscale patches are sorted into the directory belonging to each of the 61 phoneme classes for each of the training, validation and testing sets. In the TIMIT corpus we use the standard core training setup. We use wide-band or Short-Term Fourier Transform (STFT) spectrograms, since we want to align acoustic data with phonetic symbols with timing that is as accurate as possible. The FFT component of the spectrogram generation uses NVIDIA's cuFFT library for speed. Figure 2 shows the distribution of the phones generated according to the TIMIT phone transcription in the training set. For readability purposes, please note that the bars correspond to the alphabetically ordered phones in the key below.

As can be seen from the figure, the largest class is 's' and the second largest is 'h#' (silence). The latter occurs at the beginning and end of each TIMIT utterance. The distribution is unbalanced which of course makes phoneme recognition by neural network architectures challenging. The training data is the standard TIMIT core set, and the standard test set sub-directories DR1-4 and DR5-8 were used for

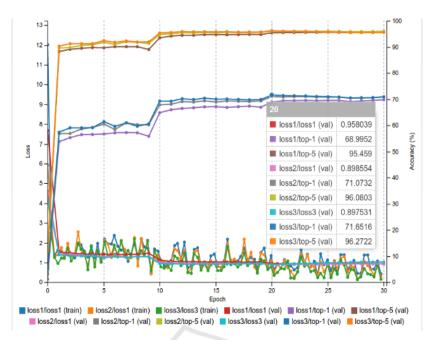


Figure 3: TIMIT stochastic gradient descent training.

validation and testing respectively. This partitioning resulted in 1,417,588 spectrogram patches in the training set, as well as 222,789 and 294,101 spectrograms in the validation and testing sets respectively.

# 3.1 GoogLeNet Training and Inferencing

The GoogLeNet implementation was trained with Stochastic Gradient Descent (SGD). Before the Deep Learning boom, gradient descent was usually performed by using the full set of training samples (full batch) to determine the next update of the parameters. The problem with this approach is that it is not parallelizable, and hence cannot by implemented efficiently on GPU. SGD does away with this approach by computing the gradient of the parameters on a single or few (mini batch) training samples. For large sizes of datasets, such as this one, SGD performs qualitatively as well as batch methods but outperforms them in computational time.

A stepped learning rate was used with a 256 data sample mini batch size, Figure 3 shows the training accuracy. The network outputs the phone class prediction at three different points in the network architecture (loss1, loss2, and loss3). The NVIDIA DIGITS implementation employed also reports the top-1 and top-5 predictions for each of those loss (accuracy) outputs. loss3 (the last network output) reports the highest accuracy which is 71.65% for

classification of the 61 phones. For top-5 the accuracy is reported as 96.27%, which means that the correct phone was listed in the top five output classifications of the network output, this is interesting because as mentioned earlier each spectrogram window contains 4 to 5 phones on average, and preliminary tests confirmed that in the majority of cases the other phones were indeed correctly being identified.

The network is trained using the training data (1.4) million spectrograms) and it uses the validation set (approximately 223 thousand spectrograms) to check training progress. Once this is done there is a separate testing set (approximately 294 thousand images) that can be used to test the system, and the standard test set sub-directories DR1-4 and DR5-8 were used for validation and testing respectively. The validation set is used to check the progress of the training of the network. After each iteration of the training within which training data has been used to learn the network weights, the validation data checks that the accuracy of this latest iteration of the trained system is still improving. The validation data is kept separate from the training data and is only used to monitor the progress of the training, and to stop training if overfitting occurs. The highest value of the validation accuracy is used as the final system.

As can be seen in Figure 3, this is at epoch (iteration) 20, this is the final version of the trained system. We then use the trained system and perform inferencing over the test set, Figure 4 shows an example of the prediction the system makes with a

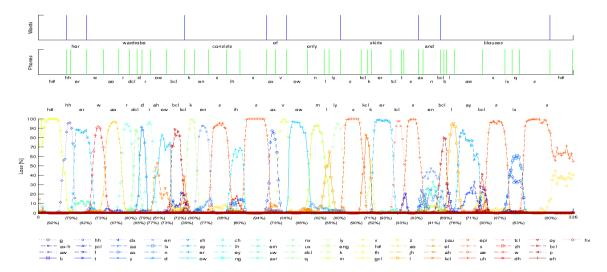


Figure 4: All network outputs for a test utterance.

single sample of this previously unseen test sample. The output of the inferencing process contains many duplicates of phones due to the small increments of the sliding window position.

#### 3.2 Post-processing and Rescoring

Hence, an additional post-processing script was written to remove the duplicates. It is the convention in the literature when reporting results for the TIMIT corpus to re-score the results for a smaller set of phones (Lopes and Perdigao, 2011). The phoneticians that scored TIMIT used 61 phone symbols. Many of the phones in TIMIT are not conventionally used by other speech recognition systems. For example, there are phone symbols called closures e.g. pcl, kcl, tcl, bel, del, and gel which simply refer to the closing of the mouth before release of closure resulting in the p, k, t, b, d, or g phones being uttered respectively. Most acoustic models map these to the silence symbol 'h#'. Post-processing code was written to automatically remap the output of model inferencing with the new phone set. The results for the test set were then generated with the new remapping and the accuracy increased from 71.65% (shown in Figure 3) to 77.44% after rescoring.

Whilst not quite in excess of the 82.3% result reported by Alex Graves (Graves, Mohamed and Hinton, 2013) with bidirectional LSTMs, or the DNN with stochastic depth (Chen, 2016) which achieved a competitive accuracy of 80.9%, it is still comparable. Zhang et al., (Zhang, 2016) is a RNN-CNN hybrid based on MFCC features. This novel approach uses conventional MFCC feature extraction with an RNN layer before a deep CNN structure. The hybrid system

achieved an impressive 82.67% accuracy. It is not surprising to us that the current state of the art is with a form of CNN (Tóth, 2015) with an 83.5% test accuracy. Notably, a team from Microsoft recently presented a fusion system that achieved the state of the art accuracy for the Switchboard corpus. Each of the three ensemble members in the fusion system used some form of CNN architecture, particularly at the feature extraction part of the networks. It is becoming clear that CNNs are demonstrating superiority over RNNs for acoustic modelling.

Each spectrogram window typically contains 4 or 5 phones per 256 ms window since the average speaker utters 15 phones per second. The pooling layers in the CNN-AM provide flexibility in where the feature under question (phones in this case) can be within the 256\*256 image. This is useful for different orientations and scales of images in image classification and is also particularly useful for phoneme recognition where it is likely there will exist small errors in the training transcription.

During inferencing (testing), the CNN-AM makes probabilistic predictions of all the phone classes for each of the 294,101 test spectrograms. This capability is provided by the use of softmax nodes at three successive output stages of the network (Loss 1 to 3). We carried out some simple graphical analysis of the output confidences of all the phones, employing colour coding of the outputs for easier readability of the results. This graphical analysis is presented in Figure 4, and as can be seen from the loss-3 (accuracy), the network makes crisp classifications of usually only a single phone at a time. Given that this is unseen data, and that the comparison with the ground truth is good, we are confident that this

network is an effective way to train an acoustic model.

#### 4 CONCLUSIONS

We have presented a novel application of CNNs to phoneme recognition. We have shown how the TIMIT speech corpus can be used for labelled spectrogram patches for the CNN-AM training. The results whilst not surpassing the current state of the art are encouraging, and the usability and transparency of the output processing have proved that CNNs are a very viable way to do speech recognition. We have also done some initial experiments with NTIMIT which contains noise from various telephone networks and as it is telephone speech it has a narrower frequency range [0, 3.3kHz]. Typically, we have found that NTIMIT results are around 10% less than for TIMIT. However, we have found that we are within 1% of the TIMIT networks performance in our preliminary tests which suggests that the CNN approach is much more noise robust.

In the near future, we plan to develop strategies to acquire large volumes of phonetic transcriptions for training more robust CNN-AM. We are also in the process of training a sequence-to-sequence language model to transform the phonetic output to text.

### REFERENCES

- Chen, D., Zhang, W., Xu, X., & Xing, X., 2016. Deep networks with stochastic depth for acoustic modelling. In Signal and Information Processing Association Annual Summit and Conference (APSIPA), pp. 1-4.
- Ciresan, D.C., Meier, U., Masci, J., Gambardella, L., Schmidhuber, J., 2011. Flexible, high performance convolutional neural networks for image classification. In Int Joint Conf Artificial Intelligence (IJCAI), vol. 22, no. 1, pp. 1237-1242.
- Fukushima, K., 1980. Neocognitron: A self-organizing neural network model for a mechanism of pattern recognition unaffected by shift in position. *In Biol Cybern, vol. 36, no. 4, pp. 193-202.*
- Garofolo, J., Lamel, L., Fisher, W., Fiscus, J., Pallett, D., Dahlgren, N., Zue, V., 1993. TIMIT Acoustic-Phonetic Continuous Speech Corpus LDC93S1. Web Download, Philadelphia: Linguistic Data Consortium.
- Graves, A., Mohamed, A., Hinton, G., 2013. Speech recognition with deep recurrent neural networks. In IEEE Int Conf Acoust Speech Signal Process (ICASSP), pp. 6645-6649.
- Hannun, A., Case, C., Casper, J., Catanzaro, B., Diamos, G., Elsen, E., Prenger, R. et al., 2014. *Deep speech:*

- Scaling up end-to-end speech recognition. In arXiv preprint arXiv:1412.5567.
- Hubel, D.H., Wiesel, T.N., 1962. Receptive fields, binocular interaction and functional architecture in cat's visual cortex. In J Physiol (London), vol. 160, pp. 106-154
- ImageNet Large Scale Visual Recognition Challenge (ILSVRC), 2011, http://image-net.org/challenges/LSVRC/2011/index.
- Krizhevsky, A., Sutskever, I., Hinton, G.E., 2012. Imagenet classification with deep convolutional neural networks. In Adv Neural Inf Process Syst (NIPS), pp. 1097-1105.
- LeCun, Y., Boser, B., Denker, J.S., Henderson, D., Howard, R.E., Hubbard, W., Jackel, L.D., 1990. Handwritten digit recognition with a back-propagation network. In Adv Neural Inf Process Syst (NIPS), pp. 396-404.
- Lopes, C., Perdigao, F., 2011. Phone recognition on the TIMIT database. In Speech Technologies/Book 1, pp. 285-302.
- NVIDIA DIGITS Interactive Deep Learning GPU Training System, https://developer.nvidia.com/digits.
- Paulin, M.G., 1998. A method for analysing neural computation using receptive fields in state space. *In Neural Networks*, vol. 11, no. 7, pp. 1219-1228.
- Szegedy, C., Liu, W., Jia, Y., Sermanet, P., Reed, S., Anguelov, D., Erhan, D., Vanhoucke, V., Rabinovich, A., 2015. Going deeper with convolutions. In IEEE Conf Computer Vision Pattern Recognition (CVPR), pp. 1-9.
- Shamma, S., 2001. On the role of space and time in auditory processing. *In Trends in Cognitive Sciences*, vol. 5, no. 8, pp. 340–348.
- Tóth, L., 2015. Phone recognition with hierarchical convolutional deep maxout networks. *In EURASIP Journal on Audio, Speech, and Music Processing, vol. 1*, pp.1-13.
- Xiong, W., Droppo, J., Huang, X., Seide, F., Seltzer, M., Stolcke, A., Yu, D. and Zweig, G., 2017. The Microsoft 2016 conversational speech recognition system. *In IEEE Int. Conf. on Acoustics, Speech and Signal Processing (ICASSP)*, pp. 5255-5259.
- Zhang, Z., Sun, Z., Liu, J., Chen, J., Huo, Z., Zhang, X., 2016. Deep Recurrent Convolutional Neural Network: Improving Performance For Speech Recognition, arXiv 1611.07174.